### JD13 – Eta Carinae in the Context of the Most Massive Stars

### Theodore R. Gull<sup>1</sup> and Augusto Damineli<sup>2</sup>

<sup>1</sup>Laboratory for Extraterrestial Planets and Stellar Astrophysics, Code 667, NASA/GSFC, Greenbelt, MD, 20771, USA, email: Theodore.R.Gull@nasa.gov
<sup>2</sup>IAGSP, Universidade de Sao Paulo, Rua do Matao 1226, Sao Paulo, 05508-900, Brazil, email: damineli@astro.iag.usp.br

Eta Car, with its historical outbursts, visible ejecta and massive, variable winds, continues to challenge both observers and modelers. In just the past five years over 100 papers have been published on this fascinating object. We now know it to be a massive binary system with a 5.54-year period. In January 2009,  $\eta$  Car underwent one of its periodic low-states, associated with periastron passage of the two massive stars. This event was monitored by an intensive multi-wavelength campaign ranging from  $\gamma$ -rays to radio. A large amount of data was collected to test a number of evolving models including 3-D models of the massive interacting winds. August 2009 was an excellent time for observers and theorists to come together and review the accumulated studies, as have occurred in four meetings since 1998 devoted to Eta Car. Indeed,  $\eta$  Car behaved both predictably and unpredictably during this most recent periastron, spurring timely discussions.

Coincidently, WR140 also passed through periastron in early 2009. It, too, is a intensively studied massive interacting binary. Comparison of its properties, as well as the properties of other massive stars, with those of Eta Car is very instructive. These well-known examples of evolved massive binary systems provide many clues as to the fate of the most massive stars.

What are the effects of the interacting winds, of individual stellar rotation, and of the circumstellar material on what we see as hypernovae/supernovae? We hope to learn.

Topics discussed in this 1.5 day Joint Discussion were:

 $\eta$  Car: the 2009.0 event: Monitoring campaigns in X-rays, optical, radio, interferometry WR140 and HD5980: similarities and differences to  $\eta$  Car

LBVs and Eta Carinae: What is the relationship?

Massive binary systems, wind interactions and 3-D modeling

Shapes of the Homunculus & Little Homunculus: what do we learn about mass ejection? Massive stars: the connection to supernovae, hypernovae and gamma ray bursters Where do we go from here? (future directions)

The Science Organizing Committee:

Co-chairs: Augusto Damineli (Brazil) & Theodore R. Gull (USA). Members: D. John Hillier (USA), Gloria Koenigsberger (Mexico), Georges Meynet (Switzerland), Nidia I. Morrell (Chile), Atsuo T. Okazaki (Japan), Stanley P. Owocki (USA), Andy M.T. Pollock (Spain), Nathan Smith (USA), Christiaan L. Sterken (Belgium), Nicole St Louis (Canada), Karel A. van der Hucht (Netherlands), Roberto Viotti (Italy) and Gerd Weigelt (Germany)

Website for talks and posters:

http://astrophysics.gsfc.nasa.gov/research/etacar/IAUJD.html



Figure 1. Professors Sveneric Johansson and Vladelin Letokhov discussing the stimulated emission properties of the ionized ejecta surrounding  $\eta$  Car. Both researchers passed away this past year. Their interest in atomic spectroscopy and enthusiasm was infectious to all.

#### 1. Oral Presentations

#### 1.1. Dedication to Prof. Sveneric Johansson Henrik Hartman

Professor Sveneric Johansson is remembered for his important contributions to the knowledge on atomic data, focusing on the iron group elements in general and singly ionized iron, Fe II, in particular. His work includes term analysis of several important ions, and measurements of atomic parameters for astrophysically important elements. His thorough knowledge of atomic structure also allowed major contributions to the analysis of complex astronomical spectra and atomic photo processes. Sveneric is greatly missed as an ingenious scientist, positive colleague and a great friend.

Sveneric received his PhD from Lund University in 1978 under the supervision of Professor Bengt Edlén, on the subject of term analysis of Fe II (the spectrum of Fe<sup>+</sup>). This work continued to be his main research topic for more than 35 years. Sveneric led classical atomic spectroscopy into a new era of measurements with crucial astronomical applications. He spent a sabbatical year at NASA's Goddard Space Flight Center with Dave Leckrone during 1987-1988, starting up a collaboration for the upcoming Hubble Space Telescope (HST) mission and the  $\chi$  Lupi pathfinder project. The high resolution spectrographs onboard HST challenged existing laboratory atomic data bases. Sveneric foresaw the need of high-accuracy ultraviolet data and directed, together with Ulf Litzén, the Lund University spectroscopy laboratory to measure wavelengths, isotopic shifts and line structures needed to interpret astronomical observations. Spectroscopic investigations included iron, yttrium, mercury, boron, gold, ruthenium, nickel, thallium, platinum, and zirconium.

The high cosmic abundance of iron makes Fe II lines abundant in a variety of astronomical objects. For quantitative analyses the intrinsic strength of the spectral lines need to be known. In 2001 Sveneric founded the Atomic Astrophysics group at Lund University and organized the FERRUM project, an international collaboration on oscillator strengths for iron group elements. The aim of this project is to present a fully evaluated and consistent set of values, experimental and theoretical, that can be used for astronomical analyses.

Throughout his career Sveneric also analyzed complex astronomical emission line spectra, and was especially interested in atomic photo processes. Together with Professor Vladilen Letokhov he identified and developed the idea of stimulated emission (LASER) in gas condensations close to the massive star Eta Carinae. From the strange behavior observed and ionization structure of the high ionization lines, they derived the concept of resonance-enhanced two-photon ionization (RETPI) of Ne and Ar atoms as an explanation for the production of these ions.

In addition, it is with great sadness, that we learnt of Dr. Vladelen Letokhov's passing during 2009. He is greatly missed by colleagues and friends all over the world. During his productive career he published nearly 900 articles and 16 monographs. Sveneric's and Vladilen's work on photo processes culminated in their book 'Astrophysical Lasers' (Oxford Press, 2009) published earlier this year.

### 1.2. The historical background on η Car D. John Hillier

Eta Carinae, a spectacular object, is one of the most luminous stars in the galaxy, and exhibits a wide range of interesting phenomena with implications for many areas of astrophysics. In this presentation we provide a brief summary of key discoveries and an introduction to some jargon associated with  $\eta$  Car.

Eta Carinae, a spectacular object, is one of the most luminous stars in the galaxy, and exhibits a wide range of interesting phenomena with implications for many areas of astrophysics. In this presentation we provide a brief summary of key discoveries and an introduction to some jargon associated with  $\eta$  Carinae.

In the 1840's  $\eta$  Carinae underwent a giant outburst and ejected a nebula which we call the Homunculus. The event was so impressive that  $\eta$  Carinae was classified as a peculiar SN. With the onset of dust formation, it suffered a dramatic drop in brightness by  $\sim$ 6 magnitudes (e.g., van Genderen *et al.* 1984, Space Sci. Rev., 39, 317). In the early 1890's  $\eta$  Carinae underwent a smaller outburst ejecting the Little Homunculus nebula (discovered with the HST; Ishibashi *et al.* 2003, AJ, 125, 3222).

The Homunculus is a bipolar nebula whose axis is tilted at about 41° to our line of sight. H<sub>2</sub> emission and dust is confined to a thin outer layer, while [Fe II] & [Ni II] emission lines originate inside this shell (Smith *et al.* 2006, ApJ, 644, 1151). From infrared observations the mass of the Homunculus is inferred to exceed  $10M_{\odot}$  (Smith *et al.* 2003, AJ, 125, 1458), and is possibly as large as  $20M_{\odot}$  (Smith *et al.* 2007, ApJ, 655, 911). In contrast, the mass of the Little Homunculus is  $\sim 0.1 M_{\odot}$  (Smith 2005, MNRAS, 357, 1330).

S-condensation ejecta (a condensation to the south of the Homunculus) are N enhanced and CO depleted, consistent with the influence of CNO processing (Davidson et al. 1982, ApJ, 254, L47). A similar abundance pattern is seen in the star (Hillier et al. 2001, ApJ, 553, 837). As  $\eta$  Carinae is located in a region of massive star formation (Walborn et al. 1977, ApJ, 211, 181), it is inferred that it is a young, but evolved, massive star.

Speckle observations showed that  $\eta$  Carinae is composed of 4 'star-like' objects (Weigelt et al. 1986, A&A, 163, L5). Subsequent HST observations revealed that the brightest of these is truly star-like, while the remaining 3 are small nebula (the Weigelt blobs) which emit the narrow permitted and forbidden lines that are prominent in ground-based spectra (Davidson et al. 1995, AJ, 109, 1784); they are prominent because the primary star suffers additional extinction ( $\sim 5$  magnitudes in 1997; Hillier et al. 2001, ApJ, 553, 837).

The discovery of a 5.5 year variability cycle (Damineli 1996, ApJ, 460, L49) led to the realization that  $\eta$  Carinae is a binary system (Damineli *et al.* 1997, New Astr., 2,

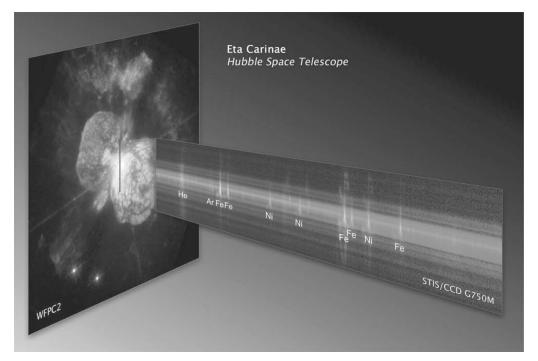


Figure 2. An example of what is so intriguing about  $\eta$  Car: the extended wind and ejecta. A 0.1"-wide slit of the Hubble Space Telescope Imaging Spectrograph samples the extended structure surrounding  $\eta$  Car as imaged by Hubble Space Telescope. Continuum and broad line emission at the center of the spectrum originate from the extended interacting winds. Narrow forbidden emission lines shifted with velocities up to 500 km s<sup>-1</sup> come from the interior of the Homunculus, thrown out in the 1840s. An estimated 10 to 20  $M_{\odot}$  was ejected during the Great Eruption as well as up to 0.5  $M_{\odot}$  in the lesser eruption of the 1890s. How did the ejecting star survive and what clues does this provide us on the late stages of massive stellar evolution? (Image courtesy of NASA and STScI)

107). A wide range of phenomena, including infrared (Whitelock *et al.* 2004, MNRAS, 352, 447), X-ray (Ishibashi *et al.* 1999, ApJ, 524, 983; Corcoran 2005, AJ, 129, 2018), radio (Duncan *et al.* 1999, ASP Conf. Ser. 179, 54), and line variability (Damineli *et al.* 2008, MNRAS, 386, 2330) indicate that we are dealing with a binary system with a large orbital eccentricity ( $\epsilon \sim 0.9$ ).

The spectrum of the primary is similar to the P Cygni star HDE 316285. Modeling places a lower limit of  $60R_{\odot}$  on the radius of the central star, although with a re-interpretation of the He I emission lines a larger radius ( $\sim 240R_{\odot}$ ) is now preferred. Because of the very dense wind we observe the wind — not the "normal" photosphere of the star ( $\dot{M} \sim 10^{-3}~M_{\odot}/\rm{yr}$ ; Hillier et al. 2001, ApJ, 553, 837).

UV spectra reveal multiple systems of narrow absorption lines arising from neutral and singly ionized metals, and from  $H_2$  (Gull *et al.* 2005, ApJ, 620, 442). The two dominant systems are associated with the Little Homunculus and the Homunculus, with other systems thought to be related to structures arising from the periodic interaction between the winds of the primary and secondary stars.

HST observations show that the central star has brightened – by over a factor of 3 since the first HST observations (Martin *et al.* 2004, AJ, 127, 2352). This is presumably due to a reduction in extinction, since spectra of the star, and the Weigelt blobs, have not shown dramatic changes. Variability observations show that spectral changes occur

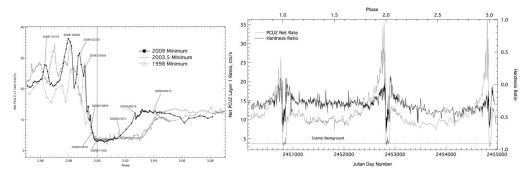
throughout the 5.5 year cycle. This provides additional evidence for binarity; the variability most likely arises from illumination effects of the Weigelt blobs as the secondary star (believed to be responsible for ionizing the Weigelt blobs) moves in its orbit.

HST observations show that the broad He I emission lines most likely originate in the neighborhood of the wind-wind interface, and are not excited by the primary star. They exhibit complex radial velocity and profile variations which are broadly consistent with those expected in a binary system (Nielsen *et al.* 2007, ApJ, 660, 669).

#### 1.3. The 2009 monitoring campaign

#### 1.3.1. The X-ray light curve

Michael F. Corcoran & Kenji Hamaguchi



**Figure 3.** Left: Overplot of Eta Car's 3 X-ray minima observed by RXTE (in the 2–10 keV band). The 2009 minimum showed an abrupt recovery compared to the two earlier minima. Right: RXTE hardness ratio compared to the PCU2 net rate. All three minima show a marked increase in hardness towards the end of the X-ray minima through flux recovery.

X-ray photometry in the 2–10 keV band of the the supermassive binary star Eta Car has been measured with the Rossi X-ray Timing Explorer from 1996–2009 (see Fig. 1). The ingress to X-ray minimum is consistent with a period of 2024 days. The 2009 X-ray minimum began on January 16 2009 and showed an unexpectedly abrupt recovery starting after 12 Feb 2009. This is about one month earlier than the flux recovery in the two earlier minima (in 2003.5 and 1998). This recovery roughly corresponds in phase to the "shallow minimum" of Hamaguchi et al (2007 ApJ 663, 522), and suggests that for the most recent cycle the "shallow minimum" was very shallow indeed, or did not occur at all. Figure 1 also shows the hardness ratio measured by RXTE compared to the RXTE fluxes. The X-ray colors become harder about half-way through all three minima and continue until flux recovery. The behavior of the fluxes and X-ray colors for the most recent X-ray minimum (which corresponds to the time of periastron passage of an unseen companion star) suggests a significant change in the inner wind of Eta Car and might suggest that the star is entering a new unstable phase of variable mass loss.

#### 1.3.2. Optical photometry of the 2009.0 event of η Car Eduardo Fernández-Lajús, Cecilia Fariña, Juan P. Calderón, Martän A. Schwartz, Nicolás E. Salerno, Carolina von Essen, Andrea F. Torres, Federico N. Giudici, Federico A. Bareilles, M. Cecilia Scalia & Cintia S. Peri

During the last "event" that occurred in 2009.0,  $\eta$  Car was the target of several observing programs. Through our optical photometric monitoring campaign, we recorded in detail

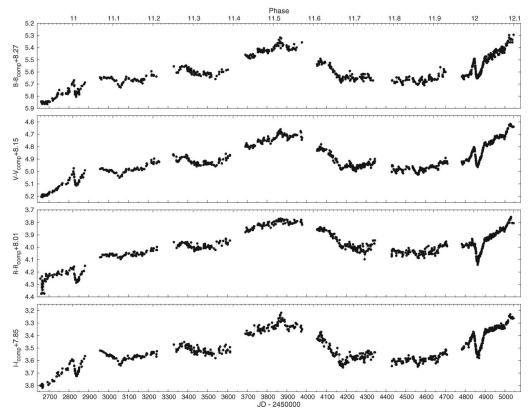


Figure 4. Optical BVRI light curves from monitoring  $\eta$  Car by the La Plata Observatory. While the fluxes are trending brighter, most noticeable are the broad bump associable with apastron and the two narrow drops associated with the 2003.5 and 2009.0 periastron events.

the behavior of the associated "eclipse-like" event, which happened fairly on schedule. In this work we present the resulting UBVRI and  $H\alpha$  light curves, and a new determination of the present period length.

Our ground-based photometry was performed from the beginning of the 2009 observing season of  $\eta$  Car, using two telescopes at La Plata Observatory and Complejo Astronómico El Leoncito, both located in Argentina. The UBVRI and H $\alpha$  light curves obtained display once more an "eclipse-like" appearance. This feature is preceded by an ascending branch which peaks a maximum one month later. A sudden drop of 0.15 - 0.26 mag (depending on the band) reaches a minimum nearly simultaneously in the six bands. Then, the recovery phase starts and the brightness increases steeply up to the end of the season. The color indices show some particularities during the event, specially a blueing peak in V-R. Although the general trend of this event is quite similar to that of the 2003.5, there are some differences, specially the deeper dips of the minima and the high increasing rate after the "eclipse-like" feature. Our long term photometry shows some evidence of systematic brightenings of the central region (r < 3") relative to the complete "Homunculus" (r < 12") occurring just after each of these last two events.

Our results provided more observational evidence on the periodic origin of the events occurring at  $\eta$  Car, in accordance with the proposed binary nature of this object.

1.3.3. VLTI/AMBER interferometry and VLT/CRIRES spectroscopy of  $\eta$  Car across the 2009.0 spectroscopic event

Gerd Weigelt, José H. Groh, Thomas Driebe, Karl-Heinz Hofmann, Stefan Kraus, Dieter Schertl, P. Bristol, Augusto Damineli, Theodore Gull, Henrik Hartman, Florian Kerber, Florentin Millour, Koji Murakawa & Krister E. Nielsen

 $\eta$  Car's 2009.0 spectroscopic event provided a unique opportunity to study the changes of  $\eta$  Car's primary wind and wind-wind interaction region. The goals of VLTI/AMBER observations in 2008 and 2009 were to study the wavelength-dependent shape of  $\eta$  Car's aspherical stellar wind and wind-wind interaction region across the 2009.0 spectroscopic event. We carried out a large number of VLTI/AMBER observations with spectral resolution of 12000 in April 2008, January 2009, March 2009, and April 2009. We measured that the size of the wind did not significantly change at the wavelength of the Br $\gamma$  2.16  $\mu m$  line during our event observations from Jan 1 to 8. However, during the event, the size of the He I 2.06  $\mu m$  emitting region collapsed from 17 mas (continuum-subtracted 50% encircled energy diameter before the event) to only 6 mas during the event. Therefore, we found strong evidence for the collapse of the wind-wind interaction zone during periastron passage.

In addition, we obtained near-IR long-slit spectroscopy of  $\eta$  Car with very high spatial (0.2") and spectral ( $R=100\,000$ ) resolution using VLT/CRIRES. These unique data provided definitive evidence that high-velocity material, up to  $\sim -1900~\rm km\,s^{-1}$ , was present in the wind region of Eta Car during the 2009.0 periastron passage. A broad, high-velocity absorption is seen in He I  $\lambda 10833$  only in the spectrum of 2008 Dec 26 – 2009 January 07, which strongly suggests a connection with the periastron passage, since a brief appearance of high-velocity material was also detected during previous periastron passages. We suggest that the high-velocity absorption is either formed directly in the wind of the companion star or, most likely, is due to shocked, high-velocity material from the wind-wind collision zone.

1.3.4. HeII λ4686 in η Car: The Data and Modeling: Augusto Damineli, Mairan Teodoro, João E. Steiner, Nidia I. Morrell, Rodolfo H. Barbá, G. Sollivela, Roberto C. Gamen, R. Eduardo Fernández-Lajús, Federico Gonzalez, C. A. O. Torres, José Groh, Luciano Fraga, C.B. Pereira, Marcelo Borges Fernandes, M. I. Zevallos & Peter McGregor

The intrinsic emission of He II is quite repeatable from cycle to cycle. The He II  $\lambda 4686$ line flux rises by a factor of  $\approx 10$  in the 2 months preceding phase zero. There are two local maxima in the month preceding the minimum and a secondary maximum  $\approx 50$  days after phase zero. The rising before phase zero resembles that seen in X-rays, but with remarkable differences. The He II line flux increases by a factor of  $\approx 10$  as compared to only a few times in X-ray emission. Both light curves collapse before phase zero, but the collapse of He II is shifted by 16.5 days relative to the X-ray collapse. The minimum in HeII is reached a week after phase zero. Since the X-ray variability is measured in the range 2–10 keV, and comes mainly from the vertex of the wind-wind shock cone, it is probably not common to the He II emitting region, which comes from gas at lower temperature. The He II line indicates a high luminosity source in the system, but it is not clear where it comes from. One possible source is the collision of the secondary star wind, since the SED derived from Parkin et al. 2009 (MNRAS 394, 1758) models indicates the presence of 10 times more He<sup>+</sup> ionizing photons than those passing through this atomic transition. Recombination of the shocked secondary wind is not the only source for the He<sup>+</sup> ionizing photons. As the shock cone migrates deep in the wind of the primary star,

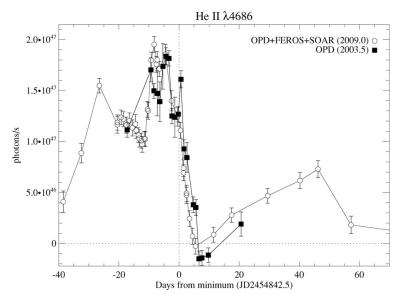


Figure 5. Line flux (photons per second) in the He II  $\lambda 4686$  spectral line along cycles #11 (2003.5) and #12 (2009.0).

a huge amount of hard photons are free to escape and ionize the inner walls of the wind-wind collision zone.

#### 1.4. 3-D Modeling and Application

1.4.1. 3-D models of the colliding winds in  $\eta$  Car Julian M. Pittard, E. Ross Parkin, Michael F. Corcoran, Kenji Hamaguchi & Ian R. Stevens

A 5.5 yr periodicity is now firmly established for  $\eta$  Car, with variations seen at radio, sub-mm, infrared, optical, and X-ray energies (Duncan:2003, Abraham:2005, Corcoran:2005, Damineli:2008). The overwhelming consensus is that this emission is regulated by the presence of an (unseen) companion, with the emission either originating in the wind-wind collision region between the stars (e.g., as for the X-rays, see (Pittard:2002), or being influenced by its presence and the low-density cavity which the wind of the companion star bores into the dense wind of the LBV primary (e.g., as for the radio emission).

The X-ray emission from  $\eta$  Car is believed to originate in the hot plasma created by the high-speed wind of the companion star shocking against the denser LBV wind (e.g., Pittard:1998, Pittard:2002). We present a recent analysis of the RXTE X-ray lightcurve, using a 3-D model with spatially and energy dependent X-ray emission (Parkin:2009). The model fails to obtain a good match to the data through the minimum and overpredicts the hardness of XMM-Newton spectra (Hamaguchi:2007). We find that the preshock speed of the companion wind must substantially decrease around periastron passage, and that this reduction lasts for longer than expected post-periastron. This implies that the companion wind no longer shocks at high speed against the LBV wind at this time. We speculate that this is either because the wind-wind collision region deforms into a multitude of oblique, radiative shocks, or the LBV wind completely overwhelms it and accretes onto the companion star (Soker:2005). We conclude by presenting 3-D hydrodynamical models of the colliding winds, noting several interesting features as the stars swing through periastron passage.

### 1.4.2. 3-D Numerical Simulations of Colliding Winds in $\eta$ Car & WR140 Atsuo T. Okazaki

We report on the results from 3-D SPH (Smoothed Particle Hydrodynamics) simulations of colliding winds in the supermassive binary  $\eta$  Car and the proto-typical Wolf-Rayet binary WR 140. For simplicity, both winds are assumed to be either isothermal or adiabatic, and a simplied radiation force on the wind particles is adopted. Our simulations show that in  $\eta$  Car the lower density, faster wind from the secondary carves out a spiral cavity in the higher density, slower wind from the primary, whereas in WR 140 it is the lower density, primary (an O4-5V star) wind that carves out a spiral cavity in the denser wind from the secondary (a WC9 star). Because of their very high orbital eccentricities, both systems show a similar, asymmetric shape of interaction surface: the cavity is very thin on the periastron side, whereas it occupies a large volume on the apastron side. A closer look, however, reveals differences caused by the differences in the wind momentum ratio and the speed of the slower wind: the interaction cone is wider and the spiral structure is more tightly wound in  $\eta$  Car than in WR 140. These differences are likely to affect the observational appearances of these interesting binaries.

## 1.4.3. Precession and Nutation in $\eta$ Car Zulema Abraham & Diego Falceta-Gonçalves

Although the overall shape of the X-ray light curve of  $\eta$  Car can be explained by the high eccentricity of the binary orbit, other features, like the asymmetry near periastron passage and the short quasi-periodic oscillations seen at those epochs, have not yet been accounted for. We explain these features assuming that the rotation axis of  $\eta$  Car is not perpendicular to the orbital plane of the binary system. As a consequence, the companion star will face  $\eta$  Car on the orbital plane at different latitudes for different orbital phases and, since both the mass loss rate and the wind velocity are latitude dependent, they would produce the observed asymmetries in the X-ray flux. We were able to reproduce the main features of the X-ray light curve assuming that the rotation axis of  $\eta$  Car forms an angle of 29 degrees with the axis of the binary orbit. We also explained the short quasi-periodic oscillations by assuming nutation of the rotation axis, with amplitude of about 5 degrees and period of about 22 days. The nutation parameters, as well as the precession of the apsis, with a period of about 274 years, are consistent with what is expected from the torques induced by the companion star.

#### 1.4.4. Accretion onto the Companion of $\eta$ Car Amit Kashi & Noam Soker

The Accretion Model was introduced to explain observations along the entire orbit, mainly those close around the spectroscopic event. We use the standard parameters of the system and show that near periastron the secondary is very likely to accrete mass from the slow dense wind blown by the primary. The condition for accretion (that the accretion radius is large) lasts for several weeks. The exact duration of the accretion phase is sensitive to the winds' properties that can vary from cycle to cycle.

We find that: (1) The secondary accretes  $\sim 2 \times 10^{-6} \rm M_{\odot} \rm yr^{-1}$  close to periastron. (2) This mass possesses enough angular momentum to form a geometrically thick accretion belt, around the secondary. (3) The viscous time is too long for the establishment of equilibrium, and the belt must dissipate as its mass is blown in the re-established secondary wind. This processe requires about half a year, which we identify with the recovery phase of  $\eta$  Car from the spectroscopic event.

We attribute the early exit in the 2009 event to the primary wind that we assume was somewhat faster and of lower mass loss rate than during the two previous X-ray

minima. This results in a much lower mass accretion rate during the X-ray minimum, and consequently faster recovery of the secondary wind and the conical shell.

Mass transfer is an important process in the evolution of close massive star binaries. The high luminosity and ejected mass of many eruptive events can be explained by mass transfer, e.g., the Great Eruption of  $\eta$  Car.

## 1.4.5. The outer interacting winds of $\eta$ Car revealed by HST/STIS Theodore R. Gull (presented by Michael F. Corcoran)

High spatial resolution (0.1'') with moderate spectral resolution has been applied to mapping the extended wind structure of  $\eta$  Car. Emission lines of [Ne III], [Ar III]. [Fe III], [S III] and [N II] show an extended outer structure associable with the extended wind interaction regions. [Fe II] reveals the structure of the primary wind. We followed the spectro-images of these lines from the 1998.0 through the 2003.5 minima, finding changes in structure and velocity as the two massive winds, originating from a highly eccentric massive binary, interact.

Comparison of the forbidden line emission spatial structures to 3-D models (see Gull et al., 2009, MNRAS 396, 1308) shows 1) that the He I and H I, consistent with the observations of Weigelt et al (2007, A&A 474, 87), originate deep within the 0.1" limit of HST angular resolution, 2) that the broad [Ne III], [Fe III], [Ar III], [S III] and [N II] profiles are blue-shifted relative to the broad H I, Fe II and [Fe II] profiles. Moreover, the spatial distributions of the high excitation, forbidden emissions are oriented in a NE to SW distribution in the form of arcuate velocity loops that evolve in strength and spatial location across the broad high state of the binary system.

Based upon the 3-D SPH models of Okazaki (see above), the forbidden high excitation emissions originate from compressed structures in the outer regions of the interacting winds that flowed out in the previous cycle. FUV radiation is channeled by the spiral cavity carved out by the lesser wind of  $\eta$  Car B, the less massive, but hotter companion, with a spectral distribution of a mid O-star. As  $\eta$  Car B, in the highly eccentric orbit, spends the majority of the orbit near apastron, the blue-shifted, spatial distributions of the high excitation, forbidden emission, and the excitation of the blue-shifted Weigelt condensations, demonstrate that apastron is on the near side of  $\eta$  Car A with periastron passing on the far side. Moreover, because of the high eccentricity of the binary system, the outer, hot, low density cavity is spirally-shifted in the orbital plane by about 45 to  $60^{\circ}$  relative to the orbital major axis, known from the X-ray curve to be tilted at  $45^{\circ}$  from the sky. Combining this information leads to placement of the orbital plane close to, if not in, the plane defined by the skirt of the Homunculus, whose planar axis is aligned to the axis of symmetry of the bipolar Homunculus and Little Homunculus.

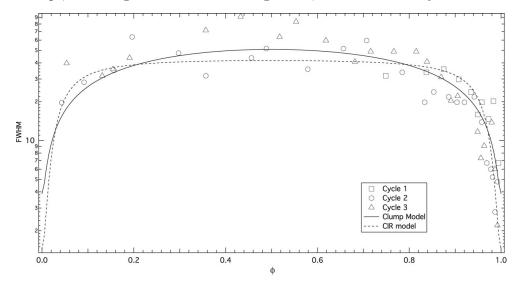
Continued mapping of the spatial distribution provides the potential to map portions of the interacting winds as they distort throughout the 5.5 year period.

#### 1.5. Mass loss in single and binary massive stars:

## 1.5.1. What causes the X-ray flares in Eta Carinae? Anthony F. J. Moffat & Michael F. Corcoran

We examine the rapid variations in X-ray brightness ("flares"), plausibly assumed to arise in the hard X-ray emitting wind-wind collision zone (WWCZ) between the two stars in eta Car, as seen during the past three orbital cycles by RXTE. The observed flares tend to be shorter in duration and more frequent as periastron is approached (see the figure), although the largest flares tend to be roughly constant in strength at all phases. Among the plausible scenarios (1. the largest of multi-scale stochastic wind clumps from the LBV component entering and compressing the hard X-ray emitting

WWCZ, 2. large-scale corotating interacting regions (CIR) in the LBV wind sweeping across the WWCZ, or 3. instabilities intrinsic to the WWCZ), the first one appears to be most consistent with the observations. This requires homologously expanding clumps as they propagate outward in the LBV wind and a turbulence-like power-law distribution of clumps, decreasing in number towards larger sizes, as seen in Wolf-Rayet winds.



**Figure 6.** Full width half maximum (in days) for the identified flares vs. orbital phase. Green symbols are from cycle 1, blue symbols cycle 2, and red symbols cycle 3. The smooth curves are the best-fit models: clump model, long-dashed line; CIR model, short dashed line.

#### 1.5.2. Revealing the mechanism of the Deep X-ray Minimum of η Car Kenji Hamaguchi, Michael F. Corcoran & the η Car 2009 campaign observational Team

The multi-wavelength observing campaign of the colliding wind binary system,  $\eta$  Car, targeted at its periastron passage in 2003 presented a detailed view of the flux and spectral variations of the X-ray minimum phase. The X-ray spectra showed a strange Fe K line profile, without significantly varying the hard band slope above 7 keV. The result, combined with 3-D modeling studies, suggests that the X-ray minimum originates from either an eclipse of most of the emission by a porous absorber or a large change of the plasma emissivity.

The key to solve this problem would be in the deep X-ray minimum phase when X-ray emission from the central point source plunges. We therefore launched another focussed observing campaign of  $\eta$  Car with the Chandra, XMM-Newton and Suzaku observatories during the periastron passage in early 2009. Five Chandra spectra taken during the deep minimum revealed an underlying non-variable X-ray component from the central point source. With similar X-ray characteristics, it would be the Central Constant Emission (CCE) component discovered in 2003. Instead, the 2009 data showed it has a very hot plasma of  $kT \sim 4-6$  keV. The other, variable component, probably originating in the wind-wind collision (WWC), decreased from the hard energy band above  $\sim 4$  keV around the onset of the deep minimum and recovered only in the hard band at the end. These phenomena are consistent with a picture that the hottest plasma at the WWC convex was hidden behind an optically thick absorber first and cooler plasmas in the WWC tail followed: i.e., the deep minimum would be driven by an X-ray eclipse. On the other hand, Suzaku did not find any extremely embedded X-ray source ( $N_{\rm H} \lesssim 10^{25}~cm^{-2}$ ) in

spectra above 10 keV during the X-ray minimum; XMM-Newton spectra showed strong deformation in the iron K line as in the last cycle; the X-ray minimum recovered earlier in 2009 without significant  $N_{\rm H}$  change from the 2003 cycle. These results suggest that the WWC plasma activity significantly changed during the X-ray minimum.

#### 1.6. LBVs, Massive Binaries and SNs: Is there a Connection?

#### 1.6.1. Connections between LBVs and Supernovae Nathan Smith

I will discuss the properties of LBV eruptions inferred from their circumstellar nebulae and from their light curves in historical examples and extragalactic Eta Carinae analogs. Recent observations of supernovae, especially those of the Type IIn class, suggest that these supernovae undergo precursor outbursts with masses, velocities, kinetic energies, and composition similar to the 1843 giant eruption of Eta Carinae and non-terminal giant eruptions of other LBVs. This possible connection offers valuable clues to the final pre-SN evolution of massive stars that contradict current paradigms, and it emphasizes that giant LBV eruptions (or events like them) represent a key long-standing mystery in astrophysics that begs for our attention.

### 1.6.2. The S-Dor phenomenon in Luminous Blue Variables José H. Groh

While Luminous Blue Variables (LBVs) have been classically thought to be rapidly evolving massive stars in the transitory phase from O-type to Wolf-Rayet stars, recent works have suggested that LBVs might surprisingly explode as a core-collapse supernova. Such a striking result highlights that the evolution of massive stars through the LBV phase is far from being understood. LBVs exhibit photometric, spectroscopic, and polarimetric variability on timescales from days to decades, probably caused by different physical mechanisms.

I presented the latest results on the long-term S Dor-type variability of LBVs, in particular regarding changes in bolometric luminosity, the Humphreys-Davidson limit, and the role of rotation. The S Dor-type variability characterized by irregular visual magnitude changes on timescales of decades, with a typical amplitude of  $\Delta V \simeq 1-2$  mag, and corresponding changes in effective temperature and hydrostatic radius. During visual minimum, the star is typically hot, while at visual maximum, a cooler effective temperature is obtained. How the S Dor-type variability relates to the powerful giant eruptions is not clear, although it could be possible that a relatively large amount of stellar mass, which is not ejected from the star, is taking part in the S Dor-type variability. This would suggest that the S Dor-type variability is a failed giant eruption.

At least for AG Car, a significant reduction ( $\sim 50\%$ ) in the inferred bolometric luminosity from visual minimum to maximum has been determined, and a high rotational velocity has been obtained during minimum. I will present evidence that fast rotation is typical in Galactic LBVs that show S-Dor type variability, and will discuss how these recent results put strong constraints on the progenitor, current evolutionary stage, and fate of LBVs.

### 1.6.3. Pulsational instability in massive stars: implications for SN and LBV progenitors Mattee Cantiello & Sung-Chui Yoon

Most massive stars experience a pulsational instability induced by  $\kappa$ -mechanism, when the surface temperature sufficiently decreases. The amplitude of pulsations grows very fast, and may result in very high mass loss rates. We propose a new scenario for massive star evolution based on our new calculations of this pulsational instability, where

the initial mass of SNe progenitors increases according to the order: SN IIp--> SN IIn-->SN IIb-->SN IIb-->SN IIb-->SN Ib/c. Moreover, the pulsation appears strong in the early core He-burning stage for M  $\geqslant 40 \, \mathrm{M}_o$ , and may lead to the formation of LBVs. We also argue that stellar eruptions like SN 2008S may be related to this instability.

#### 1.6.4. Hydrodynamical Models of Type II-P SN Light Curves Melina C. Bersten, Omar Benvenuto, & Mario Hamuy

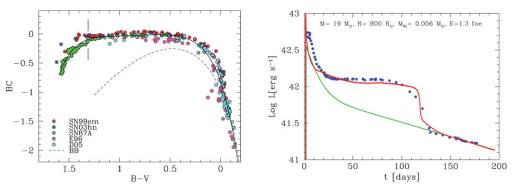


Figure 7. Hydrodynamical models for TypeII-P SN Light Curves. Left: Bolometric correction versus B-V. Right: Light curve for SNeII-P

We present computations of bolometric light curves (LC) of type II plateau supernovae (SNe II-P) obtained using a newly developed, one-dimensional Lagrangian hydrodynamic code with flux-limited radiation diffusion. We derive a calibration for bolometric corrections (BC) from BVI photometry (see figure 7, left) with the goal of comparing our models with a large database of high-quality BVI light curves of SNe II-P. The typical scatter of our calibration is 0.1 mag. As a first step, in our comparison we have determined the physical parameters (mass, radius and energy) of two very well observed supernovae, SN 1999em (see figure 7, right) and SN 1987A. Despite the simplifications used in our code we obtain a remarkably good agreement with the observations and the parameters derived are in excellent concordance with previous studies of these objects.

#### 1.7. Massive Binaries and $\eta$ Car: What is the Relationship?

#### 1.7.1. WR140 & WR25 in X-ray relation to η Car Andrew M. Pollock & Michael F. Corcoran

WR 25 (WN6ha+O) and WR 140 (WC7+O5) are both X-ray bright binaries of long period and high eccentricity, whose individual stellar and wind and collective binary parameters are much better known than those of  $\eta$  Car. Observations at different orbital phases thus show how X-rays are produced by colliding winds under physical and geometrical conditions that are quite well defined at any one time but which vary considerably around the orbit. As WR 25 is 7' from  $\eta$  Car, there are more observations than would otherwise be the case, a few of which during the 2003 XMM-Newton campaign led to the recognition of brightness and absorption variations that were soon shown to coincide with a periastron passage of the 208-day  $e \approx 0.6$  optical radial velocity orbit discovered by Gamen et al. 2006, A & A 460, 777. Their orbit was used in early 2008 to plan a month-long daily ToO campaign with the soft X-ray XRT instrument aboard the Swift GRB Observatory. As well as the relatively shallow eclipse by the extended Wolf-Rayet wind, a sudden overall decrease between quadrature and conjunction is most obviously interpreted as a stellar eclipse by the WN6ha primary, thought to be one of

the most massive stars in the Galaxy. Repeatability is good within the relatively modest statistical limits of the few dozen measurements available, spread unevenly over several cycles. The luminosity increases monotonically between apastron and periastron from the surface that provides the backdrop for the eclipses.

Observing conditions for WR 140 are more favourable. It has an orbit well-established by Marchenko et al. 2003, ApJ, 596, 1295, of longer 7.94-year period and higher  $e \approx 0.881$ eccentricity. It is also a brighter X-ray source. As a result, measurements are more precise and the phase density much higher. Weekly hard X-ray monitoring with RXTE started just before the 2001 periastron passage, increasing to daily measurements in the approach to the 2009 periastron with recent measurements also made with Swift, Suzaku and XMM-Newton. Preliminary analysis of the RXTE data show the same general type of eclipse events seen in WR 25 but in greater detail and with significant differences. For example, the luminosity maximum apparently occurs a few weeks before periastron and even before conjunction, with asymmetries before and after periastron. The adiabatic 1/D luminosity law gives a poor description throughout the orbit and there were no obvious flares like those seen in  $\eta$  Car. High resolution Chandra data obtained at 4 phases show very small changes in shape between apastron and O-star conjunction in a spectrum dominated, perhaps surprisingly given the expected collisionless nature of the shocks concerned, by a smooth continuum probably from hot electrons. The lines imply complete mixing of shocked material from both winds. Details of the velocity profiles are more difficult to understand, especially the absence of the highest velocity blue-shifted material near periastron.

#### 1.7.2. The Erupting Wolf-Rayet System HD 5980 in the SMC: A (Missing) Link in Massive Stellar Evolution or a Freak? Rodolfo H. Barbá

The Wolf-Rayet eclipsing binary system HD 5980 in the Small Magellanic Cloud has shown a peculiar behaviour along the past years. In 1994 the star developed an unpredicted eruption and changed its spectrum from WN-type to one resembling those of Luminous Blue variables (LBV). In this presentation, I will review observational aspects of this unique system, emphasizing those similarities and differences with extreme LBV objects like  $\eta$  Car. I will briefly describe a century of photometric and spectroscopic records of the star, and depict a new analysis of the spectroscopic data obtained during the outburst phase, and the present WN-E stage. Also, I will discuss the different scenarios proposed to explain the LBV-like behaviour (rapid rotators, tidal interactions, single star evolution).

#### 1.7.3. The Extragalactic η Car Analogs Schuyler D. Van Dyk

Powerful eruptions of massive stars, such as  $\eta$  Car are often referred to as "supernova (SN) impostors," because some observational aspects can mimic the appearance of a true SN. During the Great Eruption during the 1800's of  $\eta$  Car, the star greatly exceeded the Eddington limit, with its bolometric luminosity increasing by  $\sim$ 2 mag. The total luminous output of such an eruption ( $\sim$ 10<sup>49.7</sup> erg) can rival that of a SN, to such a degree that some impostors initially are assigned designations as SNe, even in modern extragalactic SN searches. A number of extragalactic SN impostors are known, such as SNe 1954J, 1961V, 1997bs, 1999bw, 2000ch, 2001ac, 2002kg, 2003gm, NGC 2363-V1, etc. I will present here the latest results for those that can be considered  $\eta$  Car analogs. Not all impostors are as powerful as  $\eta$  Car, and aretherefore not considered true analogs to

 $\eta$  Car; some cases are more like the "classical" LBVs (e.g., S Dor), where the bolometric luminosity remains constant during an eruption, as the star's envelope expands or its wind becomes optically thick, and the apparent temperature cools to ~8000 K. Like  $\eta$  Car, the precursor star for each analog is expected to survive the eruption and return to relative quiescence. Some have had eruption survivors identified (SNe 1954J, 1961V), using the Hubble Space Telescope, some have seemingly "vanished" after outburst (SNe 1997bs, 1999bw), and one (SN 2000ch) continues in outburst after almost a decade. Only one (SN 1999bw) has shown evidence for dust emission, based on Spitzer Space Telescope observations, and the emission has apparently faded from detection. Studying the characteristics of the analogs provides us with a greater understanding of  $\eta$  Car itself and of the evolution of very massive stars.

#### 1.8. Summary and Discussion

Nidia I. Morrell, Michael F. Corcoran, Anthony F.Moffat & Julian Pittard

After a brief brain storm session, Mike Corcoran, Tony Moffat, Nidia Morrell and Julian Pittard came up with the following list of questions and highlights, which served as a basis for a half-hour open discussion on future studies of  $\eta$  Car:

How to better constrain the orbital and wind parameters of both stars in  $\eta$  Car?

What is its future evolution?

What caused the Great Eruption? Which star erupted?

What is the nature of the companion star? (Very urgent!)

Whats the connection between WRs, LBVs and supernovae?

How to explain the strictly cyclic, bizarre behavior of the He II 4686 emission, which emerges only within several months of periastron passage?

What is the role of a companion star in driving the formation, evolution and instabilities of  $\eta$  Car and other binary LBVs?

Does dust form in  $\eta$  Car?

Does  $\eta$  Car pulsate?

#### 2. POSTERS:

#### 2.1. A full cycle 7 mm light-curve of η Car Zulema Abraham, Pedro P. Beaklini & Carlo Miceli

It is now well established that the light curve of Eta Carinae has a periodic behavior at all wavelengths, from mm waves to X-rays. These light curves are characterized by the presence of a sharp dip, with duration that depends on wavelength, being longer at X-rays. At mm wavelengths, the dip was detected during the last four cycles, but only during the 2003.5 minimum the light curve was obtained with daily resolution. At that epoch, the 7 mm light curve, obtained with the Itapetinga radiotelescope, in Atibaia, Brazil, followed the X-ray decaying behavior but showed a strong peak, not seen at other wavelengths, before reaching the minimum. This peak was attributed to free-free emission of the 107 K optically thick gas located at the wind-wind collision contact surface. Here, we report the 7 mm light curve of the complete 2003-2009 cycle, including the 2003.5 and 2009.0 minima, both obtained with daily resolution. We show for the rst time that: (a) the duration of the minima are the same at 7 mm and at X-rays; (b) The peak at 7 mm seen after the minimum is 2003.5 appeared again in 2009.0, with the same phase, duration and shape; (c) two other strong peaks were observed before the 2009.0 minimum, coincident with the peaks observed at X-rays, which supports the previous assumption that they are formed at the wind-wind shock interface.

2.2. The multiple zero-age main-sequence O star Herschel 36 Julia I. Arias, Rodolfo H. Barbá, Roberto C. Gamen, Nidia I. Morrell, Jesús Maíz Apellániz, Emilio J. Alfaro, Nolan R. Walborn, Alfredo Sota, Christian M. Bidin

We present a study of the zero-age main-sequence O star Herschel 36 in M8, based on high-resolution optical spectroscopic observations spanning six years. This object is denitely a multiple system. We propose a picture of a close massive binary and a companion of spectral type O, most probably in wide orbit about each other. The components of the close pair are identied as O9 V and B0.5 V. The orbital solution for this binary is characterized by a period of  $1.5415\pm0.00001$  days. With a spectral type O7.5 V, the third body is the most luminous component of the system. It also presents radial velocity variations with short (a few days) and long (hundreds of days) timescales, although no accurate temporal pattern can be discerned from the available data. Some possible hypotheses to explain the variability are brief addressed and further observations are suggested.

2.3. Spatially extended wind emission in the massive binary systems VV Cep & KQ Pup Wendy Hagen Bauer, Theodore R. Gull, Philip Bennett & Jahanara Ahmad

VV Cep and KQ Pup are binary systems consisting of M supergiant primaries with B main-sequence companions which orbit within the extensive M supergiant winds. VV Cep undergoes total eclipses and was observed with the HST/STIS Spectrograph at several epochs which spanned total eclipse through "chromospheric eclipse" as lines from ions like Fe I weakened and disappeared through first quadrature. KQ Pup comes close to eclipsing its hot companion and was observed to be in chromospheric eclipse (showing weak absorption from Fe I in the M supergiants chromosphere) by STIS in October 1999. Two-dimensional reprocessing of the STIS echelle spectra has revealed spatially extended emission in all observations of these two systems. Emission arising from gas thought to be associated with the hot component shows spatial extension consistent with the STIS spatial point spread function. The spatially extended flux seen outside total eclipse arises from emission in transitions expected to be observed from the winds of cool supergiants. VV Cep was observed at enough epochs to map out radial velocity structure within the wind. It is consistent with model predictions for wind flow in a binary system in which the wind outflow is comparable with the M supergiants orbital velocity. Spatially resolved wind and wind interaction structures of these two stars and of  $\eta$  Car reinforce the need for imaging spectroscopy and added capabilities of integral field units for mapping these complex interacting binary systems.

2.4. Abundances and depletion of iron-peak elements in the Strontium filament of η Car Manuel A. Bautista, Henrik Hartman, Marcio Meléndez, Theodore R. Gull, Katharina Lodders & Mariela Martinez

We carried out a systematic study of elemental abundances in the Strontium Filament, a peculiar metal-ionized structure located in the skirt plane of the Homunculus, ejecta surrounding  $\eta$  Car. To this end we interpret the emission spectrum of neutral C and singly ionized Al, Sc, Ti, Cr, Mn, Fe, Ni, and Sr using multilevel non-LTE models for each ion. The atomic data for most of these ions is limited and of varying quality, so we carried out ab initio calculations of radiative transition rates and electron impact excitation rate coefcients for each of these ions. The observed spectrum is consistent with an electron density  $\approx 10^7 {\rm cm}^{-3}$  and a temperature between 6000 and 7000 K. The observed spectra are consistent with large enhancements in the gas phase Sr/Ni, Sc/Ni, and Ti/Ni abundance ratios relative to solar values. Yet, the abundance ratios Cr/Ni, Mn/Ni, and Fe/Ni are roughly solar. We explore various scenarios of elemental depletion in the context of nitrogen-rich chemistry, given that the stellar ejecta has enriched nitrogen at the expense

of greatly depleted oxygen and carbon due to mixing in the >60  $M_{\odot}$  star. Finally, we discuss the implications of these findings for the generation of dust during the evolution of supermassive stars from main sequence to pre-supernova stage.

2.5. A fast ray tracing disk model for 10µ interferometric data fitting:

First application on the B[e] star CPD57 2874

Philippe Bendjoya, Giles Niccolini, & Amando D. de Souza

We present here a parametric dust disk model (P2DM) developed to fit interferometric observations in a much faster computing time than the classical Monte Carlo Modeling Approach. P2DM combined with a Levenberg-Markward minimisation algorithm allows us to derive both crucial physical and geometrical parameters. This model is restricted to wavelengths around and above 10 microns (no gas, no scattering) making it useful for VLTI-MIDI (and future MATISSE) observations and implies that more elaborate modelling is necessary to get a deeper understanding of the physical processes responsible of the observed disks. Neverthelss, this fast and physical model is useful for exploring the physical parameter phase space and to provide starting values for more powerful models. We present the model and its application to the supergiant B[e] CPD -57 2874 star observed with VLTI-MIDI.

2.6. A search for relics of interstellar bubbles originated by LBV progenitors: Cristina E. Cappa, Silvina Cichowolski, Javier Vasquez & J. R. Rizzo

The strong stellar winds of massive O stars sweep up and compress the surrounding gas creating interstellar bubbles in their environs. In this modified environment, massive stars evolve into Luminous Blue Variables (LBVs), which are the immediate progenitors of WR stars. Using the Canadian Galactic Plane Survey (CGPS) and Southern Galactic Plane Survey (SGPS) we searched for HI interstellar bubbles associable with O-type progenitors of a number of galactic LBVs and LBV candidates. We found HI cavities and shells that probably originated from the massive progenitors of P Cygni, G79.29+0.46, AG Carinae, and He3-519.

2.7. Massive binaries and rotational mixing Selma E. de Mink, Marreo Cantiello, Norbert Langer & Onno R. Pols

In massive stars fast rotation is the cause of efficient internal mixing, which leads to the transport of hydrogen burning products from the core to the stellar envelope. This results in hot and overluminous stars, which stay compact as they gradually evolve into massive helium stars (e.g. Yoon & Langer, 2005). While non-rotating stars in close binaries experience severe mass loss as soon as their radius exceeds the Roche lobe radius, fast-rotating stars, which are efficiently mixed, stay compact and can avoid the onset of mass transfer.

This can occur in wide binaries (orbital periods much larger than about 10 days) where the rotation rate of the stars is not affected by tides during the main sequence evolution. Alternatively, this can occur in massive binaries with orbital periods smaller than 3 days. Tides force the stars to rotation rates high enough to trigger efficient mixing (De Mink et al. 2008, 2009). This type of evolution leads naturally to the formation of compact Wolf-Rayet binaries and is potentially interesting as an explanation for the formation of massive black hole binaries such as M33 X-7 and IC10 X-1.

2.8. MHD numerical simulations of wind-wind collisions in massive binary systems
Diego Falceta-Gonçalves & Zulema Abraham

In past years, several massive binary systems have been studied in details at both radio and X-rays wavelengths, revealing a whole new physics present in such systems. Large

emission intensities from thermal and non-thermal sources showed us that most of the radiation in these wavelengths originates at the wind-wind collision region. OB and WR stars present supersonic and massive winds that, when under collision, emit largely in X-rays and radio due to the free-free radiation, as well as in radio due to synchrotron emission. However, in the latter case, magnetic fields play an important role on the emission distribution. Astrophysicists have been modeling free-free and synchrotron emission from massive binary systems based on purely hydrodynamical simulations and ad hoc assumptions regarding the distribution of magnetic energy and the field geometry in order to study the non-thermal source. In this work we provide a number of the first MHD numerical simulations of wind-wind collision in massive binary systems. We study the free-free emission, characterizing its dependence on the stellar and orbital parameters. We also study, self consistently, the evolution of the magnetic field at the shock interfaces, obtaining also the synchrotron energy distribution integrated along different lines of sight.

2.9. On the peculiar variations of two southern B[e] stars
Marclo B. Fernandes, Michaela Kraus, Olivier Chesneau, Jiri Kubát, Amando D. de
Souza, Francisco X. de Araujo, Philippe Stee & Anthony Meilland

In this work, we present the peculiar variations shown by two B[e] stars, namely the SMC supergiant LHA115-S23 and the galactic unclassied object HD50138, mainly based on high resolution optical spectroscopic data. The spectra of LHA115-S23 revealed the disappearance of photospheric He I absorption lines in a period of only 11 years. Due to this, the star has changed its MK classication from B8I to A1Ib, becoming the first A[e] star identified. Concerning HD50138, the brightest known B[e] star, based on our data, taken with a difference of 8 years, it is possible to see the presence of strong spectral variations, probably associated with an outburst, which took place prior 2007. A detailed spectroscopic description, the projected rotational velocities, the modeling of their spectral energy distributions, and the discussion about the possible nature and circumstellar scenarios for these two curious B[e] stars are provided.

2.10. Interferometric analysis of peculiar stars with the B[e] phenomenon Marcio B. Fernandes, Olivier Chesneau, Denis Mourard, Michaela Kraus, Philippe Stee, Armando D. de Souza, Anthony Meilland, Florentin Millour & Samer Kanaan

Stars that present the B[e] phenomenon are known to form a very heterogeneous group. This group is composed by objects in different evolutionary stages, like high- and low-mass evolved stars, intermediate-mass pre-main sequence stars and symbiotic objects. However, more than 50% of the confirmed B[e] stars have unknown evolutionary stages, being called as unclassified B[e] stars. The main problem is the absence of reliable physical parameters and of knowledge of their circumstellar geometries. Based on this, high-angular resolution interferometry is certainly an important tool to answer several questions concerning the nature of these stars, including a possible evolutionary link between B[e] supergiants and LBV stars, like  $\eta$  Car. In this work, we present the results related to a sample of objects, namely HD50138, HD45677, HD62623 and MWC361 based on observations using VLTI/MIDI, VLTI/AMBER and CHARA/VEGA.

2.11. Numerical models for 19th century outbursts of η Car Ricardo F. González Domínguez

We present new results of two-dimensional hydrodynamical simulations of the eruptive events of the 1840s (the great) and the 1890s (the minor) eruptions suffered by the massive

star,  $\eta$  Car. The two bipolar nebulae commonly known as the Homunculus (H) and the Little Homunculus (LH) were formed from the interaction of these eruptive events with the underlying stellar wind. We assume a colliding wind scenario to explain the shape and the kinematics of both Homunculi. Adopting a more realistic parametrization of the phases of the wind, we show that the LH is formed at the end of the 1890s eruption when the post-outburst  $\eta$  Car wind collides with the eruptive flow, rather than at the beginning (as claimed in previous works; González et al. 2004a, 2004b). The regions at the edge of the LH become Rayleigh-Taylor unstable and develop filamentary structuring that shows some resemblance with the observed spatial structures in the polar caps of the inner Homunculus (Smith 2005). We also find the formation of some tenuous equatorial, high-speed features.

2.12. Discovery of a new WNL star in Cygnus with Spitzer
Vasilii Gvaramadze, Sergei Fabrika, Wolf-Rainer Hamann, Olga Sholukhova, Azamat
F. Valeev, Vitaly P. Goranskij, Anatol M. Cherepashchuk, Dominik J. Bomans & Lidia
M. Oskinova

We report the serendipitous discovery of an infrared ring nebula in Cygnus using the archival data from the Cygnus-X Spitzer Legacy Survey and present the results of study of its central point source. The optical counterpart to this source was identied by Dolidze (1971) as a possible Wolf-Rayet star. Our follow-up spectoscopic observations with the Russian 6-m telescope confirmed the Wolf-Rayet nature of this object and showed that it belongs to the WN8-9h subtype.

2.13. VLT-CRIRES observations of η Car's Weigelt blobs & Strontium Filament Henrik Hartman, José Groh, Thedore R. Gull, Hans U. Kaufl, Florian Kerber, Vladilen Letokhov & Krister E. Nielsen

We have obtained Very Large Telescope-CRIRES observations of  $\eta$  Car, focused on the Weigelt condensations (WC) and the Strontium Filament (SrF). These are nebular regions, in the close vicinity to Eta Car, with complex emission line spectra. The two regions show, however, strikingly different physical conditions and abundances. The WC are driven by far-UV radiation from the hot companion (Eta Car B). The radiation is internally redistributed to hydrogen emission which enables exotic atomic photo processes, such as Resonance Enhanced Two-Photon Ionization (RETPI) and stimulated emission (LASER). The lines proposed for the stimulated emission are the 1.68 and 1.74 mm transitions from the c4F7/2 level in Fe II (i.e. the spectrum of Fe<sup>+</sup>).

The Strontium Filament received its name from the initial discovery of [Sr II], lines from singly-ionized strontium. Modeling of the emission spectrum has revealed strange abundances (see separate poster by Bautista *et al.* at this meeting), and spectral lines with complex line profiles. The main emission component is consistent with a creation of the ejecta in the 1890s.

We present a preliminary analysis of the ejecta in the NIR, using high spectral (R= 90,000) and spatial resolution ( $\approx 0.3$ ") spectra obtained with CRIRES in April 2007. The data allow us to study the individual ejecta in detail, at a spectroscopic phase where the effects due to  $\eta$  Car B's periastron passage is negligible.

We all acknowledge the tremendous contributions by Sveneric Johansson and Vladilen Letokhov to the field of plasma physics, the understanding of the physical processes in the WC, and the final contribution with their book *Astrophysical Lasers* (Oxford, 2009).

2.14. Radiative transfer Modeling of rotational modulations in the B supergiant HD 64760 Alex Lobel & Ronny Blomme

We develop parameterized models for the large-scale structured wind of the blue supergiant, HD 64760 (B0.5 Ib), based on best fits to Rotational Modulations and Discrete Absorption Components (DACs) observed with IUE in Si IV  $\lambda$ 1400. The fit procedure employs the WIND3D code with non-LTE radiative transfer (RT) in 3-D. We parameterize the density structure of the input models in wind regions (we term "Rotational Modulation Regions" or RMRs) that produce Rotational Modulations, and calculate the corresponding radial velocity field from CAK-theory for radiatively-driven rotating winds. We find that the Rotational Modulations are caused by a regular pattern of radial density enhancements that are almost linearly shaped across the equatorial wind of HD 64760. Unlike the Co-rotating Interaction Regions (CIRs) that warp around the star and cause DACs, the RMRs do not spread out with increasing distance from the star. The detailed RT fits show that the RMRs in HD 64760 have maximum density enhancements of  $\sim 17$  % above the surrounding smooth wind density, about two times smaller than hydrodynamic models for CIRs. Parameterized modelling of Rotational Modulations reveals that nearly linear-shaped (or 'spoke-like') wind regions co-exist with more curved CIRs in the equatorial plane of this fast rotating B-supergiant. We present a preliminary hydrodynamic model computed with Zeus3D for the RMRs, based on mechanical wave excitation at the stellar surface of HD 64760.

### 2.15. Parameterized structured wind modelling of massive hot stars with Wind3D Alex Lobel & Jesús A. Toalá

We develop a new and advanced computer code for modelling the physical conditions and detailed spatial structure of the extended winds of massive stars with three-dimensional (3-D) non-LTE radiation transport calculations of important diagnostic spectral lines. The WIND3D radiative transfer code is optimized for parallel processing of advanced input models that adequately parameterize large-scale wind structures observed in these stars. Parameterized 3-D input models for Wind3D offer crucial advantages for highperformance transfer computations over ab-initio hydrodynamic input models. The acceleration of the input model calculations permits us to investigate and model a much broader range of physical (3-D) wind conditions with Wind3D. We apply the new parameterization procedure to the equatorial wind-density structure of Co-rotating Interaction Regions (CIRs) and calculate the wind velocity-structure from CAK-theory for radiatively-driven rotating winds. We use the parameterized CIR models in WIND3D to compute the detailed evolution of Discrete Absorption Components (DACs) in Si IV UV resonance lines. The new method is very flexible and efficient for constraining physical properties of extended 3-D CIR wind structures (observed at various inclination angles) from best fits to DACs in massive hot stars. We compare the results with an accurate hydrodynamical model for the DACs of B0.5 Ib-supergiant HD 64760, and apply it to best fit the detailed DAC evolution observed with IUE in B0 Iab/Ib-supergiant HD 164402.

2.16. 3D modeling of eclipse-Like events in  $\eta$  Car Thomas I. Madura, Theodore R. Gull, Atsuo Okazaki & Stanley Owocki

We discuss recent efforts to apply 3D Smoothed Particle Hydrodynamics (SPH) simulations to model the binary wind collision in  $\eta$  Car, with emphasis on reproducing BVRI photometric variations observed from La Plata Observatory. Photometric dips occurring concurrently with X-ray minima seen with RXTE provide further evidence for binarity

in the system. We investigate the role of the unseen secondary star, focusing on two effects: 1) an occultation of the secondary by the slower, extended optically thick primary wind; and 2)a Bore-Hole effect, wherein the fast wind from the secondary carves a cavity in the dense primary wind, allowing increased escape of radiation from the hotter/deeper layers of the pri mary s extended photosphere. Such models may provide clues on how/where light is escaping the system, the directional illumination of distant material (e.g., the Homunculus, the Little Homunculus, the purple haze, Weigelt blobs, etc.) and the parameters/orientation of the binary orbit.

2.17. The Other Very Massive Stars in the Carina Nebula as observed with HST Jesús Maíz Apellániz, Nolan R. Walborn, Nidia I. Morrell, Ed P. Nelan & Virpi S. Niemela

We have used HST/ACS+FGS and ground-based data to study 10 WNha, O2-4 supergiant, and O3.5 main-sequence stars in the Carina Nebula. HD 93129 Aa+Ab is the most massive known astrometric binary. Its motion is currently being followed with STIS spectroscopic observations planned for the fall of 2009. Previously unknown resolved components are detected: an  $\sim 8 \text{ M}_{\odot}$  star for HD 93162 (=WR 25) and two  $\sim 1 \text{ M}_{\odot}$  stars for Tr 16-244. Overall, at least 8 of the 11 most massive stars in the Carina Nebula are members of multiple systems. The NUV-to-NIR photometry has been processed with the new version (v3.1) of the CHORIZOS code using Geneva isochrones with ages of 1.0 Ma and 1.8 Ma. Most stars in our sample are found to have visual total extinctions between 1.0 and 2.2 mag but HD 93162 and Tr 16-244 are more extinguished. The ratio of total to selective extinction  $R_{5495}$  is found to vary between 3.0 and 4.5 and is positively correlated with the total extinction. For a fixed age for the full sample, the Trumpler 14 stars are underluminous for their spectral types, hence implying a small age ( $\leq 1 \text{ Ma}$ ) for the cluster. HD 93250 is overluminous for its spectral type, a possible indication of an undetected (by spectroscopic, interferometric, or imaging methods) massive companion. The three WRs (22, 24, and 25) and HD 93129 Aa have evolutionary (initial) masses above 90  $M_{\odot}$ , i.e. values comparable to that of  $\eta$  Car.

2.18. The High Angular Resolution Multiplicity of Massive Stars
Brian D. Mason, William I. Hartkopf, Douglas R. Gies, Theo A. ten Brummelaar, Nils
H. Turner, Chris D. Farrington & Todd J. Henry

Conducted on NOAO 4-m telescopes in 1994, the first speckle survey of O stars (Mason et al. 1998) had success far in excess of our expectations. In addition to the frequently cited multiplicity analysis, many of the new systems which were first resolved in this paper are of significant astrophysical importance. Now, some ten years after the original survey, we have re-examined all systems analyzed before. Improvements in detector technology allowed for detection of companions missed before as well as systems which may have been closer than the resolution limit in 1994. Also, we made a first high-resolution inspection of the additional O stars in the recent Galactic O Star Catalog of Maíz-Apellániz & Walborn (2004). In these analyses we resolved four binaries not detected in 1994 due to the enhanced detection capability of our current system or kinematic changes in their relative separation. We also recovered four pairs, confirming their original detection. In the new sample, stars are generally more distant and fainter, decreasing the chance of detection. Despite this, eight pairs were detected for the first time.

In addition to many known pairs observed for testing, evaluation and detection characterization, we also investigated several additional samples of interesting objects, including accessible Galactic WR stars from the contemporaneous speckle survey of Hartkopf *et al.* (1999), massive, hot stars with separations which would indicate their applicability for

mass determinations (for fully detached O stars masses are presently known for only twelve pairs), and additional datasets of nearby red, white, sub and G dwarf stars to investigate other astrophysical phenomena. In these observations, in addition to those enumerated above we resolved seventeen pairs for the first time.

Massive stars have also been a important observing program for the CHARA Array. Preliminary results from Separated Fringe Packet solutions of interferometric binaries are also presented.

#### 2.19. Far-IR Spectroscopic Imaging of the ISM around η Car Hiroshi Matsuo, Takaaki Arai, Tom Nitta & Aya Kosaka

To study interstellar material around  $\eta$  Car, we have performed far-infrared imaging spectroscopic observations using a Fourier transform spectrometer onboard the Japanese infrared satellite AKARI. We have obtained images of CII, NII, and OIII covering the 15 arcmin ×10 arcmin area centered at  $\eta$  Car. The OIII and CII lines were found widespread, but peaked toward Carinae nebulae, which gives an indication of interaction of ejecta and molecular clouds. The NII line is weak and only partially observed around  $\eta$  Car. Comparison with ionized hydrogen and non-thermal emission at millimeter-wave OIII emission is coincident with ionized region while CII emission is peaked at different positions but similar to the position angle of the Homunculus nebulae, which may indicate that we are observing interactions of old ejecta with molecular clouds.

# 2.20. Stellar forensics with SNe & GRBs: Deciphering the size & metallicity of their massive progenitors Maryam Modjaz

Massive stars die violently. Their explosive demise gives rise to brilliant fireworks that constitute supernovae and long GRBs, and that are seen over cosmological distances. By interpreting their emission and probing their environment, we get insights into the size, make-up, mass loss history and metallicity of their massive progenitor stars that are situated at extragalactic distances.

I will present extensive X-ray, optical and NIR data on SN 2008D which was discovered serendipitously with the NASA Swift satellite via its X-ray emission from shock breakout. It is a supernova of Type Ib, that is, a core-collapse supernova whose massive stellar progenitor had been been stripped of most, if not all, of its outermost hydrogen layer, but had retained its next-inner helium layer, before explosion. I will discuss the signicance of this supernova, the derived size of its Wolf-Rayet progenitor, what it tells us about the explosive demise of massive stars, and its implications for the supernova-GRB connection. Furthermore, I will present observational results that confirm low metallicity as a key player in determining whether some massive stars die as GRB-SN or as an ordinary SN without a GRB. I show that the oxygen abundances at the SN-GRB sites are systematically lower than those found near ordinary broad-lined SN Ic, at a cut-off value of  $0.3-0.5~\rm Z_{solar}$ .

2.21. Rapid Spectrophotometric Changes in R127 and Reversal of the Decline Nidia I. Morrell, Roberto C. Gamen, Nolan R. Walborn, Rodolfo H. Barbá, Katrien Uytterhoeven, Artemio Herrero, Christiopher Evans, Ian Howarth & Nathan Smith

R127, the famous Luminous Blue Variable in the Large Magellanic Cloud, was found in the peculiar early-B state and fainter in January 2008, suggesting that the major outburst which started sometime between 1978 and 1980 was drawing to a close, and that the star would presumably continue to fadeand move to earlier spectral types

until reaching its quiescent Ofpe/WN9 state. Archival data showed that the main spectral transformation from the peculiar A-type state at maximum started between 2005 and 2007, and that it was in close concordance with features in the light curve. However, subsequent observations during 2008 and early 2009 have shown that the spectrum of R127 is now returning to a cooler, lower excitation state, while the photometry shows a new brightening of the star. A speculative 7-year cycle during the decline bears further investigation. The curious behavior of R127 provides an opportunity to gain further insight into the rapid transitional stages in the late evolution of very massive stars.

2.22. Interaction of LBVs with their molecular outskirts

J. Ricardo Rizzo, Javier Vasquez, Aina Palau, Francisco M. Jimenez-Esteban & Cristina Cappa

LBV stars disturb the ISM by their mass-loss events and high UV flux. Here we show the distribution of CO and isotopomers around some LBV stars, including  $\eta$  Car. Detected shells and high density regions point to the presence of shocked regions and PDRs.

2.23. The Luminous Blue Variable Stars in M33: the Extended Hot Phase of Romano's Star (GR 290) Corinne Rossi, Vito Francesco Polcaro, Silvia Galleti, Roberto Gualandi, Laura Norci & Roberto F. Viotti

Romano's Star (GR290) is an LBV in M33. Recently, the star underwent a dramatic decrease in the visual, that was accompanied by a marked increase of the spectral line excitation. Presently, GR290 appears to be in the hottest phase ever observed in an LBV. More than 100 emission lines have been identified in the 3100–10000Å range covered by the WHT spectra, including the hydrogen Balmer and Paschen series, He'I and He II, C III, N II-III, Si III-IV, and many forbidden lines of [O III], [N II], [S III], [Ar III] and [Fe III]. Many lines, especially the He I triplets, show a P Cygni profile with an E-A radial velocity difference of about 400 km/s. The 2008 spectrum appears quite similar to that of a typical WN8-9 star. During 2003–2009 GR290 varied between the WN11–WN8 spectral types, with the hottest spectrum corresponding to a fainter visual magnitude. This temperature-visual luminosity anticorrelation suggests variation at constant Mbol. GR290 might just present the key evidence that will help to bridge the LBV and WNL evolutionary phases.

2.24. X-Ray modeling of η Car and WR140 from hydrodynamic simulations Christopher Russell, Michael F. Corcoran, Atsuo Okazaki, Thomas I.Madura & Stanley Owocki

The colliding wind binary (CWB) systems  $\eta$  Car and WR140 provide unique laboratories for X-ray astrophysics. Their wind-wind collisions produce hard X-rays, which have been monitored extensively by several X-ray telescopes, such as RXTE and Chandra. To interpret these X-ray light curves and spectra, we apply 3D hydrodynamic simulations of the wind-wind collision using both smoothed particle hydrodynamics (SPH) and nite difference methods. We nd isothermal simulations that account for the absorption of X-rays from an assumed point source of X-ray emission at the apex of the wind-collision shock cone can closely match the RXTE light curves of both  $\eta$  Car and WR140. We are now applying simulations with self-consistent energy balance and extended X-ray emission to model the observed X-ray spectra. We present these results and discuss efforts to understand the earlier recovery of  $\eta$  Car's RXTE light curve from the 2009 minimum.

#### 2.25. Accretion onto the secondary of $\eta$ Car during the spectroscopic event Noam Soker & Amit Kashi

We show that near periastron passage the shocked primary wind becomes gravitationally bound to the secondary star. This results in accretion flow onto the secondary star that almost shuts down the secondary wind. The accretion process is the mechanism of the deep X-ray minimum. Not only in the present  $\eta$  Car, but also during the great eruption, accretion played a key role.

# 2.26. New massive, eclipsing, double-lined spectroscopic binaries Cyg OB2-17 & NGC 346-13

V. E. Stroud, J. S. Clark, I. Negueruela, D. J. Lennon & C. J. Evans

Massive, eclipsing, double-lined spectroscopic binaries are not common but necessary to understand the evolution of massive stars as they are the only direct way to determine the masses of OB stars and therefore obtain mass-luminosity functions. They are also the progenitors of energetic phenomena such as X-ray binaries and  $\gamma$ -ray bursts. We discuss results from photometric and spectroscopic studies of two binary systems: Cyg OB2-B17 which is a semidetached binary located in the Cyg OB2 association and comprised of 2 O supergiants; and NGC 346-13 which is a system located in the Small Magellanic Cloud and comprised of a semi-evolved B1 star and a hotter, optically fainter secondary, suggesting mass transfer in the system.

#### 2.27. Monte Carlo radiative transfer in stellar wind Brankica Šurlan & Jiří Kubát

As a first step towards solution of the radiative transfer equation in clumped stellar wind we started to develop a code for the formal solution of the radiative transfer equation for given velocity, temperature, and density stratification. Wind structure was taken from a model calculated using a NLTE code by Krtička & Kubát (2004, A&A 417, 1003). Wind opacity consists of line scattering under Sobolev approximation and of the electron scattering. As our first preliminary results we plot the P Cygni profile of the line obtained from our calculation. This work has been supported by grants 205/08/0003 and 205/08/H005 (GA ČR).

2.28. Gamma-ray observations of the η Car region
Marco Tavani, Sabina Sabatini, Roberto Viotti, Michael F. Corcoran, Elena Pian
& the AGILE TEAM

We present the results of extensive observations by the gamma-ray AGILE satellite of the Galactic region hosting the Carina nebula and the colliding wind binary  $\eta$  Car. The AGILE gamma-ray satellite monitored the  $\eta$  Car region in several occasions during the period 2007 July to 2009 January. AGILE detects a gamma-ray source consistent with the position of  $\eta$  Car. The average gamma-ray flux above 100 MeV integrated over the pre-periastron period 2007 July - 2008 October is  $F = (37 + /-5) \times 10^{-8} \text{ ph/cm}^2/\text{sec}$  corresponding to an average gamma-ray luminosity of  $L = 3.4 \times 10^{34} \text{ erg/sec}$  for a distance of 2.3 kpc. AGILE also detected a remarkable 2-day gamma-ray flaring episode of on 11-13 October 2008, most likely caused by a colliding wind transient particle acceleration episode. The pre-periastron gamma-ray emission appears to be erratic, and is possibly related to transient acceleration and radiation episodes in the strongly variable colliding wind shocks in the system. Our results provide the long sought first detection above 100 MeV of a colliding wind binary, and have important theoretical implications.

#### 2.29. Long-term variability of η Car Mairan Teodoro

During the last 50 years,  $\eta$  Car has increased its brightness at variable rates. For instance, the central source presented V=8 from 1910 to 1940, when it suddenly increased its brightness by 1 magnitude in a few years. Since then, the brightness has increased almost linearly with time at a rate of approximately 0.03 mag per year. However, after the spectroscopic event of 1997.9, the rate increased to 0.2 mag per year and remained so until mid-2006, when a drop in the brightness of the central source was observed (almost 30 per cent in less than one year!). In this work we present the results of our study on the long-term variability of the central source of Eta Car, showing that, while the central source is getting brighter, the equivalent width of the lines are getting weaker from cycle to cycle. Besides, our results indicate that at least in the last 4 events, the behaviour of the high- and intermediary-excitation lines near the spectroscopic event have not changed signicantly.

2.30. η Car around the 2009 periastron - a new view with X-shooter Christina Thöne, Theodore R. Gull, Guido Chincarini, Elena Pian, Henrik Hartman, Sandro D'Odorico & Lex Kapor

We observed the  $\eta$  Car binary system with the X-shooter spectrograph at the VLT during commissioning phase that spanned the latest periastron event of the system on Jan. 11 2009. X-shooter covers the whole spectral range from the UV (3000Å to the IR (2.5  $\mu$ m) simultaneously with medium resolution ( $R = \lambda/\delta\lambda = 4000 - 9000$ ). Two long slits were placed on the Homunculus skirt radially extending out from the star in opposite directions at three different epochs in January (510 d after periastron), March and June. At visible wavelengths, the Strontium Filament was sampled with three sub-slits of the 1.8" ×4" Integral Field Unit (IFU) in January. The shape of the Balmer lines in the opposite slit positions can give us information about the orientation of the orbit of the secondary star. The absence of PCygni absorption on the south-west slit indicates that the secondary enters from the south-western side ionizing the wind material causing the absorption in the north-east slit. The X-ray emission, which disappears during periastron due to the collapse of the shock front of the winds, recovered surpisingly early in 2009. High ionization lines were still not visible again in the data of the March run while they are still visible in the outer regions of the radial slits in January since those regions had not yet seen the shut off of the FUV radiation due to the light travel time.

#### 2.31. INTEGRAL observations of $\eta$ Car Roland Walter & Jean-Christophe Leyder

If relativistic particle acceleration takes place in colliding-wind binaries, then hard X-rays and  $\gamma$ -rays are expected through inverse Compton scattering of the copious UV radiation field. The INTEGRAL satellite provided hard X-ray images of the Carina region with a much higher spatial resolution than previously available. Based on observations taken far from periastron, a bright source was detected at the position of  $\eta$  Car up to 100 keV. Two additional nearby hard X-ray sources could also be resolved. This is the first unambiguous detection of  $\eta$  Car at hard X-rays. There is no other X-ray source in the hard X-ray error circle, bright enough to match the hard X-ray flux.

The average hard X-ray emission of  $\eta$  Car in the 22-100 keV energy range is very hard (with a photon index  $\Gamma \approx 1$ ) and its luminosity  $(7 \times 10^{33} \, \mathrm{erg/s})$  is in agreement with the predictions of inverse Compton models and corresponds to about 0.1% of the energy available in the wind collision.

New INTEGRAL observations were taken during the 2009 periastron passage, and the first results are presented. Only a 5- $\sigma$  upper-limit could be derived. This is consistent with a lower fraction of very energetic particles during periastron than outside. This could perhaps be linked with electron cooling by the extreme radiation field.

#### 2.32. BRITE-Constellation

Werner W. Weiss, Anthony F. Moffat & the BRITE-Constellation Team

BRITE-Constellation, a project developed since 2003 by researchers at Canadian and Austrian Universities presently consists of UniBRITE and BRITE-Austria/TUG-SAT1, which are two 20 cm cube nanosatellites. Each will host a 30 mm aperture telescope with a CCD camera equipped with either a red (550 to 700 nm) or a blue (390 to 460 nm) lter, to perform high-precision two-color photometry of the brightest stars in the sky for up to several years. Depending on the orbit and the position of the BRITE targets the photometry can be obtained contiguously during many orbits for many months, with gaps during individual orbits, or only for certain periods of the year.

The primary science goals are studies of luminous stars in our neighbourhood, representing objects which dominate the ecology of our Universe, and of evolved stars to probe the future development of our Sun.

A launch of *UniBRITE* and *BRITE-Austri* in 2009 is envisioned and an expansion proposal of the *BRITE-Constellation* by two additional spacecraft of the same construction is currently under review in Canada.