

Cost-effectiveness of active case-finding of household contacts of pulmonary tuberculosis patients in a low HIV, tuberculosis-endemic urban area of Lima, Peru

L. SHAH¹*, M. ROJAS², O. MORI², C. ZAMUDIO³, J. S. KAUFMAN¹, L. OTERO³, E. GOTUZZO^{3,4}, C. SEAS^{3,4} AND T. F. BREWER⁵

¹Department of Epidemiology, Biostatistics & Occupational Health, McGill University, Montreal, Quebec, Canada

Red de Salud de San Juan de Lurigancho. Dirección de Salud Lima IV Este, Ministerio de Salud. Lima, Perú

³ Instituto de Medicina Tropical Alexander von Humboldt, Universidad Peruana Cayetano Heredia, Lima, Perú ⁴ Departamento de Enfermedades Infecciosas, Tropicales y Dermatológicas, Hospital Nacional Cayetano

Received 25 April 2016; Final revision 10 November 2016; Accepted 8 December 2016; first published online 6 February 2017

SUMMARY

We compared the cost-effectiveness (CE) of an active case-finding (ACF) programme for household contacts of tuberculosis (TB) cases enrolled in first-line treatment to routine passive case-finding (PCF) within an established national TB programme in Peru. Decision analysis was used to model detection of TB in household contacts through: (1) self-report of symptomatic cases for evaluation (PCF), (2) a provider-initiated ACF programme, (3) addition of an Xpert MTB/RIF diagnostic test for a single sputum sample from household contacts, and (4) all strategies combined. CE was calculated as the incremental cost-effectiveness ratio (ICER) in terms of US dollars per disability-adjusted life years (DALYs) averted. Compared to PCF alone, ACF for household contacts resulted in an ICER of \$2155 per DALY averted. The addition of the Xpert MTB/RIF diagnostic test resulted in an ICER of \$3275 per DALY averted within a PCF programme and \$3399 per DALY averted when an ACF programme was included. Provider-initiated ACF of household contacts in an urban setting of Lima, Peru can be highly cost-effective, even including costs to seek out contacts and perform an Xpert/MTB RIF test. ACF including Xpert MTB/RIF was not cost-effective if TB cases detected had high rates of default from treatment or poor outcomes.

Key words: Case-finding, community epidemics, cost-effectiveness, public health, tuberculosis (TB).

INTRODUCTION

In 2014, the World Health Organization (WHO) reported nearly 9.6 million new cases of active

(Email: lena.shah@mail.mcgill.ca)

tuberculosis (TB) and 1.5 million TB-related deaths [1]. Numerous national TB control programmes (NTPs) have scaled up the WHO recommended Directly Observed Therapy Short Course (DOTS) strategy, although current declines in TB incidence rates are considered too gradual to meet global WHO TB elimination targets by 2050 [2-5]. Recent evidence suggests that active case-finding (ACF) of TB cases in the community may substantially improve

Heredia, Lima, Perú ⁵ Department of Medicine, David Geffen School of Medicine, University of California, Los Angeles, CA, USA

^{*} Author for correspondence: L. Shah, PhD, Department of Epidemiology, Biostatistics and Occupational Health, McGill University, Purvis Hall, 1020 Pine Ave West, Montreal, QC H3A 1A2 Canada

TB case detection and contribute to overall reductions in TB prevalence and incidence in high-burden, lowresource settings more rapidly. In some instances, ACF has been attributed to TB prevalence reductions of 30–50% annually [5–7].

In 2012, the WHO outlined new household-contact tracing recommendations for low- and middle-income countries (LMICs), including the systematic evaluation of all household contacts exposed to smearpositive TB cases, the diagnosis of active TB among them and the provision of appropriate treatment to these secondary cases. Despite the WHO-led recommendations for evaluating household contacts, in most high TB burden countries systematic active case detection of household contacts is rarely undertaken routinely, and is reserved primarily for children aged <5 years, HIV co-infected contacts, and contacts of known drug-resistant TB cases [8]. The systematic and routine screening of household contact tracing undertaken by routine TB programmes in LMICs is limited, even where national guidelines exist [8]. This is due, in part, to the perceived need to focus on passive case detection and treatment of drug-sensitive and drug-resistant cases alone. Additionally, there are resource implications of evaluating all household contacts including the human resources for identifying, locating and evaluating these exposed persons [9–11].

Despite an established NTP with a DOTS strategy, Peru has among the highest TB and multidrug-resistant (MDR)-TB rates in the Western Hemisphere. Previous research has consistently shown that household contacts have higher rates of active TB and latent TB than the general community even in settings with low rates of human immunodeficiency virus (HIV) [9, 11–14]. However, few studies have considered the cost-effectiveness of implementing a provider-initiated ACF programme within a routine operational TB programme. We estimated the cost-effectiveness of ACF of household contacts of TB cases in high-burden areas in comparison to passive case-finding (PCF) by public healthcare centre staff within a well-functioning routine DOTS-based NTP in a high-TB, low-HIV incidence area [15].

METHODS

This economic evaluation was conducted from a health system perspective. The target population in the analytical model was households of index smear-positive pulmonary TB patients entering treatment in Peru.

Decision analytical model

A decision analysis model was developed to determine if ACF for TB in household contacts of index smearpositive TB patients was cost-effective compared to a passive case-finding strategy (TreeAge Software Inc., USA). The baseline pathway was the current PCF programme (algorithm 1), where symptomatic persons in the community, including household contacts, self-report to healthcare for TB diagnosis by sputum-smear microscopy and clinical evaluation. The PCF programme in Peru can periodically include other ad hoc-enhanced activities, such as periodic case-finding in health centres or in the community at large, or counselling of cases to inform their household contacts to be screened, where the initiative relies on symptomatic persons presenting for care. These strategies are not routine, and rarely undertaken. Xpert MTB/RIF (Cepheid, USA) is an automated polymerase chain reaction (PCR) test which can detect the Mycobacterium tuberculosis complex and rifampicin resistance. This novel diagnostic test is not currently in use for routine diagnostic TB in Lima; however, it is recommended by the WHO and therefore was considered in analyses to account for diagnostic tools that have greater sensitivity than routinely used sputum-smear microscopy.

Decision analysis estimated the probability and costs for each of the following three strategies compared to the baseline PCF programme: (i) the addition of an ACF programme with household visits to screen household contacts for TB using sputum-smear microscopy and symptom evaluation (algorithm 2), (ii) the addition of Xpert MTB/RIF in a single sample (algorithm 3) from persons presenting to a clinic for screening, and (iii) the addition of an ACF programme with household visits to screen household contacts of index TB cases for TB using symptom evaluation and an Xpert MTB/RIF in a single sample (algorithm 4) (Fig. 1).

In all pathways of the decision analysis, all household contacts of newly diagnosed smear-positive TB cases enrolled in a Ministry of Health TB programme were included. The baseline TB prevalence of 0.2%was based on estimates from routine reported NTP data for San Juan de Lurigancho (SJL), a district with 34 NTP health centres and a population of ~ 900 000 persons. All household contacts detected with active TB were assumed to enter appropriate TB treatment. Following treatment initiation, the household contacts with TB were assumed to have

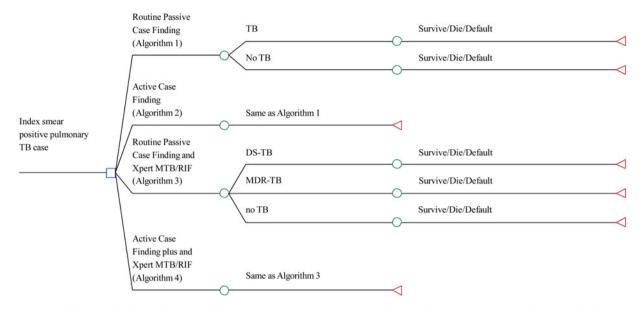


Fig. 1. Decision analysis model. Not all branches are shown. Note that in algorithms 3 and 4, routine case-finding tests such as sputum smears are done as part of the Xpert MTB/RIF diagnostic test pathway. DS-TB, Drug-sensitive tuberculosis; MDR, multidrug resistant.

similar probabilities for treatment outcomes and costs regardless of how they were detected.

Input parameters

Probabilities of transition through decision tree

Index TB case patients with active pulmonary TB are followed through a single cycle of household contact screening at the time of patient diagnosis. We defined the probabilities of the likelihood that each path was followed under each screening strategy. The input probabilities for each branch were obtained from locally available NTP data where available and from the published literature (Table 1). Each input probability consisted of a base case value included in the main analyses and a range of estimates (low value and high value) that were included in sensitivity analyses (Table 1).

Programme direct costs

Government expenditures and health system-related costs were included. Estimated costs were derived from primary data collection and NTP estimates for sputum-smear diagnostics, DOTS treatment, personnel time and programme management of TB cases including training and supervision of staff, materials (e.g. TB programme forms) and supplies (e.g. N95 respirators) and supplemented with published data. The ingredient-costing approach was used whereby all input quantities of cost to perform tests and to deliver treatment were used to arrive at an average cost per test per index TB case (Table 2). Average programme costs for ACF home visits and time for evaluating household contacts were compiled using reports from local NTP healthcare staff and validated on a convenience sample of health centres by the study research team. These included transportation to home visits, nursing time to undertake the home visit and cost estimates of the sputum smear and clinical evaluation for each household contact evaluated within SJL health centres by NTP TB staff. The average salary of nurses and physicians in the programme were estimated for individual household contacts and also per household for household visits. The costs assumed a single home visit per index TB case for an average number of four contacts. These data were recorded on case report forms, including time of departure and time of return to health centre. This information was collected for a period of 4 weeks from a convenience sample of centres and used to calculate an average reported time per activity. Directly measured programme costs originate from an ongoing pragmatic stepped-wedge cluster randomized trial of ACF in SJL district [16]. In addition estimated costs of materials, training and start-up of the ACF programme, supervisory and central programme management costs were included from study logs of the ACF study underway in SJL district. The cost of Xpert MTB/RIF of US\$16.38

Table 1. Model input probabilities and source of the parameter

	Base case	Low	High	Ref.
Epidemiology				
Prevalence of TB in SJL district	0.2%	0.1%	0.4%	[24]
Prevalence of active TB in HC at the time of diagnosis of index case	3.1%	1.2%	6.0%	[9, 14, 24]
Prevalence of TB detected in HC in PCF	1.0%	0.1%	1.2%	[24]
Prevalence of TB detected in HC in ACF	2.5%	2.0%	6.0%	[14, 24]
Diagnostic tests				
% MDR-TB in new cases of TB diagnosed	3.9%	2.4%	5.3%	[25]
Sensitivity, symptom screening	92.3%	83.0%	99 ·0%	[26]
Sensitivity, smear microscopy (ZN)	65.0%	32.0%	94·0%	[27]
Specificity, smear microscopy (ZN)	95.0%	91.0%	100.0%	[26]
Sensitivity, Xpert MTB/RIF for smear-positive TB	86%	76%	92%	[28]
Sensitivity, Xpert MTB/RIF for smear-negative TB, HIV-negative	67%	60%	74%	[28]
Specificity, Xpert MTB/RIF	99%	98%	100.0%	[28]
Sensitivity Xpert MTB/RIF, rifampin resistance detection (MDR-TB)	95%	90%	97%	[28]
Specificity Xpert MTB/RIF, rifampin resistance detection (MDR-TB)	98%	97%	99%	[28]
Outcomes for newly diagnosed TB patients				
Treated				
Smear positive, cured/completed	84.0%	65.0%	91.0%	[1]
Smear positive, died	2.0%	1.0%	10.0%	[1]
Smear positive, default failure	_*			
Smear negative, cured/completed	69 ·0%	65.0%	91.0%	[1]
Smear negative, died	2.0%	1.0%	3.0%	
Smear negative, default failure	_*			
Smear positive MDR-TB, cure/completed	54.0%	45.0%	75.0%	[1]
Smear positive MDR-TB, died	11.0%	5.0%	20.0%	[29, 30]
Smear positive MDR-TB default failure	_*			
Utility				
Disability weight for TB	0.271	0.264	0.294	[31]

HC, Household contact; PCF, passive case-finding; ACF, active case-finding; ZN, Ziehl-Neelsen; MDR, multidrug resistant. * = 1 - (probabilities of the cured/completed and died).

per cartridge was assumed, and cost of first-line and second-line treatments were estimated at US\$350 and US\$2423, respectively. Treatment regimen costs included cost of drugs plus DOTS programme supervision for the duration of regimens, cultures and smears, and costs associated with treatment of adverse events in Peru [17, 18]. Patients' out-of-pocket expenses and costs related to their illness, including loss of work or livelihood during TB disease and treatment, were not included.

Model outcomes

The primary outcomes were the TB cases detected in household contacts, estimated disability-adjusted life years (DALYs) and expected costs for each strategy. Incremental cost-effectiveness ratios (ICERs) are expressed as 2014 US dollars per DALY averted.

Uncertainty and sensitivity analysis

We undertook one-way sensitivity on all model parameters by varying their values across a range of plausible values. We varied the range of plausible values for the sensitivities of the diagnostic tests used to screen household contacts, the cost of the ACF programme (including staffing costs), the proportion of secondary active TB cases detected in contacts through PCF or ACF, and treatment outcomes. Each range of parameters was varied to observe its effect on the overall ICER, which are presented in tornado diagrams, a graph to compare the relative importance of the uncertainty of the variables. In our sensitivity analyses we accounted for the unknown threshold willingness-to-pay (WTP) (lambda) and the potential of small differences in the case detection rates between the ACF and PCF strategies. According to the World Bank, the 2014 gross national income (GNI) per capita (Atlas method) for Peru was US\$6360 [19].

Unit		S/*	In US\$	Duration	Totals	Total need for 2500 index TB cases (US\$)
		5/	0.54	Durution	10415	64363 (854)
Staffing costs Home visit by programme nurse	Cost per minute	0.22	0.08	120 min per visit (range 60–180 min)	Per household (average 4 household members)	24 719 10
Physician consultations	Cost per minute	0.39	0.15	,	Per household contact	21 910 11
Operational costs				()		
Photocopies, HC tracing forms	Per copy	0.05	0.02		Per HC	187.27
Transportation	Round trip HC to household	4.00	1.50		Per index TB case home visit	3745.32
Materials						
Flip chart on TB infection control	Per flip chart	30.00	11.24		Per health centre	382.02
Clipboards	Per clipboard	10.00	3.75		Per health centre	131.09
Pens	Per box of 20	10.00	3.75		Per 100 home visits	374.53
Smear microsopy requisition forms	Per 100	50.00	18.73		Per 100 contacts	1872.66
X-ray requisition forms	Per 100	50.00	18.73		Per 100 contacts	1872.66
Sputum smear	Per sputum smear and reading	4.01	1.50		Per contact	15 000.00
N95 respirator masks	Per box of 25	82.24	30.80		Per 25 home visit	3080.00
Training, monitoring and supervision						
Start-up training for HC management	Per training session (16 h)	500.00	187.27		Per health centre	6367.04
Overall programme management	In minutes	34.00	12.73	60 min per session	Per supervisory session	764.04
Field supervision of ACF	In minutes	0.40	0.15	120 min per visit	Per minute of supervision	1498.13
Total cost of ACF	Per 2500 index TB cases					81 903.97
Cost of ACF	Per index TB case					32.76

Table 2. Programme costs for active case finding of household contacts in San Juan de Lurigancho district in Lima, Peru

* 1 Peruvian Nuevos Soles (S/) = 0.29 US\$.

HC, Household contact; ACF, active case-finding.

Where applicable, costs of drug-sensitive TB treatment and MDR-TB treatment were included as were costs for the Xpert cartridge as follows: cost of drug-sensitive treatment = first-line DOTS (US\$350.00); cost of MDR-TB treatment DOTS (US\$2423.00); cost of Xpert MTB/RIF per cartridge (US\$16.86).

The GNI was used as the WTP threshold; an intervention was not considered cost-effective if the cost per DALY averted exceeded this value. IV Este (Lima, Peru) for data estimates used from a separate trial of ACF of household contacts in SJL district.

Ethics approval

This analysis used publically available data for which ethical approval was not required. Ethical approvals were granted by the Human Ethics Research Boards of McGill University Health Centre (Montreal, Quebec, Canada), Universidad Peruana Cayetano Heredia (Lima, Peru) and Direccion de Salud Lima

RESULTS

Incremental costs

The base-case scenario PCF costs were estimated per index case household screened. The addition of an ACF programme including a home visit to evaluate household contacts of index TB cases increased the

	Total costs for 2500 index TB case (US\$)	Incremental cost*(US\$)	DALYs	Incremental DALYs averted*	CER	ICER (US\$ per DALY averted)*
PCF	920 600.00	Ref.	1700	Ref.	538.60	Ref.
PCF + ACF	1 042 600.00	122 000.00	1600	100	634.98	1811.19
PCF + Xpert	2 229 300.00	1 378 700.00	1300	400	1782.27	3289.45
PCF + ACF + Xpert	3 373 600.00	2 453 130.00	1000	700	3455.49	3347.09

Table 3. Incremental cost, DALYs and incremental cost-effectiveness of screening 2500 index TB case households

DALY, Disability-adjusted life year; PCF, routine passive case-finding programme; ACF, active case-finding programme; Xpert, Xpert MTB/RIF diagnostic test

CER, cost effectiveness ratio; ICER, incremental cost-effectiveness ratio.

* All referencing baseline PCF-only strategy.

costs by US\$48.80. The implementation of an Xpert MTB/RIF test to evaluate household contacts detected through the routine PCF programme or in addition to the ACF programme resulted in an incremental cost of US\$137.87 and US\$245.33 per index case household, respectively (Table 3).

Incremental effects

The PCF strategy was associated with the highest DALYs per index TB case household screened, while the strategy using ACF and the addition of the Xpert MTB/RIF resulted in the fewest DALYs per index TB case household screened. Compared to the baseline PCF strategy, the addition of the ACF strategy resulted in an additional 100 DALYs averted for 2500 index TB case households screened, 400 DALYs averted for the addition of Xpert MTB/RIF to the detection of household contacts in the PCF programme and 700 DALYS averted for implementing ACF with Xpert MTB/RIF as a diagnostic tool in addition to sputum-smear microscopy.

Cost-effectiveness

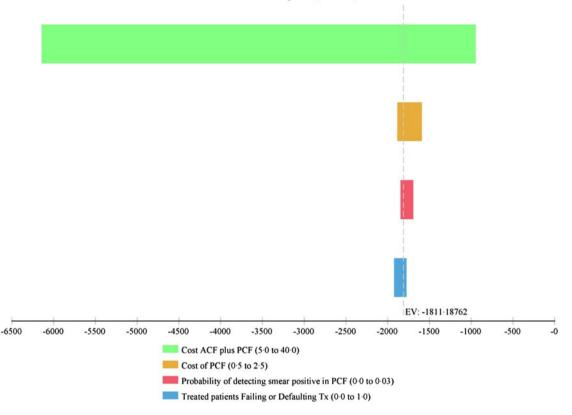
Compared with the baseline PCF programme alone, implementing ACF for index TB cases was associated with an ICER of US\$1811 per DALY averted. Incorporating an Xpert MTB/RIF to evaluate one sputum sample in the evaluation of all index TB cases' household contacts detected in the PCF strategy alone and with the addition of an ACF strategy was associated with an ICER of US\$3289 and US\$3347 per DALY averted, respectively. All of the alternatives to PCF alone were considered highly costeffective compared to the WTP for Peru (GNI, US\$6360), which is the threshold value within which an intervention would be considered cost-effective.

Sensitivity analysis

Each alternative strategy was compared to the baseline PCF strategy in one-way sensitivity analyses (Figs 2-4). The ACF strategy was considered highly cost-effective compared to the PCF routine strategy. This included increasing the cost of ACF for index TB case households by up to 30%, resulting in an ICER of US\$6300 per DALY averted. This increase in costs represents potential increases in operational costs, for example the costs to undertake multiple household visits to complete screening of contacts, increases to programme staff time to actively seek out contacts pending evaluations, or overtime salary costs related to ACF activities completed on evening or weekends. In sensitivity analyses, we considered Xpert MTB/RIF in ACF and if included for all index cases, which remained cost-effective compared to PCF algorithms. However, in all algorithms where a more costly and sensitive test, in this case Xpert MTB/RIF, was integrated, the overall ICER per DALY averted was no longer cost-effective if the proportion of treated household contacts with TB had increasing rates of treatment failure or default.

DISCUSSION

We found that an ACF programme for screening index TB cases' household contacts using sputum-smear microscopy was highly cost-effective compared to a standard PCF programme for a TB-endemic urban area of Peru. Compared to the baseline PCF programme, integrating a more sensitive and costly test, such as Xpert MTB/RIF, to a PCF or ACF programme to screen household contacts also was cost-effective. Specifically, the additional cost per DALY averted for ACF alone or combined with an Xpert MTB/RIF



Tornado Analysis (ICER)

Fig. 2. One-way sensitivity analysis of incremental cost-effectiveness ratio (ICER) comparing active case-finding (ACF) of index TB case households to passive case-finding (PCF). Note that for Tornado diagrams (Figs 2–4) the x axis refers to the ICER, a negative ICER refers to US\$ per DALYs averted. A baseline of -1811 refers to the ICER US\$ per DALY averted of ACF compared to PCF (corresponding with Table 3). Range of values is included in the key (cost range in US\$), probabilities range from 0 to 1.

diagnostic programme remained well below the threshold of US\$6390 for Peru (Table 3).

The current analysis reflects evaluating household contacts at the time the index TB patient is enrolled in DOTS treatment. We assumed a single home visit for an average number of four contacts; however, actual household composition can be smaller or larger. We incorporated direct measures of costs of undertaking ACF including the time spent by frontline staff to undertake these activities in addition to responsibilities of a basic PCF TB programme. In order to account for potential variability in ACF costs, the cost of the ACF programme was increased across a range up to US\$40 (or 30% increase in the estimated cost per index case home screened). This upper limit could account for either multiple home visits for the same contact, repeated attempts to capture pending contacts not captured in the initial home visit, increases in the time required to undertake any of the activities related to contact tracing,

increases to salaries or to account for overtime costs if contact tracing was required on evenings or weekends. In sensitivity analysis, the ACF strategy remained cost-effective compared to PCF considering an increase in the cost of the ACF programme of up to 30%. However, above this increase, ACF for index case households was no longer cost-effective when considering the WTP threshold.

Few studies on the cost-effectiveness of household contact tracing and ACF within routine programmes from TB-endemic areas and LMICs have been published [8, 20, 21]. Our findings are consistent with those reported from modelling estimates of costeffectiveness or from primary data studies where available. In Cambodia, a randomized trial of an ACF programme was found to be highly cost-effective compared to the PCF (US\$330 per DALY averted), although the ACF approach used included notifying all household and symptomatic neighbourhood contacts of registered TB patients of the past 2 years to

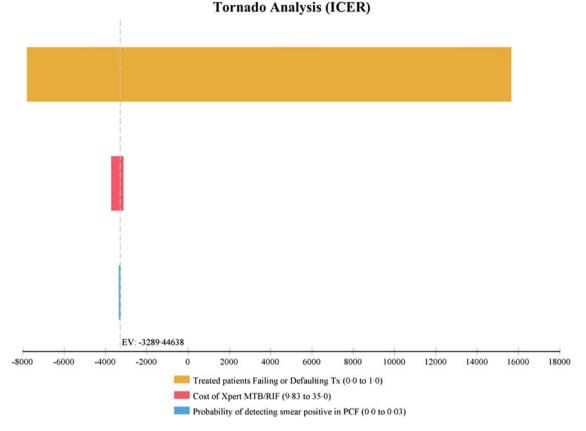
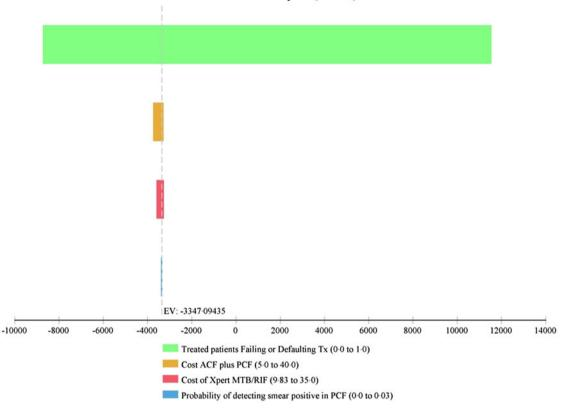


Fig. 3. One-way sensitivity analysis of incremental cost-effectiveness ratio (ICER) comparing passive case-finding of index TB case household contacts with an integrated Xpert MTB/RIF (PCF + XPERT) to passive case-finding strategy using sputum-smear microscopy only.

attend screening at mobile centres [20]. Recent theoretical modelling studies of the cost-effectiveness of ACF using data from India, China and South Africa also found ACF to be highly cost-effective [21]. These authors reported a wide range of ICER estimates, from \$1200 per case detected in India up to \$9400 per case detected in South Africa; however, all were cost-effective when considering the respective national WTP threshold.

In both the PCF and ACF strategies, the addition of Xpert MTB/RIF diagnostic testing was costeffective under baseline conditions. The Xpert MTB/ RIF is more sensitive for diagnosing TB than sputum microscopy, and can also detect rifampin resistance, which is a marker for MDR-TB [22, 23]. During oneway sensitivity analyses, integrating Xpert MTB/RIF for screening household contacts only remained costeffective if high treatment cure rates were observed; the overall cost-effectiveness of integrating Xpert MTB/RIF decreased with increasing rates of default or failure from TB treatment. These findings suggest that if household contacts detected with TB or MDR-TB through ACF have inadequate treatment or high treatment default rates, a corresponding fall in cost-effectiveness would be observed. This situation could be of particular concern in Peru, where primary MDR-TB rates are increasing ($5\cdot3\%$ of new TB cases) [1]. MDR-TB cases require longer, more costly and complex treatment regimens with lower treatment success rates than drug-sensitive therapy [1].

These results are subject to limitations. First, the current analytical model does not consider the benefits of future TB cases prevented over time. However, if ACF results in earlier detection of household contacts with active TB, this programme will be even more cost-effective over time by reducing the spread of TB in the community. The analysis does not consider recurrent cases of TB or household contacts who develop TB beyond the initial screening. However, these analyses assumed that the costs and effectiveness of the PCF programme continue with the introduction of any new strategies, so the alternative strategies have the same chance of detecting late cases as the baseline strategy. Finally, this analysis was undertaken from



Tornado Analysis (ICER)

Fig. 4. One-way sensitivity analysis of incremental cost-effectiveness ratio (ICER) comparing active case-finding of index TB case household contacts with an integrated Xpert MTB/RIF test (ACF + XPERT) to passive case-finding strategy using sputum-smear microscopy only.

the programme perspective and does not consider out-of-pocket expenses for patients or the overall societal perspective. Costs such as transportation to health centres for household contacts, loss of work or livelihood, patient and caregiver time, are all among the potential impacts to patients and were not considered in the current analysis. Although hardship for TB patients is an important consideration, accurate measurement of these costs is challenging and unlikely to vary much across the different strategies considered for case-finding. Future studies should integrate data on the overall economic burden that can be averted to households with an ACF programme.

Our analysis has included estimates of the time and cost of undertaking ACF of household contacts by routine programme staff, which contributes to the growing literature on ACF and household contact screening in LMICs within routine Ministry of Health programmes. The determination of whether ACF of index TB cases' household contacts performed within a systematic routine public health TB programme is cost-effective in practice will depend on how well it is implemented and monitored. Our findings assume that the quality of the ACF remains at consistently high levels and completion rates, which would involve the deployment of adequate human resources with sufficient supplies to undertake household contact tracing activities. This analysis is based on estimates and ranges of ACF and strategically screening household contacts of TB cases, including those figures available from published systematic reviews and meta-analyses collected in a range of contexts. Additionally, the programme costs of ACF within the TB DOTS programme considered effectiveness within a densely populated urban area. Validating these results with ACF data from LMICs within routine public health systems is an urgent need for programmes considering implementation.

CONCLUSIONS

Improving case detection and case-finding in the community are potential avenues to enrol TB patients more rapidly into appropriate treatment regimens. We found that a provider-initiated ACF programme for household contacts of index TB cases, including provider-initiated home visits to locate contacts, can be highly cost-effective compared to the current routine passive programme. This cost-effectiveness analysis is among the very few to include the local programme perspective and actual ACF programme costs from an existing routine NTP programme. These findings are generalizable to similar regions with an established NTP, where TB rates are high and HIV rates are relatively low, and with comparable middle-income resource levels to urban Lima, Peru. In analyses, the integration of an Xpert MTB/RIF diagnostic test resulted in higher incremental costs then the PCF or ACF programmes with sputum-smear microscopy alone, although remaining cost-effective. Practical experiences from implementations studies of ACF within strong NTP programmes in LMICs will contribute to understanding the real-world cost-effectiveness of case-finding interventions within operational settings.

ACKNOWLEDGEMENTS

The authors acknowledge the participation of the TB programme physicians and nurses in SJL district. Funding was provided by the Canadian Institutes of Health Research (CIHR). Additional support for the primary author was provided by a Steinberg Global Health Postdoctoral Fellowship, CIHR Doctoral Research Award and Michael Smith Travel Supplement and the International Development Research Centre (IDRC) Doctoral Research Award.

DECLARATION OF INTEREST

None.

REFERENCES

- 1. World Health Organization. Global tuberculosis report, 2015. doi:9789241565059.
- Lonnroth K, Raviglione M. Global epidemiology of tuberculosis: prospects for control. *Seminars in Respiratory and Critical Care Medicine* 2008; 29: 481–491.
- Veron LJ, et al. DOTS expansion: will we reach the 2005 targets? International Journal of Tuberculosis and Lung Disease 2004; 8: 139–146.
- 4. Frieden TR, et al. Tuberculosis. Lancet 2003; 362: 887-899.
- Dye C, Floyd K. Tuberculosis. In: Jamison DT, et al., eds. Disease Control Priorities in Developing Countries. Washington (DC), 2006 (http://www.ncbi.nlm.nih.gov/ pubmed/21250305).

- Cavalcante SC, et al. Community DOT for tuberculosis in a Brazilian favela: comparison with a clinic model. *International Journal of Tuberculosis and Lung Disease* 2007; 11: 544–549.
- 7. Corbett EL, et al. Comparison of two active case-fi nding strategies for community-based diagnosis of symptomatic smear-positive tuberculosis and control of infectious tuberculosis in Harare, Zimbabwe (DETECTB): a cluster-randomised trial. Lancet 2010; 376: 1244–1253.
- 8. World Health Organization. Recommendations for investigating contacts of persons with infectious tuberculosis in low-and middle-income countries, 2012 (http://apps.who. int/iris/handle/10665/77741). Accessed 16 July 2014.
- 9. Fox GJ, et al. Contact investigation for tuberculosis: a systematic review and meta-analysis. European Respiratory Journal 2013; 41: 140–56.
- Marais BJ, et al. Scale-up of services and research priorities for diagnosis, management, and control of tuberculosis: a call to action. *Lancet* 2010; 375: 2179–2191.
- 11. Morrison J, Pai M, Hopewell PC. Tuberculosis and latent tuberculosis infection in close contacts of people with pulmonary tuberculosis in low-income and middle-income countries: a systematic review and meta-analysis. *Lancet Infectious Diseases* 2008; **8**: 359–68.
- Bayona J, et al. Contact investigations as a means of detection and timely treatment of persons with infectious multidrug-resistant tuberculosis. *International Journal of Tuberculosis and Lung Disease* 2003; 7: S501–509.
- 13. Becerra MC, et al. Tuberculosis burden in households of patients with multidrug-resistant and extensively drug-resistant tuberculosis: a retrospective cohort study. *Lancet* 2011; **377**: 147–152.
- 14. Becerra MC, et al. Expanding tuberculosis case detection by screening household contacts. *Public Health Reports* 2005; 120: 271–277.
- Fox GJ, Dobler CC, Marks GB. Active case finding in contacts of people with tuberculosis. *Cochrane Database of Systematic Reviews* 2011; 9: CD008477.
- 16. Shah L, et al. Implementation of a stepped-wedge cluster randomized design in routine public health practice: design and application for a tuberculosis (TB) house-hold contact study in a high burden area of Lima, Peru. BMC Public Health 2015; 15: 587.
- Resch SC, et al. Cost-effectiveness of treating multidrug-resistant tuberculosis. *PLoS Medicine* 2006; 3: e241.
- Suárez PG, et al. Feasibility and cost-effectiveness of standardised second-line drug treatment for chronic tuberculosis patients: a national cohort study in Peru. *Lancet* 2002; 359: 1980–1989.
- 19. World Bank. GNI per capita data (http://data.worldbank.org/indicator/NY.GNP.PCAP.PP.CD).
- Yadav RP, et al. Cost-effectiveness of a tuberculosis active case finding program targeting household and neighborhood contacts in Cambodia. American Journal of Tropical Medicine and Hygiene 2014; 90: 866–872.
- 21. Azman AS, Golub JE, Dowdy DW. How much is tuberculosis screening worth? Estimating the value of active

case finding for tuberculosis in South Africa, China, and India. *BMC Medicine* 2014; **12**: 216.

- 22. Boehme CC, *et al.* Feasibility, diagnostic accuracy, and effectiveness of decentralised use of the Xpert MTB/RIF test for diagnosis of tuberculosis and multidrug resistance: a multicentre implementation study. *Lancet* 2011; **377**: 1495–1505.
- 23. Boehme CC, et al. Rapid molecular detection of tuberculosis and rifampin resistance. *New England Journal* of Medicine 2010; 363: 1005–1015.
- 24. **Pena MR.** NTP Programmatic Operation Data, DISA, Red de San Juan de Lurigancho, 2012 (http://www.redsasjl.gob. pe/index.php?cont=estadistica).
- 25. World Health Organization. Global tuberculosis control, WHO report 2011. World Health Organization: Geneva, 2011.
- 26. Vassall A, *et al.* Rapid diagnosis of tuberculosis with the Xpert MTB/RIF assay in high burden countries: a cost-

effectiveness analysis. *PLoS Medicine* 2011; **8**: e1001120.

- 27. Steingart KR, et al. Fluorescence versus conventional sputum smear microscopy for tuberculosis: a systematic review. *Lancet Infectious Diseases* 2006; 6: 570–581.
- Steingart KR, et al. Xpert[®] MTB/RIF assay for pulmonary tuberculosis and rifampicin resistance in adults. *Cochrane Database of Systematic Reviews* 2014; 1: CD009593.
- 29. **Dalton T**, *et al.* Prevalence of and risk factors for resistance to second-line drugs in people with multidrug-resistant tuberculosis in eight countries: a prospective cohort study. *Lancet* 2012; **380**: 1406–1417.
- Kurbatova EV, et al. Predictors of poor outcomes among patients treated for multidrug-resistant tuberculosis at DOTS-plus projects. *Tuberculosis* 2012; 92: 397–403.
- World Health Organization. Global burden of disease 2004 update: disability weights for diseases and conditions, 2004.