Dawes Review 6: The Impact of Companions on Stellar Evolution

Orsola De Marco^{1,2,4} and Robert G. Izzard³

¹Department of Physics & Astronomy, Macquarie University, Sydney, NSW 2109, Australia

²Astronomy, Astrophysics and Astrophotonics Research Centre, Macquarie University, Sydney, NSW 2109, Australia

³Institute of Astronomy, University of Cambridge, Cambridge, CB3 0HA, UK

⁴Email: orsola.demarco@mq.edu.au

(RECEIVED April 28, 2016; ACCEPTED November 2, 2016)

Abstract

Astrophysicists are increasingly taking into account the effects of orbiting companions on stellar evolution. New discoveries have underlined the role of binary star interactions in a range of astrophysical events, including some that were previously interpreted as being due uniquely to single stellar evolution. We review classical binary phenomena, such as type Ia supernovae, and discuss new phenomena, such as intermediate luminosity transients, gravitational wave-producing double black holes, and the interaction between stars and their planets. Finally, we reassess well-known phenomena, such as luminous blue variables, in light of interpretations that include both single and binary stars. At the same time we contextualise the new discoveries within the framework of binary stellar evolution. The last decade has seen a revival in stellar astrophysics as the complexity of stellar observations is increasingly interpreted with an interplay of single and binary scenarios. The next decade, with the advent of massive projects such as the *Square Kilometre Array*, the *James Webb Space Telescope*, and increasingly sophisticated computational methods, will see the birth of an expanded framework of stellar evolution that will have repercussions in many other areas of astrophysics such as galactic evolution and nucleosynthesis.

Keywords: stars: binaries: close - stars: evolution - ISM: jets and outflows - methods: numerical - surveys

1 INTRODUCTION

Many classes of stars are either known or presumed to be binaries and many astrophysical observations can be explained by interactions in binary or multiple star systems. This said, until recently duplicity was not widely considered in stellar evolution, except to explain certain types of phenomena.

Today, the field of stellar astrophysics is fast evolving. Primarily, time-domain surveys have revealed a plethora of astrophysical events many of which can be reasonably ascribed to binary interactions. These surveys reveal the complexity of binary interactions and also provide sufficient number of high quality observations to sample such diversity. In this way, new events can be classified and some can be related to well-known phenomena for which a satisfactory explanation had never been found. Binary star phenomena are thus linked to outstanding questions in stellar evolution, such as the nature of type Ia, Ib, and Ic supernovae, and hence are of great importance in several areas astrophysics.

Another recent and important discovery is that most mainsequence, massive stars are in multiple systems, with $\sim 70\%$ of them predicted to interact with their companion(s) during their lifetime (e.g., Sana et al. 2012a, Kiminki & Kobulnicky 2012, Kobulnicky et al. 2012, Kobulnicky et al. 2014). This discovery suggests that many massive star phenomena are related to the presence of a binary companion, for example, type Ib and Ic supernovae (Podsiadlowski, Joss, & Hsu, 1992; Smith et al., 2011a) or phenomena such as luminous blue variables (Smith & Tombleson, 2015). Additionally, the recent detection of gravitational waves has confirmed the existence of binary black holes (Abbott et al., 2016d), which are a likely end-product of the most massive binary evolution.

Finally, we now know that planets exist frequently around main-sequence stars. Planets have also been discovered orbiting evolved stars, close enough that an interaction must have taken place. These discoveries open the possibility that interactions between stars and planets may change not only the evolution of the planet or planetary system, but the evolution of the mother star.

The fast-growing corpus of binary interaction observations also allows us to conduct experiments with stellar structure, because companions perturb the star. Examples are the 'heartbeat stars', which are eccentric binaries with intermediate orbital separation. At periastron, the star is 'plucked' like

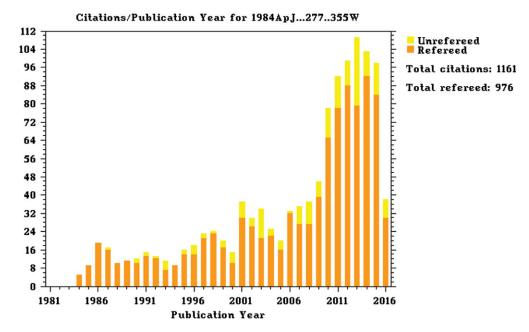


Figure 1. Citations to the seminal paper on the common envelope binary interaction of Webbink (1984). The relative increase, starting in approximately 2006 cannot be explained by the overall increase in the number of astrophysics papers over the same period, demonstrating an increase in interest in this interaction over the last 10 years. *Figure sourced from the Astrophysics Data Service*.

a guitar string and the resulting oscillation spectrum, today studied thanks to high precision observations such as those of *Kepler Space Telescope*, can be used to study the stellar layers below the photosphere (Welsh et al., 2011).

Alongside new observations, creative new methods exist to model binaries. One-dimensional stellar structure and evolution codes such as the new Modules for Experiments in Stellar Astrophysics (MESA) are used to model not just stellar evolution, but binary processes such as accretion. Multidimensional simulations able to model accurately both the stars and the interaction are currently impossible because of the challenge in modelling simultaneously a large range of space and timescales. However, great progress over recent years has been made in 3D hydrodynamics with 3D models of individual stars (e.g., Chiavassa et al. 2011, where important relevant physics is captured) and numerical techniques being refined and developed to be adopted for binary modelling (e.g., Ohlmann et al., 2016a; Quataert et al., 2016). These studies are part of a revival in the field of stellar astrophysics, the start of which may be observed in the increase by over a factor of 10 in citations to seminal binary interaction papers such as that of Webbink (1984, Figure 1), well above the factor of 2.3 increase in the overall volume of astrophysics papers that has been witnessed between 1985 and 2015.

This review is arranged as follows. We start with a summary of the properties of main-sequence binary populations (Section 2), including stars with planetary systems (Section 2.5). In Section 3, we briefly discuss binary pathways and list binary classes. In Section 4, we discuss current and future observational platforms particularly suited to the study of binary phenomena as well as modelling tools used

PASA, 34, e001 (2017) doi:10.1017/pasa.2016.52 to interpret observations and make predictions. We then, in Section 5, emphasise how certain classes of binaries allow us to carry out stellar experiments, whilst in Section 6 we report a range of interesting phenomena, which have been explained by including the effects of interactions between stars or between stars and planets. In Section 7, we discuss the exciting and expanding field of stellar transients, including the newly detected gravitational waves. We conclude in Section 8.

2 MAIN-SEQUENCE BINARY STARS

In this section, we summarise the frequencies of mainsequence binaries as well as their period and mass ratio distributions. For a recent review of stellar multiplicity in pre-main-sequence and main-sequence stars, see Duchêne & Kraus (2013).

The fraction of stars that interact with their companions depends on these frequencies and on the action of tides and mass loss, which can both shorten and lengthen the orbital separation, bringing two stars within each other's influence or allowing them to avoid an interaction altogether. Here, we define the binary fraction to be the fraction of systems that are multiple rather than the companion frequency, which can be larger than unity when there is more than one companion per primary on average.

We use the same naming conventions as Duchêne & Kraus (2013). Massive stars are more massive than about 8 M_{\odot} , intermediate-mass stars have masses from about 1.5 to 5 M_{\odot} (spectral types B5 to F2), Solar-type stars have masses in the approximate range 0.7 to 1.3 M_{\odot} (spectral types F through mid-K), low-mass stars between 0.1 and 0.5 M_{\odot}

(spectral types M0 to M6), and very-low-mass stars and brown dwarfs are less massive than about 0.1 M_{\odot} (spectral types M8 and later).

2.1. The multiplicity fraction of main-sequence stars

Our knowledge of the fraction of massive stars that have companions was considerably revised by the Galactic O-star surveys of Sana et al. (2012a) and Kiminki & Kobulnicky (2012). Sana et al. (2012a) show that the fraction of O stars that have companions that will interact during the lifetime of the O star, i.e. with periods shorter than about 1 500 d, is 71%. Of these, one-third merge. The overall binary fraction is established to be more than 60% in early B stars and in excess of 80% in O stars. There is evidence that the binary fraction in clusters and in the field are similar (Duchêne & Kraus, 2013).

The fraction of intermediate-mass stars in binary systems is substantially lower than for the most massive stars. Amongst the entire group of F2 to B5 type stars, the binary frequency is greater than about 50%, as determined from the Sco-Cen OB association (Kouwenhoven et al., 2005; Fuhrmann & Chini, 2012, 2015).

As shown by Duquennoy & Mayor (1991) and, later, by Raghavan et al. (2010), about $44 \pm 2\%$ of G- and K-type main-sequence stars in the Solar neighbourhood have companions. They point out a low-significance difference of 9% between the immediately sub-Solar $41 \pm 3\%$ (G2–K3) and immediately super-Solar, $50 \pm 4\%$ (F6–G2) primaries.

The binary fractions of low- and very-low-mass stars are $26 \pm 3\%$ and $22 \pm 5\%$, respectively (Duchêne & Kraus, 2013). These stars are not massive enough to evolve off the main sequence within the age of the Universe. They are thus more interesting as companions to more massive stars than as primaries in all but the closest binaries.

2.2. The period distribution of main-sequence binaries

The initial period distribution¹ of massive binaries has a peak at very short periods and declining numbers of larger period binaries out to a period of approximately 3 000 d. Two separate distributions are envisaged, a population of short period binaries (periods shorter than approximately 1 d) and a slowly declining power-law period distribution extending out to 10 000 AU (Sana et al., 2012b).

In intermediate mass stars of spectral type A and B, the initial period distribution lies between that of massive stars, which is a power law, and the longer period, log-normal distributions of Solar-like stars (Duquennoy & Mayor, 1991; Raghavan et al., 2010, see below). Indeed, Kouwenhoven et al. (2005, 2007) found that the observed intermediate

PASA, 34, e001 (2017) doi:10.1017/pasa.2016.52 mass binaries fit equally well a distribution flat in log-period (Öpik's distribution). In fact, alone amongst all binaries, the A-type stars appear to present a double peaked period distribution with a peak below 1 AU and one at about 350 AU (Kouwenhoven et al., 2007; Duchêne & Kraus, 2013), although there is a great deal of uncertainty in these statements.

In Solar-like stars, the distribution is log-normal, peaked at about 10^4 d (Raghavan et al. 2010). This means that relatively few Solar-like binaries interact with their companions compared to more massive stars that are not only in binaries more often, but that have systematically closer companions.

Additional and updated information on the period distribution can be found in Moe & Di Stefano (2016), who have reanalysed all existing binary observations.

2.3. The mass ratio distribution of main-sequence binaries

The more massive the companion relative to the primary, the greater the impact on the primary star once the binary interacts. Hence, the steeper the exponents, γ , of the mass ratio distribution ($f(q) = q^{\gamma}$, where $q = M_2/M_1$ and $M_{1,2}$ are the most and least massive component of the binary, respectively), the more dramatic the interactions in that population of binaries will be.

Equal mass binaries are not favoured in the massive star population (Sana et al., 2012a), nor is there any evidence that the mass ratio distribution is different in wider and closer binaries ($\gamma = -0.1 \pm 0.6$ at log $P \leq 3.5$ and $q \geq 0.1$ and $\gamma = -0.55 \pm 0.13$ when $a \geq 100$ AU). A peak in f(q) at $q \approx$ 0.8 does not point to a separate population of 'twins' (Lucy & Ricco, 1979). A small population of high-mass ratio binaries could be due to mass-transfer during the pre-main-sequence phases.

Intermediate mass stars have a shallow mass-ratio distribution ($\gamma = -0.45 \pm 0.15$) in both compact and wider binaries, although incompleteness remains a problem. Earlier claims that high-mass-ratio systems were favoured also in intermediate-mass stars, no longer seem to hold (Duchêne & Kraus, 2013).

The distribution of mass ratios in Solar-type stars is approximately flat (Raghavan et al. 2010). Duchêne & Kraus (2013) re-fitted the data of Raghavan et al. (2010) and found that longer period binaries ($\log P/d > 5.5$) have a flat mass-ratio distribution ($\gamma = -0.01 \pm 0.03$), whilst closer binaries ($\log P/d \le 5.5$) have a higher incidence of components with similar masses ($\gamma = 1.16 \pm 0.16$). There is a remarkable lack of substellar companions around Solar-type stars (the brown dwarf desert; Marcy, Cochran, & Mayor 2000; Grether & Lineweaver 2006).

The situation is similar in low-mass stars. The mass ratio distribution is flat amongst the wide binaries, with $\gamma = -0.2 \pm 0.3$ amongst systems wider than 5 AU (Duchêne & Kraus, 2013). Binaries closer than 5 AU have $\gamma = 1.9 \pm 1.7$ as determined by fitting the data of the RECONS consortium (Henry et al., 2006). Brown-dwarf companions

¹ By 'initial', we mean the zero-age main sequence. Orbital elements are altered during the pre-main-sequence phase as well as during the main sequence itself. Such changes are interesting in themselves as they pertain to the method of binary formation and the action of tides during the main sequence.

are easier to find around low-mass stars than around Solartype stars. When brown dwarfs are the primaries in binaries, their companions tend to be of similar mass, suggesting a large γ (Burgasser et al., 2006).

Universally, multiplicity surveys are incomplete when $q \lesssim 0.1$. As a result, in binaries with primary masses around 1 M_{\odot} , the limit for detection of a companion is at the star-brown dwarf boundary. With only few brown dwarfs to be found around such stars, this bias may not result in a substantial underestimation of the number of companions around Solar-like stars. However, amongst stars more massive than 10 M_{\odot} , the lack of information on binaries with $q \lesssim 0.1$ means that the frequency of companions with mass as high as approximately 1 M_{\odot} is unknown. If an interaction with a much less massive companion results in a detectable change in the primary's evolution, then we would like to know their numbers so as to account correctly for the frequency of these interactions.

Moe & Di Stefano (2015) describe a handful of B-type stars with a very low-mass, pre-main-sequence companion. From these discoveries, they infer that B-type binaries with extreme mass ratios (q < 0.25) are in binaries only one third of the times of B-type binaries with more comparable masses (q > 0.25) for the same period range. They also conclude that the frequency of close, low-mass companions is a strong function of primary mass. This would render these low-mass companions unimportant to the binary evolution of Solar-type stars, but perhaps very important for more massive primaries as there are more of them.

Additional and updated information on the mass ratio distribution can be found in Moe & Di Stefano (2016), who have reanalysed all existing binary observations.

This question can be extended to whether the interaction with a planetary mass companion would have any effect on the star. For example, would an interaction with Jupiter affect the evolution of the Sun? Planets are present around a substantial fraction of all main-sequence stars. If these planets do alter the evolution of their mother stars, then such interaction must be taken into account in stellar evolution (Section 2.5).

2.4. Orbital eccentricity of main-sequence binaries

Eccentricity is an important parameter in intermediate-mass systems. Recent studies, e.g., Tokovinin & Kiyaeva (2016), suggest the number of stars, N, with a given eccentricity, e, is $dN/de \approx 1.2e + 0.4$, with a slight dependence on orbital separation. Close binaries probably tidally circularise prior to mass transfer by Roche-lobe overflow (Hurley, Tout, & Pols, 2002, see Section 3), but intermediate-period, eccentric binaries may undergo episodic mass transfer, which is as yet poorly understood (Sepinsky et al., 2009; Lajoie & Sills, 2011b). We discuss tidal circularisation further in Section 5.4.

The distribution of the orbital eccentricity does not appear to depend on the mass of a binary system. Interestingly, it seems to be distributed similarly when companions are brown dwarfs or planets, showing that it is likely imparted by dynamical processes rather than star formation. In Section 2.6,

PASA, 34, e001 (2017) doi:10.1017/pasa.2016.52 we dwell further on orbital eccentricity because changes in its value at the hand of a second, wide companion can bring an inner companion, originally in an orbit too wide for interaction, into contact with the evolving primary.

2.5. Star–planet systems

Planets around main-sequence stars interact with the star if the orbital separation decreases or if the star expands to fill its Roche lobe (Section 3), provided that mass loss does not first widen the planetary orbit, reducing any chance of Roche-lobe overflow.

It is not clear how these interactions alter the evolution of the stars (Soker, 1998b; Nelemans & Tauris, 1998; Nordhaus & Blackman, 2006; Staff et al., 2016b). Effects of star–planet interactions may include spinning up of the star (e.g., Carlberg, Majewski, & Arras, 2009), pollution of the stellar envelope with materials from the planets (Sandquist et al., 2002), increase of the mass-loss rate of the star in response to an interaction with the planet, or with its gravitational potential (Bear, Kashi, & Soker, 2011).

No planet has been observed plunging into a star even though such interactions must occur. If planets plunge into their star during its main-sequence phase, it is possible that only limited changes would be observed in the star. The most likely effect is the spin-up of the giant's envelope (Privitera et al., 2016) whilst the enhancement of certain elements such as carbon, iron, or lithium is either modest of difficult to interpret due to various competing effects (Dotter & Chaboyer, 2003; Privitera et al., 2016; Staff et al., 2016b). However, if particularly massive planets plunge into their star after the main sequence, when the stellar envelope is more extended and less gravitationally bound, it is possible that other effects may become observable. To plunge into the star when the star is extended, the planet needs to be at initial orbital separation between two and four times the radius the star has during its giant phases (depending on the strength of tides; e.g., Villaver & Livio 2009, Mustill & Villaver 2012, Madappatt, De Marco, & Villaver 2016). Unfortunately, techniques such as radial velocity variability or microlensing, which have yielded many planets (Sousa et al., 2011), only detect planets out to a few AU. Imaging surveys able to detect high contrast are few and have detected only a handful of planets out to tens of AU (Soummer et al., 2011; Kuzuhara et al., 2013). A handful of planets are also known around giant stars (e.g., Niedzielski et al., 2015), although these surveys are incomplete. As a result, there is no way, yet, to know how often planets orbit stars at distances such that the system will interact during the giant phases of the star.

There is some evidence that star-planet interactions may have taken place. For example, planets have been discovered in close orbits around stars whose precursor was larger than today's orbit. Examples are the two earth-mass planets around KIC 05807616 (Charpinet et al., 2011), which may be the disrupted cores of more massive gas giants (Passy, Mac Low, & De Marco, 2012b). All of these discoveries are indirect and there is a suspicion that at least some of them may be due to phenomena unrelated to the presence of a planet. A particular example is that of planets discovered around binaries that are known to have gone through a common envelope (CE) interaction (see Section 3). In most cases, the (indirect) detections of such planets have either been dismissed (Parsons et al. 2010) or the deduced planets' orbits have been shown to be dynamically unstable, indicating that the observations are more likely to need an alternative explanation (Potter et al. 2011; Hinse et al. 2012; Horner et al. 2013). In other cases, it appears that the planetary interpretation is the only one (e.g., NN Ser; Parsons et al., 2014), but that the planet was formed as a result of the binary interaction rather than at the time of star formation (Beuermann et al., 2011; Veras & Tout, 2012). Second generation planet formation remains an unexplored area of Astrophysics (Bear & Soker, 2014), although we know that it must take place because of the presence of planets around some pulsars (Wolszczan & Frail, 1992).

2.6. Main-sequence triples and higher order multiple stars

The fraction of systems with a tertiary companion can be gauged by subtracting the fraction of multiples from the fraction of companions, whilst assuming that multiple systems comprise only binaries and triple systems. In Table 1 of Duchêne & Kraus (2013), we see that the frequency of triples increases dramatically with primary mass from 0% in late-M stars and brown dwarfs to about half for stars more massive than 1.5 M_{\odot}. Also, the closest binaries have tertiary companions far more often than wider binaries. Solar-type stars in binaries with periods shorter than 3 d have tertiaries in 96% of systems, compared to only 34% in binaries with periods longer than 12 d (Tokovinin et al., 2006).

Such tertiary companions are of interest to stellar evolution because they may act to shorten the orbital period of the inner binary and alter the inner binary eccentricity. This can bring an inner binary initially too wide for an interaction during stellar evolution to within the reach of the expanding primary, therefore increasing the number of interactions in a population. For example, Hamers et al. (2013) find that in 24% of the triple systems they studied with a population synthesis technique, the inner binary, which initially is wide enough to avoid interaction, is hardened enough for mass transfer to start.

Finally, one of the most important reasons why we need to model mass transfer correctly is because it has an impact on the orbital elements, which in turn decide the strength and type of the interaction that follows. Whist analytical work has moved this field a long way (e.g., Sepinsky et al., 2007, 2009, 2010; Dosopoulou & Kalogera, 2016a, 2016b), it is not clear how to implement this information in numerical codes (Staff et al., 2016a; Iaconi et al., 2016). There, small stellar deformation or oscillations due to numerical artefacts translate into strong tidal torques that alter the orbit giving

PASA, 34, e001 (2017) doi:10.1017/pasa.2016.52 reasonable doubt that the orbital evolution (and hence the interaction) is well reproduced.

2.7. Binaries born in cluster environments

One of the fundamental questions of binary star formation is whether the binary frequency, period, mass ratio, and orbital eccentricity distributions are dependent on the birth environment. An obvious check is to compare these quantities for binaries in different clusters and in the field.

This is complicated by the fact that cluster environments, with a range of stellar densities, may alter the binary fraction and other characteristics of the binary population over time in different ways. The binary population thus carries the signature of its environment of birth, but also of the cluster's age. Another caveat is that binaries in the field were born in different clusters that dissipated at different times. Hence, their binary characteristics would be a mix. Clearly, comparing binary populations in clusters and in the field is not easy, as there are many variables that contribute to their appearance, but this should not deter us from trying!

Recently, a thorough study of the binary population in M 35, a young, 180 Myr old cluster (Geller et al., 2010), has revealed that the binary properties that could be probed by their study are similar to those of the binaries known in the field. More specifically, binaries and single stars show no difference in distribution within the cluster, and the binaries are not centrally concentrated. The binary frequency out to period of 10^4 d is $24 \pm 3\%$, consistent with the binary frequency in the field to the same period limits (Duquennoy & Mayor, 1991). This would argue that the field binary population is similar to that of a cluster that did not have time to alter the characteristics of its binaries. It seems also to argue that field binaries were not, on average, altered significantly whilst they inhabited their birth clusters.

In Section 3.3, we discuss how cluster dynamics change the binary population and contribute exotic binary formation.

3 BINARY EVOLUTION AND CLASSES: PATHWAYS AND NOMENCLATURE

A multiple star system has as many sets of stellar parameters—mass, metallicity, etc.—as there are stars in the system. In addition, there are parameters characterising the orbital elements, such as separation, eccentricity, spin alignment (Hut, 1981), or orbital alignment in multiple systems. This large parameter space introduces complexity, particularly when the two or more stars interact, and two relatively similar systems may display quite diverse phenomenology.

Below, we summarise the types of binary interactions. We then compile a list of binary class names. Finally, we discuss how binary interactions play out in clusters, where encounters between stars and binaries are frequent.

Table 1. Common names of classes of binaries and their lik	y interpretation (a '?'	denotes an uncertain interpretation).
---	-------------------------	---------------------------------------

Class name	Interpretation/comment	Reference
W Ursae Majoris	Low-mass (A to K type) contact binaries	Terrell, Gross, & Cooney 2012
Cataclysmic variables	Mass transferring WD+MS stars (novae, dwarf novae, polars [AM Herculis and DQ Herculis stars], etc.)	Warner 2003
AM Canis Venaticorum	Helium-rich, mass transferring WD+MS stars	Nelemans 2005
Algols	The evolved star is less massive than the non-evolved	Budding et al. 2004
	star. Mass donor is stripped to reveal its nitrogen-rich core	
Low-mass X-ray binaries	NS or BH accreting from a low-mass star	Podsiadlowski, Rappaport, & Pfahl 200
High-mass X-ray binaries	NS or BH accreting from a high-mass star	Liu, van Paradijs, & van den Heuvel 20
Sequence E stars	RGB and AGB stars with close companion	Nicholls & Wood 2012
Symbiotic binaries	WD accreting from an RGB or AGB giant	Belczyński et al. 2000, Jorissen 2003
Wolf–Rayet + O binaries	Massive Wolf–Rayet $+$ O star binaries	Gosset et al. 2001
Double degenerates	Often close, hard to understand, key to SN Ia	Nelemans et al. 2005
Blue stragglers	Brighter and bluer than cluster turnoff because of accretion	Bailyn 1995
sdOB and extreme horizontal branch binaries	Stripped cores of RGB stars	Drechsel et al. 2001
Post-CE central stars of PN	CE interaction during the AGB	Miszalski et al. 2009a
Post-AGB binaries	Post-AGB+MS binaries; P~100–1 000 days with circumbinary disks	Van Winckel 2003
FS Canis Majoris	Hot+cool close binaries exhibiting the B[e] phenomenon (?)	Miroshnichenko 2007
Heartbeat stars	$\sim 1-2 M_{\odot}$ MS+MS binaries, short, eccentric orbits. Primary distorted at periastron	Welsh et al. 2011
Chemically peculiar stars		
Barium stars	Single stars that accrete wind from a Ba-rich, AGB companion ($[Fe/H] \sim 0$)	Merle et al. 2016
CH/dwarf C stars	Single stars that accrete wind from a C-rich AGB companion ([Fe/H] ~ -1)	Jorissen et al. 2016
CEMP stars	As CH stars at lower metallicity ([Fe/H] $\lesssim -2)$	Starkenburg et al. 2014
Dutbursts		
Novae	Detonation on WD surface after accretion	Bode & Evans 2012
Dwarf novae	State change of accretion disk around WD in WD+MS close binary	Osaki 1996
Symbiotic novae	Symbiotic binaries undergoing outbursts	Mikolajewska 2010
Type Ia supernova	WD+WD merger or WD accreting from non-degenerate star	Maoz, Mannucci, & Nelemans 2014
Luminous blue variables	Massive stars, often binary e.g., η Carinae, with outbursts, some maybe mergers	Smith et al. 2011c
Gap transients	Outburst brightness between novae and supernovae	Kasliwal 2012
Long gamma-ray bursts	Tidally locked binaries (?)	Detmers et al. 2008
Short gamma-ray bursts	NS+NS binary merger	Berger 2014
Single (merged), or apparently single binaries		
V 838 Mon, V1309 Scorpii	Stars observed in the process of merging (?)	Tylenda et al. 2011b
FK Comae stars	Rapidly rotating red giants, presumably merged	Eggen & Iben 1989
R-type carbon stars	C-rich red giant, merged with WD	Izzard, Jeffery, & Lattanzio 2007
R Coronae Borealis stars	Merger of a He and a CO WD	Zhang et al. 2014
Magnetic WDs	Dynamo induced by binary merger	Briggs et al. 2015

Legend: MS = main sequence; WD = white dwarf; NS = neutron star; BH = black hole; CE = common envelope; SN = supernova; sdOB = subdwarf O or B; CEMP = carbon enhanced metal poor.

3.1. Types of binary mass transfer

Binary classes can be best understood by thinking about the possible range of interactions that take place between two stars. The mass stored in a star is layered on equipotential surfaces. Stars remain spherical when they are small and compact, but as they age and expand their surfaces become distorted by the gravity of their companion star and by rotation which can be enhanced by tidal interactions with a companion. Distorted stars can sometimes be observed as 'ellipsoidal

PASA, 34, e001 (2017) doi:10.1017/pasa.2016.52 variables' (e.g., the sequence E stars; Nicholls & Wood 2012, see Table 1 and Figure 2).

A special equipotential surface, called the Roche surface or Roche lobe, is shared between the two stars in a binary system. When one star expands beyond its Roche lobe, or the Roche surface shrinks into the star by loss of orbital angular momentum, any mass lying above the Roche surface can flow from one star to the other (Pringle & Wade 1985). This process is called *Roche-lobe overflow*.

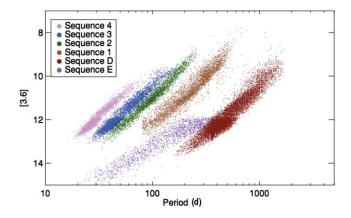


Figure 2. Period-luminosity diagram for evolved stars in the Large Magellanic Cloud. Sequence 1 consists of stars pulsating in the fundamental mode, whilst sequences 2 to 4 are higher order pulsational modes. Sequence E (Section 3.1; Table 1) stars are ellipsoidal binary systems, where a close companion distorts the giant primary star. The mechanism responsible for the variation on sequence D is not known. *Credit: image adapted from figure 1 of Riebel et al. (2010)*.

The mass transfer naming convention is based on when, during its evolution, a star fills its Roche lobe. If mass transfer occurs during the core hydrogen burning phase of the donor, i.e. on the main sequence, it is called *case A* mass transfer. Alternatively, if mass transfer takes place whilst the donor is burning hydrogen in a shell, i.e. on the first or red giant branch (RGB), it is called *case B*. After helium ignition, e.g. on the asymptotic giant branch (AGB), mass transfer is referred to as *case C*.

Material that overflows can all be accreted by the companion, in which case the mass transfer is *conservative*. Alternatively, mass can be part accreted and part lost, a process called *non-conservative* mass transfer. If the accretor gains enough mass, the mass ratio can invert, with the originally more massive primary becoming the least massive and dimmer star. Such systems are known as Algols, named after the prototype for the class (β Persei, Table 1). The post masstransfer distribution of Algol binary properties, such as orbital periods, is an important test of mass transfer efficiency (van Rensbergen et al., 2011, Section 4.2.1).

The evolutionary fate of a binary system depends crucially on whether the binary orbit shrinks or expands as a result of Roche-lobe overflow (Soberman, Phinney, & van den Heuvel, 1997) and the response of the accreting star. When RGB or AGB stars expand and overflow their Roche lobe, they transfer mass to their companion (*cases B* and *C* mass transfer, respectively). If the accretor cannot accommodate the mass transferred to it, it too may fill its Roche lobe and a CE may form around the system (Section 4.2.2). A dynamical in-spiral phase follows, which typically results in a merger, or in the ejection of the CE and the emergence of a close binary, such as a sub-dwarf O or B binary, or the central star of a planetary nebula (Paczynski, 1976; Ivanova et al., 2013, Table 1; Section 6.3).

PASA, 34, e001 (2017) doi:10.1017/pasa.2016.52 Mass transferred from one star to another carries angular momentum. Only about 10% of a star's mass has to be accreted to spin the star to its break up rotation rate when it can accrete no more (Packet, 1981). A combination of tidal interaction and wind mass loss can prevent a star from spinning this fast and allow it to accrete (de Mink et al., 2014). The excess angular momentum is transferred to the orbit by tides or lost in a wind. Tides also allow close systems, which undergo significant mass loss, to have rapidly spinning stars even until their death as supernovae and potential gamma-ray bursts (Izzard, Ramirez-Ruiz, & Tout, 2004; Detmers et al., 2008).

Magnetic fields are likely to alter the accretion pattern between two stars in at least some cases, particularly if the accretion is onto an evolved star, such as a white dwarf (WD) or a neutron star. The most well-known and extreme example is perhaps offered by 'polars' (Cropper, 1990, Table 1), where a highly magnetic WD (the record holder, AN Ursae Majoris, has a field of 2.3×10^8 G) is accreting from a main-sequence companion. The accretion stream is channelled from the inner parts of the disk into the poles of the WD by the magnetic field or even directly onto the WD without the mediation of an accretion disk in the more extreme polars. Even more extreme are neutron stars accreting in high-mass X-ray binaries that have magnetic fields in the range 10^{11-13} G (e.g., Jaisawal & Naik, 2015).

Finally, a new type of Roche-lobe overflow has been recently added to the nomenclature: *wind* Roche-lobe overflow. In these binaries, the wind of the donor, for example, a masslosing AGB star, has a velocity within a small range of values from the value of the escape velocity at the Roche surface of the donor. In such cases, even if the donor is not filling its Roche lobe, its wind naturally flows through the inner Lagrangian point and onto the accretor. This scenario was investigated by Mohamed & Podsiadlowski (2007) in order to explain the peculiar observations of the AGB star Mira that is clearly transferring mass to a companion despite an orbital separation so large that Mira cannot be possibly filling its Roche lobe (Mohamed & Podsiadlowski, 2012).

3.2. A list of binary classes

Binary class nomenclature has arisen over the centuries in response to a range of binary discoveries achieved with a variety of observational techniques. Names have been coined for binaries discovered with a particular technique (e.g., radial velocity binaries), even when the systems detected are clearly a heterogeneous group from an evolutionary standpoint. As the wealth of binary interaction types started to emerge, classes that tried to divide the types of interactions emerged. According to the still oft-used Kopal (1955) classification, binaries can be *detached* when neither star fills its Roche lobe, *semi-detached* when one star fills its Roche lobe. Eventually, names emerged that collected objects thought to have evolved similarly (e.g., novae). This means that a given

binary could be classified in more than one way (e.g., dwarf novae are semi-detached binaries).

In Table 1, we present a list of binary class names that have been used in the literature, alongside their current, best interpretation. We make no claim to completeness, nor do we dwell on each of these classes and on the subtleties of their interpretation. It is worth noting that a good classification system is one that is based purely on observed characteristics rather than interpretation. In Table 1, Sequence E stars are such an example. They appear on a specific locus of the period-luminosity diagram of Large Magellanic Cloud variables (Figure 2), something that will remain the case, irrespective of the interpretation we give them. On the other hand, binaries are too diverse a group of objects to enforce strict classification rules. Some objects will be grouped by virtue of being interpreted as having a common evolutionary origin based on a whole range of disparate observations, even if that interpretation may turn out to be incorrect later on.

3.3. Binary stars that evolve in clusters

Data on the binary populations of young clusters, such as those discussed in Section 2.7, are fundamental for choosing realistic initial conditions for N-body simulations of clusters. These allow us to determine the evolution of the binary properties in those environments to understand older cluster observations and to probe evolutionary channels for a range of compact cluster binaries, including the formation of cluster specific binaries such as certain types of blue straggler stars (Section 3.2). The binary population also affects cluster dynamics and cluster observables in general, such as the width of the main sequence in colour-magnitude diagrams.

Data on the binary properties of the young cluster M 35 have been adopted by Geller, Hurley, & Mathieu (2013) as input to their N-body model of the much older cluster N 188 (7 Gyr; Meibom et al. 2009), under the assumption that the binary characteristics of N 188 when it was young were the same as those of M 35. This study has revealed a wealth of information regarding the way in which the cluster is environment alters the binary population and, conversely, how the binary population alters the overall cluster properties.

The cluster binaries of N 188 are segregated in the centre of the cluster both in observations (Geller et al., 2008) and simulations. The binary frequency was chosen to be 27% ($P < 10^4$ d) at the start of the simulation, in line with 24% determined from observations of the young cluster M 35. This is extended in period to a total binary fraction of ~60%, which reduces to 53% within the first 50 Myr of the simulated cluster life. By 7 Gyr, the binary frequency is 33.5±2.8%, only slightly larger than at the start and in line with observations of N 188 (29 ± 3%; Geller & Mathieu 2012). Twins, binaries with mass ratio close to unity, are not input into the simulations nor are they produced dynamically, pointing to the formation of twins being a process of star formation. The main-sequence binaries largely maintain their characteristics throughout the 7 Gyr of cluster evolution (84% of the solar

PASA, 34, e001 (2017) doi:10.1017/pasa.2016.52 type binaries do not change their characteristics), although wider binaries (period longer than $\sim 10^{6.5}$ d) see their eccentricities increase over time. This may increase the number of binary interactions where the inner binary is perturbed by a tertiary in an eccentric orbit (Section 2.6).

Finally, the number of blue straggler stars in NGC 188 is much larger than the number of blue stragglers predicted by the N-body models of Geller et al. (2013). The models predict that almost all blue stragglers in the cluster derive from stellar collisions. The models also predict too many WDmain sequence binaries with circularised orbits, but with periods longer than the tidal circularisation period. It is therefore thought that a different criterion should be chosen in the models so as to have fewer CE interactions that form WD-main sequence binaries, and more stable mass transfer interactions that would generate more mass-transfer blue stragglers. This could be a solution to both discrepancies between model and observations. Ultimately, we need a better description of mass transfer to inform population synthesis models of which binaries enter a CE phase and which do not (Sections 3.1 and 4.2.1).

4 THE BINARY STAR TOOLKIT

A few observational tools have been, or are at present, particularly useful to binary star observers. The radial velocity technique exploiting high resolution spectrographs such as the *Fiber-fed Extended Range Optical Spectrograph* (FAROS) (e.g., Setiawan et al., 2004) has been and will always be a tool of choice in studying binaries (and planets). Alongside this workhorse a host of new techniques and telescopes have been developed that present new types of evidence (Section 4.1).

As for models, we distinguish modelling codes and techniques into two categories which can function in unison. The first class numerically solves equations that describe the stars either hydrostatically or hydrodynamically. Individual binary systems are modelled over time and parameters such as the evolution of radius or luminosity, mass transfer rate, masses, and kinematics of forming disks or jets are output. The second class includes population synthesis models. These can be more or less complex but all aim to model population characteristics such as distributions of masses, luminosity functions, or outburst rates. We briefly review some of these tools below (Section 4.2).

4.1. The toolkit: observations and observatories

The Atacama Large Millimetre Array (ALMA), with its exquisite sensitivity and excellent spatial resolution, has resolved binary features such as spirals in giant star outflows caused by orbiting companions (Maercker et al., 2012, Figure 3). It also allows us to characterise further, and lend corroborating evidence to the phenomenon of wind Rochelobe overflow (Section 3, also Vlemmings et al. 2015). Large Keplerian disks around stars can be used to infer a binary past (e.g., Bujarrabal et al., 2013) even when a binary companion

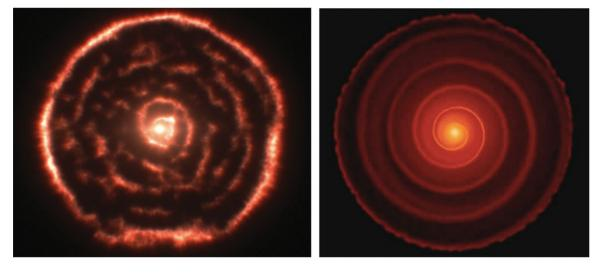


Figure 3. Left panel: ALMA (Section 4.1) observation of the AGB giant R Sculptoris (Maercker et al., 2012). *Credit: ALMA Observatory*. Right panel: SPH hydrodynamic simulation of the system; the spiral wave requires a binary companion with a period of 445 yr sculpting the mass lost from the star. *Credit: Shazreen Mohamed, SAAO*.

is not seen. Finally, the detection of magnetic fields strengths and geometries in giant stars (e.g., Pérez-Sánchez & Vlemmings, 2013) is a fundamental step to understand how they are generated and the interplay between duplicity and magnetic fields (Nordhaus & Blackman, 2006; Nordhaus, Blackman, & Frank, 2007).

Optical and near infrared interferometry has been particularly successful in the study of binaries. The *Center for High Angular Resolution Astronomy* (CHARA) Array, for example, resolved the orbit of double-lined spectroscopic binary 12 Persei (Bagnuolo et al., 2006), allowing precise mass estimates that can later be used as calibrators of other systems. It was also used to resolve the inner orbit in hierarchical triples, including Algol systems (O'Brien et al., 2011; Baron et al., 2012), and even succeeded in resolving massive Wolf–Rayet (WR) type binaries (Richardson et al., 2016).

Interferometry carried out with the Very Large Telescope Interferometer (VLTI) was the one to resolve disks around post-AGB stars (Deroo et al., 2006, Section 4.2.2), not to mention a host of disks and tori nested inside the cores of pre-planetary nebulae (PNe) (e.g., Chesneau et al., 2007) or in newly exploded stars thought to be the product of a merger (e.g., Chesneau et al., 2014, Section 7). Today, thanks to Spectro-Polarimetric High-contrast Exoplanet REsearch, SPHERE, detailed observations are being taken of AGB systems such as LB Pup where a (presumed) binary causes a bipolar outflow (Kervella et al., 2015).

Also of note is the *Kepler Space Telescope* that stared at a small patch of sky reaching micro-magnitude variability detections. *Kepler* has had a tremendous impact on the characterisation of binaries. A large new catalogue of assorted eclipsing binaries was compiled (Prša et al., 2011), subtle, rare, or previously unseen phenomena, like the heartbeat stars were discovered (Section 5.2), rotation rates were measured in post-CE WDs (Hermes et al., 2015) or in single WDs rotat-

PASA, 34, e001 (2017) doi:10.1017/pasa.2016.52 ing so fast that they must be the product of mergers (Handler et al., 2013), the phenomenon of Doppler beaming was detected in close compact binary systems including some double degenerates (e.g., van Kerkwijk et al., 2010; De Marco et al., 2015). Finally, speckle interferometry has been useful to map a variety of binary stars, including the dusty environments of WR-O star binaries (Section 6.4.1).

Surveys capable of observing short-timescale, transient sources in great detail form a pillar of 21st century astronomy and directly affect binary star observations. These surveys observe in wavelengths from radio to gamma rays and hence probe objects in exquisite detail. They serve as earlytime alert mechanisms for deep, multi-wavelength follow-up observations. Many binary star phenomena are directly accessible to these surveys, such as gamma-ray bursts, novae, stellar mergers, tidal disruptions, supernovae and, of course, gravitational waves, as will be discussed in Section 7.

4.2. The toolkit: modelling techniques and codes

4.2.1. Modelling binary interactions

Modelling a single star is a complex task, despite the fact that, by and large, the evolution of a single star is determined only by its mass, composition and rotation rate. With some reasonably well-justified simplifications, such as the assumption of spherical symmetry, hydrostatic equilibrium and the mixing length theory for convection, stellar evolution is tractable on reasonable timescales and a range of 1D stellar evolutionary codes exists. Ideally, binary interactions should be modelled in 3D, where both stars are modelled with the same accuracy as in 1D and where the interaction is tracked by solving the Euler equation using self-gravity, full radiation transport and magnetic fields. Such complexity is at the moment beyond the realm of possibility, because of the vast range of time and

Name	Reference	Special features	
Detailed binary stellar	evolution codes		
STARS ^a	Stancliffe & Eldridge 2009	Semi-Lagrangian mesh, nucleosynthesis and structure solved simultaneously, Eggleton's tides	
TWIN ^a	Glebbeek, Pols, & Hurley 2008	Same as above	
BS ^a	Stancliffe & Eldridge 2009	Same as above	
ROSE ^a	Potter, Chitre, & Tout 2012	Rotation, magnetic fields	
MESA	Paxton et al. 2015	Open source, community driven	
BEC^{b}	Yoon, Woosley, & Langer 2010	Rotation, magnetic fields, tides	
BINSTAR ^b	Siess et al. 2013	s-process, eccentric orbits, tides	
_ b	Podsiadlowski et al. 2010	X-ray binaries, common envelopes, mergers	
PNS ^c	De Donder & Vanbeveren 2004	Stellar population grids	
_	Benvenuto & De Vito 2004	Simultaneous solver, nucleosynthesis Formation of helium WDs	
Synthetic binary stellar	evolution codes		
BSE ^d	Hurley et al. 2002	Open clusters (in N-BODY6)	
BINARY_C ^d	Izzard et al. 2009	Nucleosynthesis and TP-AGB, API, community driven	
STARTRACK ^d	Belczynski et al. 2007	Massive binaries, black holes; low-mass binaries, type Ia supernovae	
BISEPS ^d	Willems & Kolb 2002, 2004		
SEBA ^e	Toonen & Nelemans 2013	SNeIa, common envelope evolution	
IBIS	Tutukov & Yungelson 1996		
SCENARIO MACHINE	Lipunov et al. 2009	Massive binaries	
Hyhrid hinary stellar ey	volution codes and hydrodynamics		
-	Chen et al. 2014	BSE + MESA hybrid code	
AMUSE	Portegies Zwart et al. 2009	 TWIN + 3D SPH^g (FI; Pelupessy, Jänes, & Portegies Zwart 2012) - N-body (HUANO; Pelupessy 2005) 	
Hydrodynamic codes			
DJEHUTY	Bazán et al. 2003	Arbitrary Lagrangian-Eulerian code used for stars in 3D	
CO ⁵ BOLD	Freytag et al. 2002	Grid code used for stars in 3D	
	Woodward, Porter, & Jacobs 2003	Grid code used for stars in 3D (Herwig et al., 2014)	
FLASH	Fryxell et al. 2000	Grid AMR ^{f} code adapted for CE interactions by Ricker & Taam (2008)	
ENZO	Bryan et al. 2014	Grid AMR ^f code adapted for CE interactions	
	-	by Passy et al. (2012a)	
SNSPH	Fryer, Rockefeller, & Warren 2006	SPH ^{g} code adapted for CE interactions	
	• • • • • • • • • • • • • • • • • • • •	by Passy et al. (2012a)	
_	Lajoie & Sills 2011a	SPH g code based on Bate (1995), adapted for eccentric	
		mass transfer interactions	
STARSMASHER	Lombardi et al. 2011	SPH ^g code adapted for CE interactions	
		(e.g., Nandez et al. 2015)	
PHANTOM	Lodato & Price 2010	SPH ^g code adapted for CE interactions	
		by Iaconi et al. (2016)	
AREPO	Springel 2010	Moving mesh code adapted for CE interactions	
	-	(e.g., Ohlmann et al. 2016a)	
GADGET	Springel et al. 2005	SPH ^g code adapted for binary interactions	
		by Mohamed, Mackey, & Langer (2012)	
MPI-AMRVAC	Porth et al. 2014	Grid AMR^f code for wind-wind interactions	
		(e.g., Hendrix et al. 2016)	

Table 2. A list of some of the major computational programmes used in the study of binary evolution.

Code family: ^{*a*}Eggleton 1971, ^{*b*}Kippenhahn, Weigert, & Hofmeister 1967, ^{*c*}Paczynski, ^{*d*}BSE/SSE, ^{*e*}SEBA/SSE. ^{*f*}AMR = adaptive mesh refinement; ^{*g*}SPH = smooth particle hydrodynamics.

size-scales that needs to be resolved. Some of the codes and code families have been listed in Table 2.

Single star models using 3D hydrodynamic codes. Parts of (single) stars can be modelled in 3D, for example, to model convective and rotational mixing (Meakin & Arnett, 2007; Cristini et al., 2015). Full 3D hydrodynamical models of stars have been constructed with the DJEHUTY code at Livermore (Bazán et al., 2003), but they are extremely computationally intensive. 2D, hydrostatic stellar evolution is also starting to

be explored as a natural stepping stone to full 3D modelling (Espinosa Lara & Rieutord, 2013). Convection in giant stars was studied using 3D models by Meakin & Arnett (2007) and more recently by Chiavassa et al. (2011) with CO^5BOLD (Freytag, Steffen, & Dorch, 2002) at relatively low resolution, but high enough for a meaningful comparison with VLTI observations of Wittkowski et al. (2016). This revealed the size of the modelled convection plumes to be approximately correct. Herwig et al. (2014) modelled hydrogen entrainment

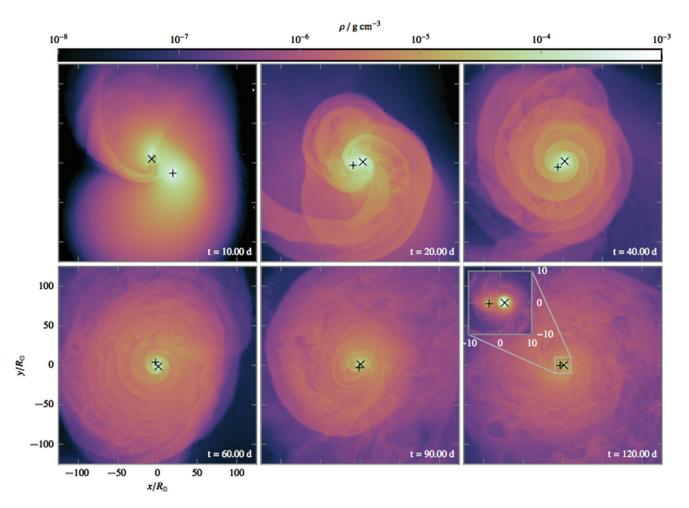


Figure 4. A series of density slices at six different times along the orbital plane during a 3D, hydrodynamic simulations of a common envelope in-spiral (Section 4.2.2) of a 1-M_{\odot} companion in the envelope of a 2-M_{\odot} RGB star. The X marks the position of the companion, the plus symbol marks the position of the RGB star's core. The insert shows a central region of approximately 20 R_{\odot}. The colour scale ranges between 10⁻⁶ and 10⁻³ g cm⁻³. *Credit: image adapted from Figure 3 of Ohlmann et al.* (2016a).

in giant stars in 3D revealing the need for 3D to model AGB thermal pulse nucleosynthesis.

Binary interaction models using 1D implicit codes. 1D stellar evolution codes are used to model binary interactions, with binary phenomena such as accretion accounted for after parameters such as the orbital separation and accretion rates are calculated analytically, or guided by separate simulations with 3D codes (see below). Many such codes exist, of which there are a few families. The Eggleton codes are based on the single-star code of Eggleton (1972). Unique features include a non-Lagrangian moving mesh, which reduces the computational time involved in converging a stellar model, with the inclusion of some unwanted numerical diffusion. Modern versions of this code include TWIN (Glebbeek et al., 2008), STARS, and BS (Stancliffe & Glebbeek, 2008). All include mass transfer and tidal interactions, with the most modern version of BS also including magnetic field generation (Potter et al., 2012).

Another commonly used binary star code is based on the original Kippenhahn code, exemplified by the *Bonn Evolu*-

PASA, 34, e001 (2017) doi:10.1017/pasa.2016.52 *tionary Code* (BEC, Heger, Langer, & Woosley 2000; Yoon et al. 2010). This includes parameterised rotational mixing, magnetic fields, mass transfer, and tidal interactions. The BINSTAR code of the (French-speaking) Brussels group (Siess et al., 2013) also derives from this original code base, although it has been updated to include, for example, the physics of mass transfer in eccentric systems (Davis, Siess, & Deschamps, 2013). The Flemish-speaking Brussels group also has a binary star code, called the *Population number synthesis* (PNS; De Donder & Vanbeveren 2004), which it uses for both detailed evolution and population synthesis (Section 4.2.3).

The newest addition to the selection of binary star codes is that of the MESA group (Paxton et al., 2015). This combines the widely used MESA single-star code with binary star physics. Amongst its advantages, MESA was designed from the beginning by a software engineer, so it is relatively easy to use and develop.

Binary interaction models using 3D hydrodynamic codes. Hydrodynamic models of binary interactions do exist, but they must make a number of simplifying assumptions and be guided by analytical considerations, in particular, if they include self gravity of the gas, something that will make simulations much slower. They represent the stars as simple hot spheres of gas in hydrostatic equilibrium. Example simulations are those of Lajoie & Sills (2011b) who modelled eccentric interactions between main-sequence stars, deriving parameters such as the time of maximum mass transfer rate compared to the time of periastron passage. These models can be compared with analytical models of this phase such as those of Sepinsky et al. (2009). The WD-WD merger simulations of Staff et al. (2012) carried out to simulate the formation of R Coronae Borealis stars from which merger temperatures and timescales can be interfaced with 1D stellar structure models to determine the nucleosynthetic signature of these mergers (Menon et al., 2013).

A different class of binary interactions can be modelled without using self gravity of the gas, but where a gravitational field is imposed, such as that produced by an object embedded in the gas. Wind-wind collision models have been performed over the decades to understand all kind of phenomena associated with single stars (e.g., in PNe; García-Segura et al. 1999). Similar techniques can be adopted in the study of wind-wind collisions in binary systems such as for example, the collision between the wind of a WR star and that of an O star companion, as we describe in detail in Section 6.4.1. Hendrix et al. (2016) listed the history of such models starting with the models of Stevens, Blondin, & Pollock (1992) and ending with those of Bosch-Ramon, Barkov, & Perucho (2015). They also presented a model of the pinwheel nebula WR98a carried out with the code MPI-AMRVAC (Porth et al., 2014). These models aim to study the wind interaction region as accurately as possible to understand how dust forms. Pinwheel nebulae are chief dust producers, despite the relatively hostile environments and understanding these interactions contributes to the larger understanding of the dust budget of the Universe. However, these simulations are not aimed at understanding the evolution of the binary per se, although without doubt such systems will have quite an interesting life as both the stars are due to explode as core collapse supernovae at some point.

Somewhat similarly, the simulations of Booth, Mohamed, & Podsiadlowski (2016) using the SPH code GADGET (Springel et al., 2005) in the adaptation of Mohamed et al. (2012) were used to study the circumstellar environments of symbiotic novae (WDs accreting from giant stars' winds; Table 1). Such systems can in principle be progenitors of type Ia supernovae and their circumstellar environment could cause observed absorption line variability first observed in supernova type Ia 2006X (Patat et al., 2007). The same code was used to simulate spiral shocks imprinted by a wide binary companion in a long orbit with an AGB star, as seen by ALMA in Section 4.1, see also Figure 3 (for a similar approach, see also the work of Kim & Taam (2012)).

A creative technique is that of using a range of different codes as well as analytical approximations in unison.

PASA, 34, e001 (2017) doi:10.1017/pasa.2016.52 An example is the work of de Vries, Portegies Zwart, & Figueira (2014), who modelled a tertiary star in a triple system overflowing its Roche lobe and transferring mass to the compact binary in orbit around it. To do so, they used 1D stellar structure codes, a 3D hydrodynamics code and an N-body integrator handled via the *Astrophysical Multipurpose Software Environment* (AMUSE; Portegies Zwart et al., 2009).

4.2.2. 3D hydrodynamic models of the important common envelope binary interaction

CE interactions deserve a special mention. The idea of the CE interaction was put forth by Paczynski (1976, who credits other authors for the original idea, such as Webbink (1975) and a private communication by J. Ostriker, amongst others) to explain the binary V 471 Tau, a pre-cataclysmic variable with an orbital separation much smaller than the presumed radius of the progenitor of the WD primary. Many classes of objects are in a similar situation, including cataclysmic variables, low- and high-mass X-ray binaries and the progenitor of many classes of stellar mergers such as type Ia supernovae, neutron star and black hole mergers. For a recent review on the CE interaction, see Ivanova et al. (2013). See also Iben & Livio (1993), Livio & Soker (1988) and Taam & Sandquist (2000).

Our understanding of the interaction is partial and at the moment we cannot predict the relationship between pre-CE and post-CE populations. There have been many papers that have emphasised the issues arising from this problem such as that of Dominik et al. (2012) who analysed the impact of the uncertainties on the CE phase on the predicted merger rates of WDs, neutron stars and black holes, or the work of Toonen & Nelemans (2013) who analysed the impact of different CE prescriptions on the characteristics of post-CE binaries in general.

One of the main issues is our ignorance of the efficiency of the energy transfer between the orbit and the envelope of the primary. In fact this problem is even more complicated by realising that the orbital energy is not the only source of energy potentially available and other sources, such as recombination energy, can be unlocked by the interaction. Ultimately this efficiency parameter has been used as a single number, sometime alongside a second parameter that changes depending on the specific structure of the primary. Sometime a second efficiency factor is used in combination with sources of energy other than orbital energy (Han, Podsiadlowski, & Eggleton, 1995). Studies aiming at finding what the efficiency of the CE might be have used known post-CE systems for which the pre-CE configuration could be reconstructed (e.g., Zorotovic et al., 2010; De Marco et al., 2011) or have used population synthesis codes with different CE efficiency prescriptions in the hope of using population constraints to constrain the efficiency (e.g., Politano & Weiler, 2007).

Another technique to study the CE phase is 3D hydrodynamic simulations and early work includes the simulations of Yorke, Bodenheimer, & Taam (1995), Terman & Taam (1996), Sandquist et al. (1998), and Sandquist, Taam, & Burkert (2000). The dynamical phase of the in-spiral takes place over a short dynamical timescale (hundreds of days). The envelope is lifted away from the binary and the orbital distance stabilises. However, only a small fraction of the envelope is typically ejected. The CE efficiency parameter values calculated by these simulations are not quite the same as those needed by population synthesis because the envelope is not ejected and because there can be no inefficiency due to radiation as the codes are adiabatic.

The number of models of the CE phase has increased in the recent years, but they are still far from being predictive (e.g., Ricker & Taam, 2008; Passy et al., 2012a; Ricker & Taam, 2012; Ohlmann et al., 2016a; Staff et al., 2016a; Ohlmann et al., 2016b; Iaconi et al., 2016). The main issue is that the dynamical in-spiral phase is unable to eject the envelope in most models, which leaves the question of whether evolution after the dynamical in-spiral phase holds the key to the final configuration of the binary (Ivanova et al., 2013). The phase following the fast in-spiral takes place over a longer, thermal timescale and is very difficult to model within the same simulation that models the faster, dynamical in-spiral (Kuruwita, Staff, & De Marco, 2016; Ivanova & Nandez, 2016).

Recently, the inclusion of recombination energy in the energetics of the dynamical interaction has enabled a set of simulations to unbind the entire envelope (Nandez, Ivanova, & Lombardi, 2015; Nandez & Ivanova, 2016). The main question is how much of this energy is available to eject the envelope instead of being radiated away. The main argument for the energy availability is that the hydrogen and even more so the helium recombination fronts form deep within the star when the envelope starts expanding and cooling. Even if the optical depth decreases in front of the recombination front, it is argued that it is unlikely that all of the recombination energy would leak out. This seems a valid argument, but an actual test of the fraction of recombination energy that leaks away will have to await a full radiation transport treatment in the codes.

It has also been suggested that the formation of jets takes place during the CE (Soker, 2004a; Nordhaus & Blackman, 2006) and that this may aid in ejecting the envelope. It is likely that this can happen, but it is not obvious that it would happen under all circumstances. Even the relatively homogeneous group of post-CE PNe displays jets only in a minority of cases. When we do see jets in post-CE PNe, their kinematics can be compared with the kinematics of the bulk of the planetary nebula, which is assumed to be the ejected CE, from which we deduce that jets can be ejected immediately preceding or immediately following the CE ejection (Tocknell, De Marco, & Wardle, 2014). Given the uncertainties one could argue that jets could be launched also during the dynamical in-spiral in some cases. However, given the current uncertainties on the theory of jet launching (Section 5.1) it is far from clear when and how these jets would form. Were they to form, however, it is likely that they would play a major

PASA, 34, e001 (2017) doi:10.1017/pasa.2016.52 role in the dynamics and energetics of the CE ejection (Soker, 2004b).

Although many uncertainties surround the CE phase, we assume that a fast phase of dynamical in-spiral does indeed take place, possibly preceded and followed by much longer phases. It is likely that a tidal phase takes place before the in-spiral leading up to the moment of Roche lobe contact and it is also likely that a post-in-fall phase follows, on a longer thermal timescale, regulated by thermal adjustments of the star(s) as well as possibly by some envelope infall (Kuruwita et al., 2016).

There is, however, a class of binaries that contradicts the belief that a fast in-spiral always leaves behind a close binary or a merger. Some post-AGB stars have main-sequence companions in orbits with periods between ~ 100 and $\sim 2\ 000$ d (see Table 1 Van Winckel, 2003; Van Winckel et al., 2009). The binaries with the shortest periods have circular orbits, whilst the longer period binaries can have quite eccentric orbits. The shortest period binaries must have gone through a CE phase, which did not lead to a dramatic in-spiral. Suggestions such as the 'grazing CE' idea of Soker (2015) rely on a series of mechanisms working in unison, such as high accretion rates onto the companion, accompanied by a jet production that can remove mass and energy early on. It remains to be seen whether they can operate in these cases. For the time being, we know that these objects have circumbinary tori but usually no visible nebula with the exception of one system, the Red Rectangle (Van Winckel, 2014).

The ultimate goal of CE simulations is to predict the parameters of post-CE binaries and mergers as a function of pre-CE binary parameters. Such predictions can be then parameterised for the use of population synthesis codes, which interpret the bulk characteristics of entire populations (Section 4.2.3). An attempt at such parameterisation was carried out by Ivanova & Nandez (2016), but their computational efforts need further verification steps before they can be generally adopted.

4.2.3. Modelling binary populations

The binary star parameter space is much larger than that of single stars. This has led to binary star modelling taking two directions. Either a full, detailed binary stellar evolution code is used to model few stars (Section 4.2.1), or a simplified synthetic code covers a larger parameter space with more stars. Both techniques are called population synthesis, which should not be confused with the related field of population synthesis of integrated spectra from unresolved stellar populations.

The detailed model approach uses the binary codes described earlier (Section 4.2.1). The Brussels code PNS, for example, performs population syntheses by interpolating on a grid of detailed binary star models (de Donder, Vanbeveren, & van Bever, 1997). Internal stellar structure is thus known, and the models are those of true binary stars. The code used by, e.g., Han et al. (2002), also interpolates on a grid of pre-calculated detailed models (Han et al., 1995). The BPASS model set (Eldridge, Izzard, & Tout 2008; Stanway, Eldridge, & Becker 2016), calculated with the STARS code, has been used to model many aspects of binary stars such as individual binary stars, supernova progenitors, and spectra of high-redshift galaxies.

The synthetic approach is much faster but less accurate. There are a few rapid synthetic binary population codes: The most prominent are BSE and SEBA. Both are based on the *Single-Star Evolution* code (SSE; Hurley, Pols, & Tout, 2000), which is based on detailed single-star models (Pols et al., 1998). Fitting functions approximate the stellar radius, luminosity, core mass, and other parameters as a function of time. Binary star evolution is added to include mass transfer, CE evolution, tidal interactions, magnetic braking, and stripped objects such as helium stars and WD.

The BSE code is available for download and it is embedded in NBODY6 (Aarseth, 2003). The BINARY_C code (Izzard et al., 2004, 2006, 2009), adds nucleosynthesis, updated physics, a suite of software for population synthesis and visualisation, and an API (Application Programming Interface). The STARTRACK code is based on the BSE algorithm, with emphasis on massive stellar evolution and X-ray binaries (Belczynski et al., 2007), although it is also used for intermediate mass stars, particularly in the field of type Ia supernovae (Ruiter et al., 2014). The SEBA code is based on SSE, but implements Roche-lobe overflow with an algorithm based on radius exponents $\zeta = \partial \ln M / \partial \ln R$ (Portegies Zwart & Verbunt, 1996).

Code verification and validation are key to justifying the use of simplified models in place of more detailed and computationally expensive codes. The POPCORN project to investigate type Ia supernova progenitors (Toonen et al., 2014) compares the BINARY_C, SEBA, STARTRACK, and the Brussels codes. The choice of input physics is the main difference between results from the codes. Comparison between BINARY_C and BEC led to an improved model for Roche-lobe overflow in BINARY_C (Schneider et al., 2014). Massive-binary mass transfer in the two codes now agrees quite well, whilst the original BSE formalism predicts often quite different final masses and evolutionary outcomes.

Finding non-ambiguous ways to compare population synthesis models to observations is a key step for successful validation. A great example is the comparison between the modelled numbers and the observations of blue stragglers and WD-main sequence circularised binaries discussed in Section 3.3.

The disadvantage of synthetic modelling is that single stellar evolution tracks only approximate real binary stars. To solve many problems, this is good enough. There are, however, occasions when the lack of a true binary star model is problematic, e.g., when accreted mass significantly changes the composition or size of a star. That said, a factor of about 10⁷ gain in speed allows a huge parameter space to be explored with a synthetic model even though care must be taken when interpreting the results and estimating systematic er-

PASA, 34, e001 (2017) doi:10.1017/pasa.2016.52 rors. Such parameter spaces are too large for detailed stellar evolution at present, but this will change in the future. Hybrid approaches are a pragmatic step forward (Nelson, 2012; Chen et al., 2014).

5 BINARIES AS LABORATORIES

Physical phenomena caused by a companion star are better understood as additional binary parameters are measured with increasing accuracy. Here, we comment on two aspects of astrophysics, which are of broad interest and applicability and which can be best studied in binary systems. The first is disks and jets, the second is stellar structure.

5.1. Disks and jets

The importance of jets is not limited to binary interactions. They are also important in star formation, where the jet is driven by a disk of material accreting from the interstellar medium. Jets also regulate galactic engines, where they are observed in active galactic nuclei. Although the formation and launching of jets remains the subject of debate, the most commonly used launching model is that of Blandford & Payne (1982). An accretion disk is threaded by a magnetic field and as mass loses angular momentum and moves from the outer to the inner disk, a fraction is shot out and collimated in a direction approximately perpendicular to the plane of the disk. The nature of the viscosity that allows gas to accrete is not clear, but it might be provided at least in part by the very same magnetic field that is responsible for the jet collimation (Wardle, 2007).

Measured jet parameters, such as energies and momenta, help constrain the engine that launches the jet. Kinematic measurements of the highly collimated molecular outflows typical of pre-PNe show that radiation cannot be responsible for accelerating, nor collimating the gas, because the measured linear momenta exceeds by 2–3 orders of magnitudes what can be driven by radiation (Bujarrabal et al., 2001). On the other hand, jets from accretion disks formed during binary activity could explain the observations (Blackman & Lucchini, 2014). Other interesting cases are the collimated structures seen in PNe with post-CE central star binaries studied by Jones et al. (2014a, 2014b, Section 6.3). Their kinematics were used by Tocknell et al. (2014) to impose constraints on the CE interaction energies, timescales, and magnetic fields.

It is possible that the mechanism that ejects mass in some binaries is different from the jet launching mechanism of Blandford & Payne (1982). Magnetic pressure-dominated jets from tightly wound fields (magnetic 'springs' or 'towers'; Lynden-Bell 2003, 2006) can arise under typical conditions, and this could result in different outflow powers and observable characteristics of the asymptotically propagating jet. Magneto-centrifugal jets are magnetically dominated only at the base, and gas accelerated from the disk eventually dominates the magnetic energy at large outflow distances.

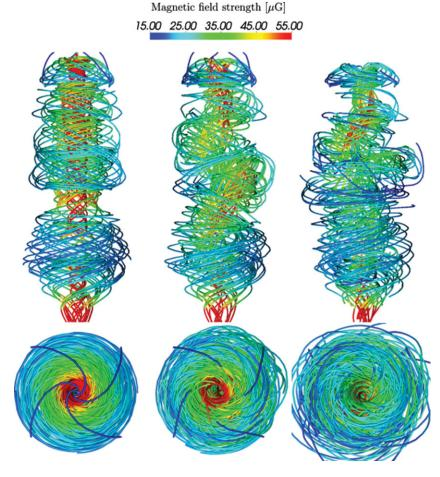


Figure 5. Central magnetic field lines in three simulations of magnetic 'tower' jets, a distinct type of jet to the classical magneto-centrifugally launched jet of Blandford & Payne (1982). Jet launching mechanisms are widely applicable to a range of astrophysical environments and can be studied observationally using interacting binary stars (Section 5.1). The three jets are calculated under different assumptions (left: adiabatic, centre: the rotating, right: cooling magnetic towers). The bottom panels show an upper view, pole-on. Open field lines are a visualisation effect. *Credit: image adapted from Figure 6 of Huarte-Espinosa et al. (2012).*

In contrast, the magnetic 'spring' jets can in principle be magnetically dominated out to much larger scales (Huarte-Espinosa et al., 2012, Figure 5).

Disks, jets, and outflows from binaries can be studied in great detail and possibly even be observed as they form in transients (Section 7). Such observations will soon allow us to put together a more satisfactory picture of their origin.

5.2. Stellar and tidal parameters from asteroseismology of heartbeat stars

Heartbeat stars are low- and intermediate-mass main sequence stars (Smullen & Kobulnicky, 2015) and giants (Hambleton et al., 2013) with nearby main-sequence companions in eccentric orbits. At periastron the stars exert a tidal force on each other that distorts their envelopes and in-

PASA, 34, e001 (2017) doi:10.1017/pasa.2016.52 duces oscillations that are revealed in their lightcurves² (Welsh et al., 2011, Figure 6). About 130 were discovered thanks to the high precision photometric observations of *Kepler* (Hambleton et al., 2013). Such stars have been used to constrain further stellar parameters, because the induced pulsations allow us to use asteroseismological techniques.

The interplay between natural stellar pulsations and the periodic plucking action of an eccentric companion complicates the analysis of some binary systems (e.g., Gaulme & Jackiewicz, 2013). However, with the increased availability of high precision variability observations, well-constrained complex models will be possible, and these stars will become useful probes of stellar parameters.

² The characteristic look of the lightcuve with one strong pulse followed by smaller, ringing pulses looks like an electrocardiogram of a beating heart (Figure 6).

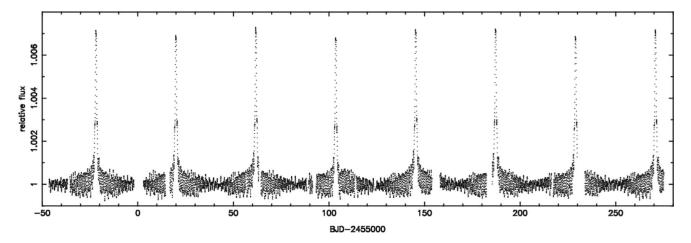


Figure 6. The detrended and normalised *Kepler Space Telescope* light curve of heartbeat binary KOI-54. Heartbeat stars are giants with companions in eccentric orbits (Section 5.2). The companion 'plucks' the giant at periastron passage and the giant 'rings', producing a distinctive spike pattern that is used to study a range of physical properties from tidal dissipation to giant envelope structure. *Credit: image adapted from Figure 1 of Welsh et al. (2011)*.

Another interesting application of the heartbeat stars is the possibility of measuring the tidal dissipation parameter Q (Goldreich, 1963). The relationship between the lightcurves of heartbeat stars and their radial velocities can, in principle, constrain the angle between tidal bulges and the line connecting the two centres of mass of the stars (Welsh et al., 2011). This is an important and uncertain parameter in models of tides in stars (Section 4.2.1).

5.3. Tests of extreme physics

Close binaries containing neutron stars are another laboratory provided by binary star evolution in which matter is at extreme temperatures and densities currently irreproducible on Earth. These binaries contain two compact, degenerate stars, usually a neutron star and a WD. In the double pulsar PSR J0737-3039, both stars are neutron stars. Timing of pulsar radio emission allows extremely precise measurement of the theory of General Relativity (Kramer et al., 2006). The properties of the neutron stars in binaries, such as masses and radii, constrain the unknown neutron star equation of state. When neutron stars merge, they not only make r-process elements (Rosswog et al., 2014; Shen et al., 2015), but also gravitational waves that may be detectable in the near future (Agathos et al., 2015, Section 7.4).

5.4. Wind-polluted stars and ancient nucleosynthesis

For some time, a major problem in stellar physics was that barium stars, red giant stars with atmospheres enriched in barium, were too dim ($L \sim 100-1000 L_{\odot}$) to have manufactured the observed barium, something that should happen at luminosities higher than approximately $10^4 L_{\odot}$. It was later discovered that the barium stars are binaries polluted by a companion that had previously manufactured the barium.

PASA, 34, e001 (2017) doi:10.1017/pasa.2016.52 The companion became a WD, which is today too dim to see (Merle et al., 2016). This solved the mystery (McClure, Fletcher, & Nemec 1980; McClure 1983).

In barium stars, the companion accreted the barium not by Roche-lobe overflow, but from the barium-rich wind of the AGB star. This wind is gravitationally focussed by the companion, often leading to significant accretion (Edgar, 2004). If the accreting star is relatively compact, the accreted wind can be observed by its accretion luminosity in a symbiotic system. Accretion rejuvenates the companion star, leaving it hotter and bluer than it otherwise would be for its age. When the binary system is in a stellar cluster, such stars are seen as blue stragglers (Section 3 and 3.3).

The direct descendants of intermediate-period blue stragglers are thus the barium stars (with metallicity [Fe/H] \sim 0), CH stars ([Fe/H] \sim -1), and carbon-enhanced, metal poor (CEMP) stars ([Fe/H] \leq -2). Recent observations have shown that the CEMP stars are truly equivalent to CH and barium stars (Starkenburg et al., 2014), and that the amount of accreted material is a function of orbital period (Merle et al., 2016). The properties of these systems allow direct tests of uncertain physical processes such as wind accretion efficiency, wind Roche-lobe overflow (Abate et al., 2013), mixing in the accreting star (e.g. thermohaline mixing; Stancliffe et al. 2013) and nucleosynthesis in stars that died many billions of years ago.

Short-period barium stars are often in eccentric systems despite the fact that the binaries have close enough orbits that they should circularise quickly and enter Roche-lobe overflow. These binaries avoid such mass transfer and circularisation, suggesting that our basic theory (as described above) is incorrect. Mechanisms to increase binary eccentricity, such as circumbinary disk interactions and episodic mass transfer, have been tested (Vos et al., 2015), but no clear picture of which process is responsible has yet emerged.

6 CURIOUS AND COMPLEX PHENOMENA WITH A POSSIBLE BINARY (OR PLANETARY) TWIST

6.1. Stripped stellar cores and mergers

RGB stars have compact, inert helium cores surrounded by a hydrogen-burning shell. Without the hydrogen envelope to fuel the shell, burning stops. In stars with cores of mass less than about 0.45 M_{\odot} , the core then simply cools and forms a helium WD. Some 10% of WDs are made of helium (Liebert, Bergeron, & Holberg, 2005) and perhaps *all* helium WDs are made in binary stars.

If the stellar core has a mass exceeding about 0.45 M_{\odot} when the envelope is stripped from the RGB star, the core is sufficiently hot and dense that it will ignite in a subsequent phase of helium burning (Han et al., 2002). These stars are known as subdwarf-B and subdwarf-O stars (Table 1) because they have surface temperatures in excess of about 20 000 K (Heber, 2009). Most are in binary systems (Jeffery & Pollacco, 1998; Maxted et al., 2001), some of which are eccentric, even though theory suggests they should be circular (Vos et al., 2012). This is a problem comparable to the mystery of the eccentric barium stars (Section 5.4). The single subdwarf B stars may be merged helium WDs (Zhang & Jeffery, 2012) or simply have companions that we cannot see.

The merging of two stars is apparently quite a common end point to mass transfer. In addition to the sub-dwarf O and B stars described above, the merged main-sequence stars exhibit properties quite unlike their single star counterparts (Glebbeek et al., 2009, 2013). Many blue stragglers may be main-sequence mergers, especially in stellar clusters (Hurley et al. 2001; Section 3.3).

If a type of star is *always* single, it probably forms only when a binary merges. A classic example is the core-helium burning, R-type carbon stars (Table 1). This stellar class comprises stars that are not evolved enough to present carbon at their surface, but equally cannot have accreted carbon from a non-existent companion star (McClure, 1997). A helium WD merging with a red giant, itself with a helium core, followed by mixing during helium ignition in a rapidly rotating star, may be the answer. Population synthesis models predicted that there are sufficient CE mergers to explain these stars (Izzard et al., 2007), and subsequent detailed modelling confirmed that in some cases, this may indeed be the case (Piersanti et al. 2010; Zhang & Jeffery 2013). The former study adopted a two-pronged approach combining 3D hydrodynamics and 1D implicit codes; see Section 4.2.1). The FK Comae stars are likely post CE mergers, and perhaps the progenitors of the R stars, because they are red giants that are spinning rapidly (Welty & Ramsey, 1994; Ayres et al., 2006).

R Coronae Borealis stars (Table 1) are hydrogen-deficient, post-AGB, supergiant pulsators that suffer deep lightcurve declines (Clayton, 1996, Figure 7). They are thought to be merger products primarily because of the presence of elevated quantities of ¹⁸O (Clayton et al., 2007), which can be

PASA, 34, e001 (2017) doi:10.1017/pasa.2016.52 made under merger conditions. Models of the mergers have been carried out with 3D hydrodynamic codes (Staff et al., 2012), which in turn were used as inputs to 1D stellar structure codes (Menon et al., 2013) to determine the nucleosynthetic properties of the merger. The relationship between the dust activity and the merger past remains unclear (Bright et al., 2011).

The prevalence of close binaries amongst massive stars (Kiminki & Kobulnicky, 2012; Sana et al., 2012a, Section 2.1) leads us to the inevitable conclusion that many will interact and merge (de Mink et al., 2014). Should a sample of O stars be selected for single stars, as is typical in constructing observing surveys, up to half of these stars are likely to have once been binaries. If they have undergone mass transfer, their stellar structure, internal rotation profile, and nucleosynthetic history are likely to be quite different to a single star of equivalent mass. The number of these objects can be constrained by direct comparison with stellar clusters (Schneider et al., 2014), and modern binary population synthesis models agree remarkably well with observed main-sequence stellar mass functions *if* binaries are included. The most massive stars, such as the \sim 320 M_{\odot} R136a1 (Crowther et al., 2010), are also quite likely to be binary star mergers (Schneider et al., 2014). This said, a recent investigation of the R136a cluster by Crowther et al. (2016) favours a scenario where not all very massive star are merger products, leaving open the question of how to form such stellar monsters.

6.2. Polluted white dwarfs

The class of WDs known as DZ includes stars with prominent metal lines in their spectra (van Maanen, 1917; Weidemann, 1960). The timescales for settling of metals in the atmospheres of WDs is short compared to the cooling time of the WDs. In many of these objects, it is therefore difficult to explain the presence of metals above the photosphere. Between a quarter and half of all WDs exhibit some degree of pollution (Zuckerman et al., 2003, 2010; Barstow et al., 2014; Koester, Gänsicke, & Farihi, 2014). The hottest WDs ($T \gtrsim 20000$ K) can achieve metal levitation (Chayer, Fontaine, & Wesemael, 1995; Chayer, 2014; Koester et al., 2014), but the cooler WDs must have recently accreted the metals (Koester, 2009). Early explanations of the pollution phenomenon included accretion from the interstellar medium (Aannestad & Sion, 1985; Sion, Aannestad, & Kenyon, 1988), but it was not clear why some of the DZ WDs have helium atmospheres, because gas accreted from the interstellar medium would be mostly hydrogen.

Zuckerman & Becklin (1987) interpreted G29-38, a WD with a prominent infrared excess, as having a brown dwarf companion. Later, a certain number of DZ WDs were discovered to have similar infrared excess flux and a better interpretation was that these WDs were instead surrounded by small dusty disks, inside their Roche limits.

Alcock, Fristrom, & Siegelman (1986) was the first to make the connection between the polluted WDs and the accretion of an asteroid or comet onto the WD. The arrival of an

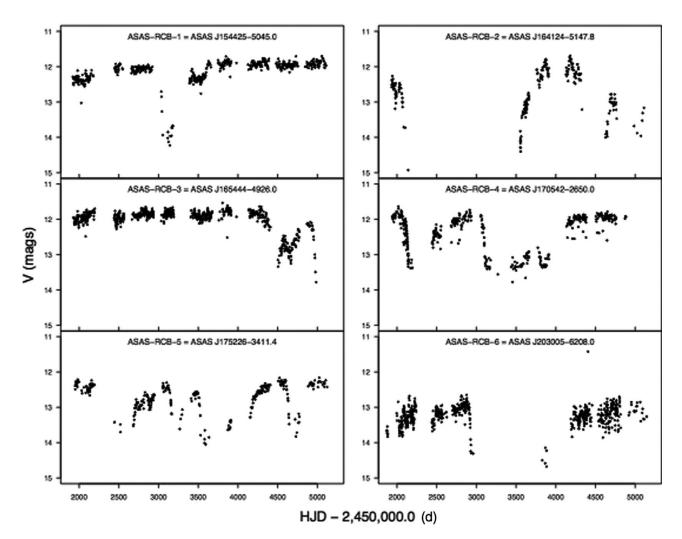


Figure 7. All Sky Automated Survey (ASAS-3) light curves of likely merger products R Coronae Borealis Stars ASAS-RCB-1 to ASAS-RCB-6 showing their characteristic, dramatic, and random dust obscuration events (Section 6.1). It is not known what the relationship between the merger history and the dust production properties are. *Credit: image adapted from Figure 6 of Tisserand et al. (2013)*.

asteroid or comet at the Roche limit of the WD would result in it being pulverised, making a disk that would be visible at infrared wavelengths. Material from the disk is then accreted onto the surface of the WD, polluting the star. To date, approximately 30 such disks have been discovered, constituting approximately 1–3% per cent of the studied WDs (Farihi, Jura, & Zuckerman, 2009). Occasionally, such WD debris disks are accompanied by a gaseous component, as is the case, for example, in SDSS J0845+2257 (Wilson et al., 2015).

Abundance analyses of DZ WD surfaces (e.g., Dufour et al., 2012; Xu et al., 2014; Wilson et al., 2015) concluded that the observed elemental abundance distribution is similar to that of an asteroid with the average abundance of bulk Earth material (Figure 8). Subsequent analyses claimed to have detected patterns produced by asteroids of different compositions, such as those that have differentiated, or by water-carrying asteroids (in GD 61; Farihi et al., 2013).

PASA, 34, e001 (2017) doi:10.1017/pasa.2016.52 Questions do arise as to why the metal abundance patterns in some DZ WDs cannot always be explained by accretion, as is the case, for example, for SDSS J0845+2257, where the carbon abundance is too high to derive from accreted bodies and may be indigenous to the WD (Wilson et al., 2015).

The central star of planetary nebula NGC 6543, the Helix, has a 24- μ m excess caused by the presence of a disk which could derive from disrupted Kuiper belt objects (Su et al., 2004). This disk may also be a left over from processes that took place during the AGB, as is likely the case for other central stars of PNe (Clayton et al., 2014) and post-AGB stars (Van Winckel et al., 2009).

The DZ WDs can therefore best be explained if they interacted with an asteroid, implying that 20–30% of all WDs have preserved parts of their planetary systems. This not only indicates that asteroid families commonly survive stellar evolution, but that an undetected, perturbing planet must exist at large distances from WDs in many cases.

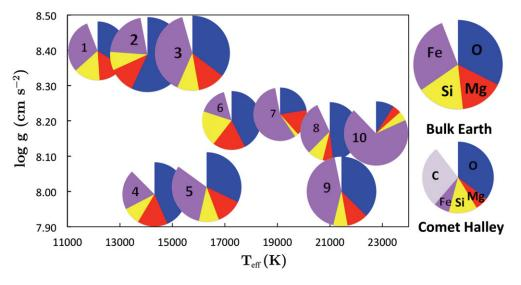


Figure 8. Compilation by Xu et al. (2014) of all polluted white dwarfs (Section 6.2) with measured abundances for O, Mg, Si, and Fe. The abundances are always the dominant elements in a variety of extrasolar planetesimals, resembling bulk Earth. The abscissa marks white dwarf effective temperature, the ordinate their surface gravity. The size of each pie correlates with the accretion rate. Hydrogen-dominated white dwarfs: 1: G29-38 (Xu et al., 2014), 7: PG 1015+161, 8: WD 1226+110, 9: WD 1929+012, 10: WD 0843+516 (Gänsicke et al., 2012); helium-dominated white dwarfs: 2: WD J0738+1835 (Dufour et al., 2012), 3: HS 2253+8023 (Klein et al., 2011), 4: G241-6, 5: GD 40 (Jura et al., 2012), 6: GD 61 (Farihi et al., 2011; Farihi, Gänsicke, & Koester, 2013). All white dwarfs except 3 and 4 have a dust disk. Bulk Earth: Allègre, Manhès, & Lewin (2001). Comet Halley: Jessberger, Christoforidis, & Kissel (1988). *Credit: figure adapted from Figure 18 of Xu et al.* (2014).

6.3. The origin of non-spherical planetary nebulae and the unexplained bright edge of the planetary nebula luminosity function

The debate over what generates non-spherical PNe continues (De Marco, 2009; Kwitter et al., 2014). On the theoretical front, there is still no viable quantitative theory to explain how single stars form highly non-spherical PNe, although there could be ways to form mildly elliptical shapes (e.g., Soker & Clayton, 1999). Single stars cannot sustain the interplay of rotation and magnetic fields that can alter the geometry of the AGB super-wind from a spherical, or almost spherical distribution (Soker, 2006; Nordhaus et al., 2007; García-Segura et al., 2014). Naturally, only a small fraction of PN can derive from interacting binaries because only a small fraction of binary systems has the appropriate orbital period to interact on the AGB (Section 2.2). Yet, 80% of all PN are non-spherical (Parker et al., 2006), only some of which could be explained at the moment by single stars.

Alongside this problem, there is a host of additional key observations, which any comprehensive theory of PN formation must be able to explain:

 At least 15–20% of PNe have post-CE central stars (Section 4.2.2) in their centres, detected by light variability due to irradiation, ellipsoidal effects or eclipses in the close binaries (see Figure 9 and Section 3; Bond, 2000; Miszalski et al., 2009a). These derive from

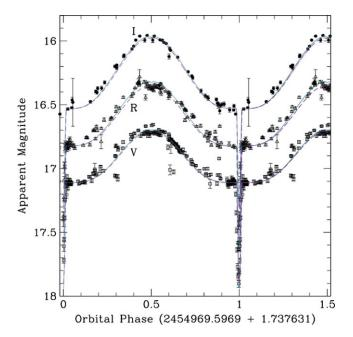


Figure 9. Observed *V*, *R*, and *I* phase-folded light curves of the postcommon envelope central binary star of planetary nebula HaTr 4 for a period of 1.74 days. The variability is due to a combination of irradiation of the main sequence companion by the hot central star as well as eclipses. Such close binaries comprise at least 15 per cent of all central stars of planetary nebula. The solid and dashed lines correspond to two models using a Wilson-Devinney code using different parameter sets, as described in Hillwig et al. (2016b). *Credit: image adapted from Figure 1 of Hillwig et al.* (2016b)



Figure 10. The planetary nebula Fleming 1, with its prominent jets, was ejected during a common envelope (Section 4.2.2) interaction between an AGB star and its companion. The core of the AGB star and the companion are today at the core of the nebula (Section 6.3). *Credit: image from Figure 2 of Boffin et al. (2012).*

those close main sequence binaries with progenitor primary masses between 1 and 2 M_{\odot} , companion masses $\lesssim 1 M_{\odot}$, with an orbital separation shorter than 2–3 times the maximum AGB stellar radius of the primary of about 600 R_{\odot} (Villaver & Livio, 2009; Mustill & Villaver, 2012; Madappatt et al., 2016). The expected fraction of post-CE central strs of PN is of the order of 5–10% (Han et al. 1995; Nie, Wood, & Nicholls 2012; Madappatt et al. 2016) lower than the lower limit imposed by observations. This is not explained by current theory.

(2) Post-CE binary central stars are preferentially found inside bipolar nebulae, although some post-CE central stars are in elliptical PN (De Marco, 2009; Miszalski et al., 2009b; Hillwig et al., 2016a), often with jets (Figure 10). The scale heights of spherical and bipolar PN are quite different (130 vs. 325 pc; Corradi & Schwarz 1995), which points to a larger progenitor mass in bipolars. There is also an association of bipolar PN with those of type I (N/O>0.8; Kingsburgh & Barlow 1994), which must derive from progenitors with a mass larger than $3-5 M_{\odot}$ (Karakas et al., 2009). Only stars with initial mass larger than 5 M_{\odot} can make type I PN. However, there could be mixing processes that allow stars with initial mass as low as 3 M_{\odot} to develop type I abundances. It is hard to reconcile the relatively large percentage of type I PN ($\sim 20\%$; Kingsburgh & Barlow 1994), with the initial mass function, that indicates that the fraction of stars more massive than 3 M_{\odot} is of the order of few per cent. It is even harder to understand the association of post-CE PN with a more massive population, although Soker (1998a) noted that the fact that more massive main sequence stars have binary companions more often (Section 2), and that they grow to larger radii, would promote a correlation between type I PN, post-CE PN, and bipolarity.

PASA, 34, e001 (2017) doi:10.1017/pasa.2016.52

- (3) Nie et al. (2012) used a binary population synthesis model calibrated to the fraction of giant stars that exhibit the sequence E phenomenon (Section 3.1), to predict how many PNe derive from a binary interaction. They concluded that 49-74% of PNe come from noninteracting binaries and single stars. However, they also predicted a fraction of single central stars in the range 3-19%, which cannot be reconciled with the much larger multiplicity fraction of the progenitor population (50 \pm 4% for Solar-type stars; $M_{\rm MS} = 1 - 1.3 \text{ M}_{\odot}$; Raghavan et al. 2010, Section 2.1). A way to reconcile these numbers with data from main-sequence stars is to assume that not all 1–8 M_{\odot} stars make a visible PN. If AGB stars that interact with a companion made a brighter PN, then the detected fraction of postinteraction PN would be inflated.
- (4) The bright edge of the PN luminosity function is almost invariant and, if one allows for small metallicity-dependent corrections, it predicts the distance to external galaxies with excellent precision for both old ellipticals and young spiral galaxies (Ciardullo, 2010). This indicates a ubiquitous population of relatively massive central stars in all galaxies. This disagrees with the prediction that PN in old elliptical galaxies have lower mass central stars. Ciardullo et al. (2005) argued that the data is consistent with PN from blue straggler stars (Section 3.3) populating the bright end of the luminosity function.

6.4. The effects of binary interaction on the population of Wolf–Rayet stars and luminous blue variables

The fact that about 70% of massive stars interact with a companion (Section 2) reinforced the suspicion that previously known massive star phenomena may have a binary origin, at least in a fraction of the objects. Here, we concentrate in particular on the WR phenomenon (Section 6.4.1), luminous blue variables (LBVs; Section 6.4.2), and core collapse supernovae (see also Section 6.5).

6.4.1. Wolf-Rayet stars

WR stars (Wolf & Rayet, 1867) are rare, luminous stars with strong emission lines, occasionally with P-Cygni profiles of helium, nitrogen, carbon, and oxygen indicating strong, mass-losing winds. WR stars dominated by nitrogen lines are called 'WN'. The 'WC' and 'WO' types have emission lines of, predominantly, carbon and oxygen, respectively. It is thought that they form a sequence in that the earlier phase, the WN, gives rise to the later phase, WC/O once the strong winds have eliminated the nitrogen-rich layer (for a review, see Crowther, 2007).

The winds of WR stars are line-driven as was discovered once UV-spectroscopy of massive stars became available (Morton, 1967). The original explanation of this rare phenomenon leaned towards a binary interpretation, where the companion strips the mass off the massive star by Roche-lobe overflow (e.g., Paczyński, 1966). However, the realisation that WR stars have high-mass loss rates, up to 10^{-4} M_{\odot} yr, as well as a series of population studies that reconciled the relative numbers of O and WR stars (Massey, 2003), provided a reasonable, single-star explanation for the WR phenomenon. Later, the understanding that WR winds are clumped lead to a downward revision of the mass-loss rates deduced from UV and optical observations (Vink & de Koter, 2005) and, once again, the interpretation of the WR phenomenon included, at least in part, the effects of binary interactions.

There are several cases in which a WR star is known to have a binary companion. The binary fraction in the massive WR population is 40% both in the Galaxy and in other populations such as the Small Magellanic Cloud (Foellmi, Moffat, & Guerrero, 2003). This is somewhat contrary to the expectation that a lower metallicity would reduce stellar wind mass loss rates and leave only binary interactions to strip stars of their hydrogen, something that would have driven the Small Magellanic Cloud WR binary fraction up. It is also expected that in a binary, even lower mass stars may develop the WR phenomenon. However, Shenar et al. (2016) found that in the Small Magellanic Cloud WR binaries have masses in excess of the limit above which single stars should be capable of entering a WR phase at those metallicities. Clearly, mass-loss has a large impact on the evolution of the star and its observed quantities, but just what the interplay of binarity and massloss is on the WR phenomenon remains at this time hard to pinpoint.

Langer (2012) argues that (1) the detected population of WR stars is not particularly impacted by binary interactions, in other words we can be reasonably sure that the current WR stars are not the product of mergers and (2) that there is a large population of low-mass, low luminosity WR stars that is thus far undetected. Their progenitors are massive Algols where the donor can be an O or at most an Of/WN star (Rauw, Vreux, & Bohannan, 1999). The donor will likely develop

PASA, 34, e001 (2017) doi:10.1017/pasa.2016.52




Figure 11. Multiwavelength *Hubble Space Telescope, Near Infrared Camera and Multi Object Spectrograph* near-infrared image of the Quintuplet cluster (for details of the image, see Figer, McLean, & Morris 1999). The five red stars are labelled according to the nomenclature of Moneti, Glass, & Moorwood (1994). All of them are 'dustars', dust-producing, binary Wolf–Rayet stars (Section 6.4.1). Inset images of Q2 and Q3 recovered with *Keck* telescope speckle interferometry are overlaid, with graphical indication showing the relative scaling between the *Hubble* and *Keck* images. *Credit: image adapted from Figure S1 of Tuthill et al. (2006).*

into a WR star when it loses more mass to the companion in what Langer (2012) calls Case AB mass transfer. Their progeny would be the Be/X-ray binaries (Liu et al., 2006).

Aside from WR stars in short-period binaries (e.g., SMC AB6, with a 6.5 d period; Shenar et al. 2016), some WR binaries have periods from tens to hundreds of days and some are found to have colliding winds, as observed in X-ray light curves (e.g., WR21a; Gosset & Nazé 2016). Occasionally, dust forms in the wake of these collisions and the WR can be observed as a pinwheel nebula such as WR104, discovered by Tuthill, Monnier, & Danchi (1999). Since the prototype, several other similar pinwheel nebulae have been discovered, such as WR98a (Monnier, Tuthill, & Danchi 1999), as well as two in the Quintuplet star cluster (Tuthill et al., 2006). This cluster is one of the most massive in our Galaxy and is named after the five mysterious red sources with very high luminosity, which have been interpreted both as young and evolved stars (Okuda et al., 1990). All five sources were resolved by the Keck telescope using speckle interferometry (Tuthill et al., 2006) and two of these sources, with the largest sizes, are superimposed on a Hubble Space Telescope image of the cluster in Figure 11.

It is likely that a number of other WR stars with dust implied by high IR fluxes or with colliding winds implied by non-thermal radio emission (for example, WR104, WR98a, as well as WR48a WR112 and WR140; for a summary, see Monnier et al. 2007) may be such pinwheels but either too far or at a non-favourable inclination to be resolved (e.g., WR112; Monnier et al. 2007). Whilst these binaries may be too wide for violent phenomena to occur, an important aspect of their geometry is that their wind-wind collision zones seem to promote the manufacture of carbon dust, despite the hot environment, sometimes at rates as high as $10^{-6} M_{\odot} \text{ yr}^{-1}$ (Williams, 1995). It is not known how many dust-making WR stars (dustars) exist in the Galaxy today, but numbers such as 100-1 000 are not unlikely based on new surveys (Shara et al., 2009, 2012) that are finding large numbers of the cooler, WC9 type WR stars near the Galactic centre. If this were the case, this type of WR binary would produce dust at rates commensurate to the classic dust producers, such as red supergiants, AGB stars, PNe, and supernovae (Marchenko & Moffat, 2007; Draine, 2009).

6.4.2. Luminous blue variables

LBVs have for a long time been interpreted as massive stars at the transition between the end of hydrogen burning and the start of core helium burning that undergo eruptive phases of mass loss. In a scenario laid out first by Conti (1978), O stars go through strong mass-loss rates turning them into WR stars of class WNH (Smith & Conti, 2008), before an LBV eruption frees them of all hydrogen and turns them into WC/WO WR stars and eventually type Ib and Ic supernovae (e.g., Crowther et al., 2000). At first, it was thought that the main mechanism by which LBVs shed large amounts of mass would be line-driven winds (Humphreys & Davidson, 1994; Lamers & Nugis, 2002). In this scenario, the LBV outburst is due to an increase in the bolometric luminosity together with a decrease of the mass via mass loss, which leads to a high ratio of luminosity to mass, which in turn brings the star close to the Eddington limit. However, Smith & Owocki (2006) showed that a more likely mechanism is a super-Eddington wind driven by continuum radiation pressure.

Several problems affect the standard LBV scenario and the evolution of massive stars in general. The LBV S Doradus had an outburst with a measured mass-loss rate far below that needed to explain the expanding pseudo-photosphere envisaged by classical LBV theory (de Koter, Lamers, & Schmutz, 1996; Groh et al., 2009). Nor did the luminosity changes observed happen at constant bolometric luminosity (Groh et al., 2009). The brightness outburst in S Doradus seemed rather driven by a 'pulsation' of the envelope (Gräfener, Owocki, & Vink, 2012). Similarly, light echo spectra of the Great Eruption of η Carinae (Rest et al., 2012) are inconsistent with a pseudo-photosphere and more in line with the spectra of transients NGC 4990-OT and V 838 Mon (Smith et al., 2016b, see also Section 7.2), that are suspected binary mergers.

Further problems arise because the most likely progenitors of some type IIn supernovae (hydrogen-rich supernovae with narrow lines) have LBV-like mass-loss rates and in four cases progenitors are known, e.g., SN 1961V (Smith et al., 2011b; Kochanek, Szczygiel, & Stanek, 2011), 2005gl (Gal-Yam & Leonard, 2009), 2010jl (Smith et al., 2011b), and

PASA, 34, e001 (2017) doi:10.1017/pasa.2016.52




Figure 12. Hubble Space Telescope, Wide Field, and Planetary Camera 2 images of gas ejected during the Great Eruption of the luminous blue variable η Carinae (Section 6.4.2). False colour in five optical bands. The image is approximately 40 arcsec on a side. North is towards the bottom left corner, east is towards the bottom right corner. Credit: image courtesy of the Hubble Site, associated with press release STScI-2009-25.

2009ip (Smith et al. 2010, Foley et al. 2011; see also Smith (2014) for a review). However, in the Conti scenario, LBVs do not explode as type II supernovae, rather they spend 0.5–1 Myr as WR stars, which then explode as type Ib or Ic supernovae.

Approximately, a dozen (eruptive) LBVs are known in the Galaxy and Magellanic Clouds (e.g., Clark, Larionov, & Arkharov, 2005) with another dozen known in external galaxies. Smith & Tombleson (2015) found that LBV stars are statistically more isolated than O and WR stars in the Galaxy and in Large Magellanic Cloud clusters, indicating that LBVs cannot in all cases be a phase in the evolution of O and WR stars. They proposed alternative binary scenarios for at least a fraction of the objects.

It was Gallagher (1989) who first discussed the LBV phenomenon in connection with binary stars. Many papers discuss the famous η Carinae eruptions (Figure 12) arguing for and against a binary interpretation. A B-type companion was announced in 2005 (Iping et al., 2005, see also Soker 2001 and references therein), but it later transpired that the observations that were interpreted as a companion detection could have been explained by alternative effects (e.g., Martin et al., 2006). The 5.5-yr spectroscopic cycle (e.g., Zanella, Wolf, & Stahl, 1984) of emission lines periodically increasing in strength, also seen as an X-ray brightening (Ishibashi et al., 1999), tends to be explained as a companion in an eccentric orbit where the X-ray luminosity increases near periastron due to colliding winds and the spectroscopic event is due to mass ejection at periastron (e.g., Mehner et al., 2010).

However, a direct detection of the companion is yet to be accomplished.

Iben (1999) suggested that the Great Eruption of η Carine was due to a merger in a triple system, but it is difficult to understand further eruptions in the same system. Soker (2004b) envisaged how the Great Eruption could be interpreted as a binary interaction at the time of periastron and even extended this interpretation to some 'supernova impostors' (see Section 7.2.1). Accretion at periastron passage would power jets that eventually form the Homunculus, the bi-polar structure that is so well known today (Figure 12).

However, some aspects of this presumed interaction are inconsistent with observations (Smith, 2011). In particular, one question is the distance of the periastron passage compared to the photospheric radius and the Roche lobe of the primary. Staff et al. (2016a) showed that any mass transfer between the primary and the secondary at periastron passage shortens the period of the binary leading eventually to a CE phase and possibly a merger. This would mean that the 5.5 yr orbit would not be stable as is instead observed.

It is likely that there are multiple classes of LBVs and that the proximity of a companion plays a major role in many LBVs, particularly when the stellar mass is too low to exhibit single-star instabilities. Ultimately, just the range of parameters that drive binary evolution compared to those that regulate a single star, would help expain a broad range of behaviours, such that identifying specific classes is difficult. In Sections 6.5 and 7, we discuss the related phenomena of supernovae and supernova impostors, emphasising how upcoming transient surveys will give us a sufficient number of objects to start identifying broad behavioural classes.

6.5. Hydrogen-deficient, type I supernovae

Supernovae of type I are explosions, presumably of stars, that show no evidence for hydrogen in their spectra. These can be subdivided into the silicon-rich Ia, and types Ib and Ic, which have no, or weak silicon lines in their spectra, but have helium (Ib) or do not (Ic). The modern consensus is that the type Ia supernovae are thermal runaway explosions of carbon–oxygen WD (e.g., Hillebrandt & Niemeyer, 2000), whilst Ib and Ic supernovae are helium stars that undergo core collapse (e.g., Smartt, 2009). The mechanisms for explosion are quite different, but binary stars are related to both.

6.5.1. Type Ia supernovae

Type Ia supernovae are famous for having provided the standard candles required by cosmologists to deduce that the Universe is expanding (Leibundgut, 2001). They are not true standard candles, rather they are *standardisable*, meaning that their maximum brightness correlates with the width of their lightcurves (Phillips, 1993), at least in local type Ia supernovae. Thus, given their lightcurve width, their intrinsic brightness can be calculated, and hence their distance.

Despite their successful use as cosmological tools, we do not know for sure what causes a type Ia supernova. The

PASA, 34, e001 (2017) doi:10.1017/pasa.2016.52 most likely scenario is that type Ia supernovae are exploding carbon–oxygen WD with masses near the Chandrasekhar mass limit of about $1.4 M_{\odot}$ (Wang & Han, 2012). WDs are no longer undergoing nuclear fusion and their gravitational collapse is resisted by electron degeneracy pressure. If such a WD accretes mass in a binary star system, the central density and temperature increase and, eventually, core carbon ignites. The degenerate nature of the star leads to a thermonuclear runaway and to the disruption of the entire star. It is necessary to invoke CE interactions (Section 4.2.2) to make stellar systems containing a carbon–oxygen WD in a suitably short orbit for any mass transfer to occur.

There are many outstanding theoretical problems related to type Ia supernovae. The details of the explosion matter greatly to the nucleosynthetic signature of its remnant. Whether the explosion is a subsonic deflagration, a supersonic detonation or some combination of the two is unclear at present. There are successful 2D and 3D models of type Ia supernovae (e.g. Fink et al. 2014), although the explosion triggering is still largely based on simplified physics.

The total number of systems which explode as type Ia supernovae can be predicted by binary population synthesis models (Section 4.2.3). Whilst there are many uncertainties involved, not least the problem of CE evolution described above, estimates between different research groups are remarkably consistent (Toonen et al., 2014). However, these theoretical estimates are a factor of 4 to 10 lower than observational rates (Claevs et al., 2014). The problem is that we just do not know which stars explode as type Ia supernovae, or how their progenitor systems form in the first place. Double degenerate systems contain two WDs (Nelemans et al., 2005) which, if they can merge to form a single WD in excess of the ignition mass, may explode. Such systems are observed, but it remains a great challenge to model their formation. Maybe triple systems offer a solution in some cases, increasing the rate of merging, but it is not clear that there are enough systems in the appropriate parameter space to match the observed type Ia supernova rate (Hamers et al., 2013).

Single-degenerate systems remain candidates for type Ia supernova progenitors, but the evidence is mixed. They involve mass transfer from a giant or sub-giant star to a WD, which increases its mass beyond the limit for ignition. No type Ia supernova contains hydrogen, which would be expected from the majority of donor stars, thus putting this model in doubt or at least rendering it rare. An alternative is helium donors, which are likely significant (Claeys et al., 2014). This said, despite repeated searches for companions, some of which imposed stringent limits on their absence (Schaefer & Pagnotta, 2012), strong evidence for a mainsequence companion was recently presented by Marion et al. (2016) and a UV signature detected by the Swift Telescope 4d after the explosion is consistent with supernova ejecta impacting a companion star in the case of iPTF14atg (Cao et al., 2015).

A comparison of different scenarios that may lead to a type Ia supernova explosion can be found in Tsebrenko & Soker (2015) who also discuss the fraction of type Ia supernovae that may occur inside of a planetary nebula.

6.5.2. Type Ib, c supernovae

Type Ib and Ic supernovae are thought to be explosions caused by the collapsing cores of stars that have lost their hydrogen (Ib) and helium (Ic) envelopes. Because a massive star must lose much of its mass to expose its helium or carbon–oxygen core, binaries are naturally invoked as a cause (Podsiadlowski et al., 1992; Eldridge et al., 2008). However, stellar wind mass loss is significant even in single massive stars (Vink, de Koter, & Lamers, 2001) and, perhaps combined with rotation, is sufficient to lead to type Ib and Ic supernovae. The formation of progenitor systems of type Ib and Ic supernovae, the WR stars, can probably form by both wind mass loss and rotational mixing in rapidly spinning single stars (Yoon & Langer, 2005) as well as binary interactions.

Helium stars with masses in excess of 5 M_{\odot} should have been seen by various supernova progenitor search programmes, but they have not. This may imply that massive helium stars do not explode as supernovae, instead they collapse directly to black holes. Lower-mass helium stars are even more likely to form by of binary interactions because wind mass loss is weaker at lower luminosities and hence lower mass. Searches for progenitors may simply not be sensitive enough to see low-mass helium star progenitors of distant supernovae (Yoon et al., 2012).

Eldridge et al. (2013) presented an extensive search for the progenitors of type Ib and Ic supernovae in all available pre-discovery imaging since 1998, finding that 12 type Ib and Ic supernovae have no detections of progenitors in either deep ground-based or *Hubble Space Telescope* imaging. They showed that the deepest absolute *B*, *V*, and *R*-band magnitude limits are between -4 and -5. By comparing these limits with the observed WR population in the Large Magellanic Cloud, they estimated statistically that a failure to detect such a progenitors by chance is unlikely. They proposed an alternative that the progenitors of type Ib and Ic supernovae evolve significantly before core-collapse.

Eldridge et al. (2013) also reviewed the relative rates and ejecta mass estimates from light-curve modelling of type Ib and Ic supernovae, and found both data sets incompatible with WR stars with initial masses $>25 M_{\odot}$ being the only progenitors. Finally, they presented binary evolution models that fit the observational constraints and determined that stars in binaries with initial masses $\lesssim 20 \text{ M}_{\odot}$ lose their hydrogen envelopes in binary interactions to become low-mass helium stars. They retain a low-mass hydrogen envelope until $\sim 10^{-4}$ yr before core-collapse, so it is not surprising that Galactic analogues have been difficult to identify. The predictions of Eldridge et al. (2013) may have been bourn out in the discovery of a possible progenitor of SN iPTF13bvn (Cao et al., 2013) that is consistent with a lower mass helium star, but inconsistent with a WR progenitor (Eldridge et al., 2015).

PASA, 34, e001 (2017) doi:10.1017/pasa.2016.52

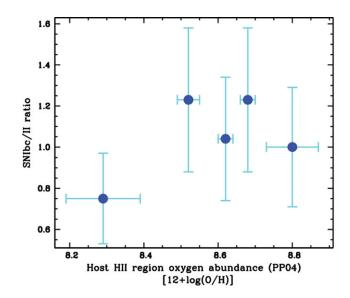


Figure 13. The ratio of supernovae type Ib and Ic to supernovae type II as a function of metallicity, measured from the oxygen abundance in HII regions. The lack of a decrease in this ratio with increasing metallicity argues for a mixed origin for these type of supernovae (Section 6.5.1). *Credit: image adapted from Figure 10 of Anderson et al. (2015).*

Crowther (2013) concluded that supernovae type Ib and Ic are more frequently associated with HII regions than type II supernovae, pointing to a larger progenitor mass, though he could not differentiate between type Ib and Ic. Anderson et al. (2015) showed that type Ic are more often associated with H α emitting galaxies than type Ib, pointing to a higher progenitor mass for that type. This conclusion is also in line with the study of Smith et al. (2011c), who advocated a mixed origin for the supernovae type Ib and Ic, with single stars able to produce some supernovae type Ic, which would then have a higher progenitor mass. Additionally, single stellar evolution predicts an increase in the ratio of supernova type Ib and Ic to supernova type II with increasing metallicity, due to higher mass-loss rates at higher metallicity (e.g., Heger et al., 2003; Ibeling & Heger, 2013). However, an increase of the ratio with oxygen abundance, used as proxy for metallicity, was not observed by Anderson et al. (2015, Figure 13), except for the lowest metallicity bin, where a lower ratio was reported.

In conclusion, there is little doubt that binary stellar evolutionary channels account for a substantial fraction and for the diversity of supernova types, though the interplay of single and binary evolutionary channels is likely to increase the complexity of the supernova phenomenon.

7 TRANSIENTS

Transients related to binary stellar evolution are either outbursts, or other periodic or semi-periodic light changes. Well-known transients include cataclysmic variables such as novae and dwarf novae (Table 1), which are observed locally and are very numerous. Other, more rare transients are



Figure 14. *Hubble Space Telescope* image of the gap transient V 838 Mon, taken on February 8, 2004 (Section 7.2.3). This gap transient is thought to be due to a merger of two stars. The dust illuminated by the outburst is not ejected by the object but has an interstellar origin. Composite image constructed using three filters: F435W (B), F606E (V), F814W (I). North is towards the top-left of the image. The image is 2.4 arcmin across or 4.2 parsec at a distance of 6 pc. *Credit: Hubble Space Telescope program 10089, PI Noll.*

supernovae, which being more luminous can be observed out to much greater distances. Occasionally, a transient is observed that has an unknown nature. These tend to be studied intensely, e.g., V 838 Mon (Figure 14), with over 300 articles since 2002, but seldom form a new class because of their rarity.

7.1. Surveys for transients

Transient surveys have increased the number of known transients and generated a sufficient number of objects that new classes have been established. Even with modest size telescopes, they have revolutionised the field of transient studies and, because many transients are likely binary phenomena, the field of binaries itself. Even before the latest wave of transient surveys, which we detail below, supernova searches were detecting transients that do not squarely fall within the supernova classification. For example, the *Lick Observatory Supernova Search* (LOSS) using a 76-cm robotic telescope (Filippenko et al., 2001).

Examples of more modern dedicated surveys are the *Catalina Real-Time Transient Survey* (CRTS; Drake et al. 2009), the *Palomar Transient Factory* (PTF; Law et al. 2009), *Pan-STARRS1* (Kaiser et al., 2010), and *SkyMapper* (Murphy et al., 2009). All these surveys are optical in nature and use

PASA, 34, e001 (2017) doi:10.1017/pasa.2016.52 1-m-class and 2-m-class telescopes. In addition, surveys designed to detect near Earth objects (e.g., LINEAR, Stokes et al. 2000) are also used to detect transients (Palaversa et al., 2016). There are also transient surveys using non-dedicated telescopes and instruments, usually targeting specific parameter spaces, such as high cadence surveys for fast transients (e.g., *Subaru Hyper Suprime-Cam Survey Optimised for Optical Transients*, SHOOT; Tanaka et al. 2016, or the *High Cadence Transient Survey*, HiTS; Forster et al. 2014).

Upcoming surveys such as the Zwicky transient survey (Smith et al., 2014), will survey 3 750 deg² an hour, 15 times faster than its predecessor the PTF. Finally, the Large Synoptic Survey Telescope (LSST; Ivezic et al. 2008), with an 8.4-m mirror and a plan to scan 30000 deg² of sky every third night, should detect a huge number of phenomena, many of which are currently unknown. Most will be so faint that they will require follow up by high-demand telescopes such as the James Webb Space Telescope or a 30-m class telescope.

Other surveys take different strategies. The *Public European Southern Observatory Spectroscopic Survey of Transient Objects* (PESSTO; Smartt et al. 2015), follows up photometrically and spectroscopically specific transients selected from publicly available sources and wide-field surveys.

At wavelengths other than optical, X-ray transient surveys reveal a range of binary interaction activities, primarily in high-mass X-ray binaries with black hole (e.g., Tetarenko et al., 2016) or neutron star (e.g., Bozzo, Falanga, & Stella, 2008) accretors. The new SPitzer InfraRed Intensive Transients Survey (SPIRITS; Kasliwal et al. 2014) should detect year-long transients produced by slow in-spiral because of outflow from the second Lagrangian point (Pejcha, Metzger, & Tomida, 2016). It can also detect dust formation in explosive events (e.g., in V 1309 Sco, Nicholls et al., 2013) and find transient events that have no optical counterpart. A large number of radio transient surveys have been operational for a long time (e.g., Williams et al., 2013) but the new capabilities of the Australian Square Kilometre Array Pathfinder, ASKAP (e.g. the Variables and Slow Transient, VAST, survey) and eventually the Square Kilometre Array will add a new dimension to the searches (see, e.g., Metzger, Williams, & Berger, 2015).

If we add to these upcoming surveys, the new capability of gravitational wave detection (Section 7.4), we see how their combined power provides us with a new tool to study interacting binaries and connect scattered events into a coherent picture.

7.2. Gap transients

The luminosity gap between the faint and numerous novae and the bright but rarer supernovae is being increasingly filled. Such transients used to be discovered by amateur astronomers (e.g., SN2008S, Arbour & Boles 2008) or serendipitously, as is the case for M31 RV that erupted in 1988 (Rich et al., 1989). Such discoveries were only sporadically followed up. The proliferation of new surveys such as the CRTS and PTF has increased the number of gap transients detected.

We distinguish three types of gap transients following the nomenclature of Blagorodnova et al. (2016): Supernova impostors, thought to be non-terminal eruptions in massive stars such as LBVs; intermediate luminosity optical (or red) transients (ILOTs/ILRTs), explained as faint terminal explosions and luminous red novae (LRNs), which are potential stellar mergers. The terminology ILOT is, however, variably used to encompass all gap transients, for example, by Kashi & Soker (2016), who also envisaged, but not without controversy (Smith et al., 2011b), a more unified interpretation for the entire class. The division above is based on interpretation, rather than on observational characteristics. Whilst a classification system should stay away from interpretation, it is possible that at this time the observational qualities of these transients are still too disparate and the observations too uneven to lead to a proper classification.

7.2.1. Gap transients: supernova impostors

Searches for supernovae have discovered eruptive events thought to be similar to LBV eruptions, which are too rare to be readily observed in our Galaxy. These have been called supernova 'impostors'. Supernova impostors are characterised by type IIn spectra with lower peak luminosities than typical core collapse supernovae ($M_V \sim -13$ instead of ~ -17 ; Van Dyk et al. 2000).

It has been realised in the past decade that there is quite a diversity amongst the supernova impostors. Whilst some have high luminosity and may derive from high mass stars, some may come from stars with lower mass progenitors (Prieto et al., 2008; Thompson et al., 2009) that should not approach the Eddington limit, raising the possibility of alternative pathways to these phenomena, possibly including a binary companion. Some supernova impostors, with sustained high luminosity phases could be powered by an ejection that ploughs into circumstellar material, transforming kinetic energy into luminosity. However, we do not yet have a model that produces the circumstellar shell in the first place.

Examples of the supernova impostor class are η Carinae, R127, and S Doradus (Walborn et al., 2008) in the Large Magellanic Cloud, SN 2009ip (Fraser et al., 2013) or UGT 2773 OT2009-1 (Smith et al., 2016a). These eruptions happen in dusty environments created by past outbursts. Some impostors have been, in turn, interpreted as massive binary stars. For example, the X-ray signature in supernova SN 2010da is consistent with it being a high-mass X-ray binary (Binder et al., 2011, 2016). Some supernova impostors could be powered by repeated interaction in massive eccentric binaries (e.g., Kashi, Soker, & Moskovitz, 2013).

7.2.2. Gap transients: intermediate luminosity optical, or red transients

ILOTs/ILRTs such as SN 2008S (Prieto et al., 2008), NGC 300 2009OT-1 (Bond et al., 2009), or iPTF10fqs (Kasli-

PASA, 34, e001 (2017) doi:10.1017/pasa.2016.52

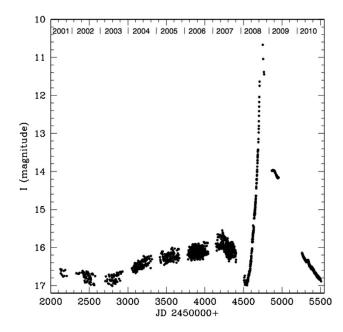


Figure 15. The *I* band light curve of the gap transient V1309 Sco *I*- from Tylenda et al. 2011a, showing a slow rise in brightness over \sim 4 yrs prior to the outburst (Section 7.2.3). The range of brightness seen before the dip at JC24500004500 is due to variability caused by ellipsoidal distortion in the pre-outburst, contact binary. Due to the absence of the binary after the outburst, this is the best observational example of a merger we have to date. *Credit: image from Tylenda et al. (2011a)*

wal et al., 2011) at the luminous end of the gap have been interpreted as faint terminal explosions, because of the complete disappearance of the progenitor after the outburst. They are associated with dusty environments and are tentatively hypothesised to derive from electron-capture supernovae (Botticella et al., 2009) after a short and dusty transition phase lasting approximately 10 000 yrs. Kashi & Soker (2016) interpret ILRTs as less massive versions of supernova impostors and they argue that both groups are non-terminal outbursts due to mass accretion onto a companion in an eccentric orbit. As we already pointed out in Section 4.2.1, this rests on finding a suitable accretion model, which at the moment is beyond our understanding.

7.2.3. Gap transients: luminous red novae

LRNe are thought to be violent binary interactions (Iben & Tutukov, 1992; Soker & Harpaz, 2003). The best studied example is V1309 Sco (Tylenda et al., 2011a, Figure 15), a system discovered serendipitously, but which is in the OGLE field of view hence has a long baseline of pre-outburst observations. V 1309 Sco is very likely be a merger because the light curve before the outburst showed a contact binary, and this binary disappeared after the outburst.

Another well studied example of an LRN is V 838 Mon (Bond et al., 2003), which was followed by several similar outbursts (e.g., Williams et al., 2015). More massive objects can be seen out to larger distances and as such it is likely that these more rare phenomena will be those observed more

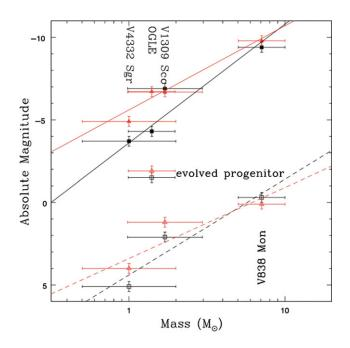


Figure 16. Absolute magnitudes of the progenitors (open symbols) and transient peaks (filled symbols) in the V (squares) and I (triangles) bands, as a function of the progenitor mass estimates for gap transients (Section 7.2). The best power-law fits are also shown. *Credit: adapted from Figure 5 of Kochanek (2014).*

often. An example of a massive transient that likely shared many characteristics with V 838 Mon is M101-OT (Blagorodnova et al., 2016). This object peaked in brightness in 2014 and 2016. Archival photometry shows a binary system with a mass ratio of 0.9 and a total mass of 20 M_{\odot} that underwent a CE phase as the primary ended core hydrogen fusion. The mass of the progenitor fills the gap between the lower mass examples such as V 838 Mon (5–10 M_{\odot}) and the more massive examples such as NGC 4490-OT (30 M_{\odot}; Smith et al., 2016b). A model of the scenario also predicts that the binary survived the CE phase.

Smith et al. (2016b) also point out that NGC 4490-OT fits the correlation between merger mass and peak luminosity discovered by Kochanek (2014, see Figure 16), adding a more massive, more luminous data point. They also show that there could be a correlation between mass, peak luminosity, and the duration of the outburst. Finally, they point out how the light echo spectrum of η Car (Rest et al., 2012) is similar to the spectrum of NGC 4490-OT and that of V 838 Mon at some epoch, connecting LRNe and supernova impostors. They propose that η Car could be an even more massive example within the same correlation, having had a brighter and longer lasting outburst.

7.2.4. Gap transients: sundry

Other gap transients not fitting well within the characteristics of the previous classes are the .Ia supernovae, first conjectured by Bildsten et al. (2007, see also Shen et al. 2010) to be surface detonations on CO WDs following accretion from

PASA, 34, e001 (2017) doi:10.1017/pasa.2016.52 a less massive, companion WD. The best case of such a supernova detected to date was described by Kasliwal et al. (2010).

Another type of gap transients are the 'calcium-rich gap transients'. Like type Ia supernovae, they have no hydrogen, but they tend to be 10–30 times fainter. They have very high calcium abundances, as inferred from their nebular phase spectra. Current (small) samples place them in the outskirts of galaxies (Kasliwal et al., 2012). Theories of their formation abound, but each has at least one serious flaw. For example Perets (2010) suggests that calcium-rich gap transient SN 2005E was a helium detonation on a WD accreting from a helium WD. Such sub-Chandrasehkar detonation models (Woosley & Kasen, 2011) also do not reproduce the light curve. These transients were also explained as the tidal detonation of a low-mass WD, which could produce some of the calcium (Sell et al., 2015): An intermediate-mass black hole passing by the WD in dense cluster environments could trigger the detonation; alternatively the black hole could be in orbit with the WD in a triple system where a wider companion tightens the inner binary.

7.3. Radio transients

The radio-transient sky is still largely unexplored. Fast radio transients are intense, millisecond bursts of uncertain origin, so far detected at 1.2 and 1.6 GHz. Their large dispersion measures and high galactic latitudes suggest that they have a cosmological origin (Lorimer et al., 2007). They are not associated with any known astrophysical object, but candidates include pulsar-planet binaries (Mottez & Zarka, 2014), binary WDs (Kashiyama, Ioka, & Mészáros, 2013), pulsars, and magnetars (Petroff et al., 2015). There are also predictions that neutron star mergers forming a neutron star with a mass larger than the non-rotating limit, may eventually spin down and collapse to form a black hole. As their field lines cross the newly formed horizon, they snap and the resulting outwordly propagating magnetic shock dissipates as a short radio burst (e.g., Ravi & Lasky, 2014, known as the 'blitzar' model). In a different model, neutron star mergers would emit a fast radio burst just before they coalesce, when their magnetic fields become synchronised with the binary rotation (Totani, 2013). If neutron star mergers did indeed produce fast radio transients, then the neutron star-neutron star merger rate should be at the high end of the range predicted (Abadie et al., 2010).

Slow radio transients might include instead supernovae and binary neutron star mergers, as well as tidal disruption of stars by supermassive black holes which, whilst not directly related to binary evolution, shed light on disks and jets (cf. Section 5.1). Surveys of slow transients are planned with a range of instruments (Caleb et al., 2016). The upcoming ASKAP will likely add vital evidence to what is already known by X-ray transient surveys (Macquart, 2014; Donnarumma & Rossi, 2015).

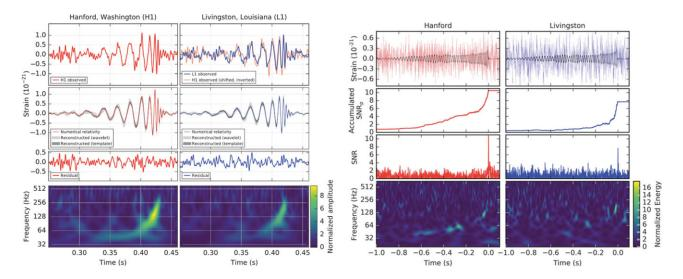


Figure 17. The gravitational-wave events (Section 7.4) of the only two confirmed detections so far: GW150914 (left panel—figure from Abbott et al. (2016d)) and GW151226 (right panel) observed by the LIGO Hanford and Livingston detectors. Left panel: times are shown relative to 2015 September 14 at 09:50:45 UTC. Top row, left: H1 strain. Top row, right: L1 strain. GW150914 arrived first at L1 and 6.9 ms later at H1; for a visual comparison, the H1 data are also shown, shifted in time by this amount and inverted (to account for the detectors' relative orientations). Second row: Gravitational-wave strain projected onto each detector in the 35–350 Hz band. Solid lines show a numerical relativity waveform for a system with parameters consistent with those recovered from GW150914. Shaded areas show 90% credible regions for two independent waveform reconstructions. Third row: Residuals after subtracting the filtered numerical relativity waveform from the filtered detector time series. Bottom row: A time-frequency representation of the strain data, showing the signal frequency increasing over time. Right panel: Times are relative to 2015 December 26 at 03:38:53.648 UTC. First row: Strain data from the two detectors. Also shown (black line) is the best-match template from a non-precessing spin waveform model. Second row: The accumulated peak signal-to-noise ratio as a function of time when integrating from the start of the best-match template, corresponding to a gravitational-wave frequency of 30 Hz, up to its merger time. Third row: Signal-to-noise ratio time series. Fourth row: Time-frequency representation of the strain data around the time of GW151226. In contrast to GW150914, the signal is not easily visible. *Credit: Figure 1 of Abbott et al.* (2016d) and Figure 1 of Abbott et al. (2016b).

7.4. Gravitational wave sources

The historical detection of gravitational waves by the *Advanced Laser Interferometer and Gravitational Wave Observatory*, LIGO, was interpreted as the merging of a binary black hole (Abbott et al., 2016d). Aside from providing a test of general relativity exactly a century after its formulation (Einstein & Sitzungsber, 1916), this detection has opened a new window on the study of binary stars. A phenomenal amount of information has been, and remains to be, derived from these detections (Abbott et al., 2016a). Crucially, this discovery proves the existence of a type of binary that was previously hypothetical.

A gravitational wave passing LIGO alters the differential length, *L*, of the interferometer's perpendicular arms so that the measured difference is $\Delta L(t) = \delta L_x - \delta L_y = h(t)L$, where $L = L_x = L_y$ and *h* is the gravitational-wave strain amplitude projected onto the detector. The first detection took place on the 19th September 2015 and was truly bright with a strain amplitude of 1.0×10^{-21} (Figure 17, left panel). The two black holes were deduced to have masses of 36^{+5}_{-4} M_{\odot} and 29 ± 4 M_{\odot}, whilst the final black hole mass was determined to be 62 ± 4 M_{\odot}; 3.0 ± 0.5 M_{\odot} c^2 was radiated in gravitational waves, with a peak gravitational wave luminosity of $3.6^{+0.5}_{-0.4} \times 10^{56}$ erg s⁻¹ and a luminosity distance of 410^{+160}_{-180} Mpc. The merger must have formed at low metallicity or else the masses of the two black holes would have been

PASA, 34, e001 (2017) doi:10.1017/pasa.2016.52 decreased by stellar winds. It is still not clear whether the merger was a binary coalescence or resulted from a dynamic encounter in young or old dense stellar environment. They either formed at low redshift and merged promptly, or formed at higher redshift but took several gigayears to merge.

A second signal was detected on the 26th December 2015 (Figure 17, right panel). The 'Boxing Day' event was interpreted as the merger of two black holes with initial masses $14.2^{+8.3}_{-3.7} M_{\odot}$ and $7.5 \pm 2.3 M_{\odot}$, and a final black hole mass of $20.8^{+6.1}_{-1.7} M_{\odot}$ (Abbott et al., 2016c). This detection had a strain amplitude of $3.4^{+0.7}_{-0.9} \times 10^{-22}$, smaller than GW150914, and the signal was spread over a longer time interval. The source had a peak luminosity of $3.3^{+0.8}_{-1.6} \times 10^{56} \text{ erg s}^{-1}$, a luminosity distance of 440^{+180}_{-190} Mpc and a source redshift of $0.09^{+0.03}_{-0.04}$.

A third signal was too faint to be classified as a detection and was instead named LTV151012 (Abbott et al., 2016c). Thus, the observing run that took place between 2015 September12 and 2016 January 19 detected two events in the total mass range 4–100 M_{\odot} (Abbott et al., 2016c).

The ability to locate the detected signal to within reasonable areas of the sky (5–20 sq. deg.) is crucial to hunt for electromagnetic counterparts to the gravitational wave source. For this, we must wait for an additional detector with a sensitivity within a factor of two of the other two (Figure 18). At present, it is likely that a third LIGO will be constructed in India (Abbott et al., 2016e).

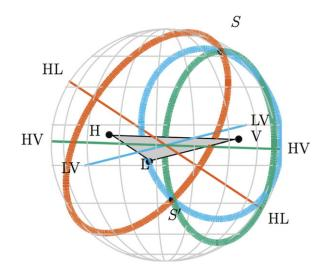


Figure 18. Gravitational wave source localisation (Section 7.4) by triangulation possible for the 3-detector aLIGO-AdV network The three detectors are indicated by black dots, with LIGO Hanford labelled H, LIGO Livingston as L, and Virgo as V. The locus of constant time delay (with associated timing uncertainty) between two detectors forms an annulus on the sky concentric about the baseline between the two sites (labeled by the two detectors). For three detectors, these annuli may intersect in two locations, one coincident with the true source location (S), whilst the other (S') is its mirror image with respect to the geometrical plane passing through the three sites. A precise localisation is key for follow-up observations that seek to identify an electromagnetic signature. *Credit: image adapted from Figure 4 of Abbott et al. (2016e).*

It is likely that gravitational waves from neutron stars mergers will soon be detected. Observed merger rates of neutron stars and black holes will impose new constraints on the physics of binary interactions that precede the merger, including the elusive CE interaction (Section 4.2.1). Forecasts of the LIGO-observable merger rates range between 0.04 and 400 events per year (Abadie et al., 2010). It is likely that the rate is closer to the higher end of estimate range, considering the first detection took place soon after the start of the operations of Advanced LIGO. If an afterglow were to be detected (Loeb, 2016), additional properties such as redshift could open novel tests of cosmology.

Bursts of gravitational waves shorter than 1 s in duration are predicted from core-collapse supernovae (Ott, 2009), neutron stars collapsing to black holes (Baiotti, Hawke, & Rezzolla, 2007), cosmic string cusps (Damour & Vilenkin, 2001), starquakes in magnetars (Mereghetti, 2008), pulsar glitches (Andersson & Comer, 2001), and signals associated with gamma ray bursts (Abadie et al., 2012). We also could expect a gravitational waves signal from sources emitting over long periods of up to hundreds of seconds and most likely associated with non symmetric hydrodynamic instabilities predicted to occur immediately following the formation of a neutron star in a core-collapse supernova (Abbott et al., 2016c).

More importantly, there is no telling what surprises might lurk in this categorically new type of astronomical data which, unless we have been exceedingly lucky, will be plentiful from LIGO, Virgo, and the soon to be built Indian counterpart.

PASA, 34, e001 (2017) doi:10.1017/pasa.2016.52

8 CONCLUSIONS

The governing principles of stars were identified in the first half of the 20th century, when the source of their longevity was determined to be nuclear energy. Since then the understanding of stars has gained in depth and sophistication. As the field of stellar astrophysics matured, it increasingly took on a service role for other fields of astrophysics. For example, in order to determine how our Galaxy formed, 'galactic archeologists' need to track the point and time of origin of millions of stars (e.g., Martell et al., 2016). To do this, they need precision kinematics and abundances of every star, something that has propelled forward studies of stellar structure and resulted in further improvements in the modelling of stellar interiors and photospheres.

In the context of stellar structure and evolution, the effects of companions were typically either not thought severe enough to alter the course of stellar evolution, or they were observed to be so severe to move the star into a class of its own, interesting only to a few scientists. Stellar astrophysicists have been and still are preoccupied with a series of complexities governing processes in single stars, and it is understandable that the effect of binarity be set aside not to complicate matters beyond the point when the system cannot be modelled.

It is only natural that interactions with companions can significantly impact the future evolution of a star. What has been missing to make connections between phenomena and duplicity more concrete are good statistics of the binary fraction, period, and mass ratio distributions, a knowledge that has recently improved. Today, it is clearer that to interpret observations of stars at any evolutionary phase, we must entertain the possibility that an interaction has taken place. Massive stars in particular often interact with companions that can therefore influence every stage of their lives, particularly the phases where they become giants and lose copious mass. Massive stars cause cosmologically detectable outbursts and are key players in injecting energy and momentum into their environments, something that drives galactic evolution. This means that we must strive to include these interactions in theories of massive star evolution.

These realisations have driven an increase of observational platforms (telescopes and surveys). Theoretical codes and methods that have been the pillars of stellar structure and evolution studies have been developed further to include binary interactions, alongside new codes and methods. Binary studies are becoming important not only in stellar evolution, but in a range of other fields in astrophysics, such as the study of jets, applicable to star and planet formation as well as active galactic nuclei, or the production of gravitational waves.

This underscores the importance of an improved theoretical framework to interpret the large amount of observations that are already accumulating. In particular, some of the key phenomena are those grouped under the heading of mass transfer. They are extremely complex and only a great improvement of our modelling capabilities will be able to match observations. 3D modelling is likely necessary, but adding the necessary complexity is still unfeasible. However, algorithms and computer power are both improving dramatically and with it will 3D simulations. As the backbone of simulations' machinery is improved, a concerted effort to keep all branches of binary research working closely alongside is necessary.

One hundred years after Eddington figured out how stars work, we are adding a new ingredient to stellar evolution. Whilst increasing complexity, the inclusion of binary interactions also adds clarity, because now, new and old stellar phenomena have a chance to find an explanation within an expanded stellar evolution paradigm.

ACKNOWLEDGEMENTS

We are grateful to a number of colleagues, including an anonymous referee, who have commented on this manuscript, something that has improved this review. In particular, we thank: Igor Andreoni, Geoff Clayton, JJ Eldridge, Adam Jermyn, Mansi Kasliwal, Tony Moffat, Daniel Price, Ashley Ruiter, Nathan Smith and Noam Soker. OD would like to thank the Australian Research Council's Future Fellowship Programme via grant FT120100452. RGI thanks the UK Science, Technology and Facilities Council for supporting his Rutherford Fellowship, grant number ST/L003910/1. This research has made use of NASA's Astrophysics Data System Service.

REFERENCES

- Aannestad, P. A., & Sion, E. M. 1985, AJ, 90, 1832
- Aarseth, S. J. 2003, Gravitational N-Body Simulations (Cambridge: Cambridge University Press)
- Abadie, J., et al. 2010, CQGra, 27, 173001
- Abadie, J., et al. 2012, ApJ, 760, 12
- Abate, C., Pols, O. R., Izzard, R. G., Mohamed, S. S., & de Mink, S. E. 2013, A&A, 552, A26
- Abbott, B. P., et al. 2016a, ApJ, 818, L22
- Abbott, B. P., et al. 2016b, PhRvL, 116, 241103
- Abbott, B. P., et al. 2016c, ApJL, 818, 22
- Abbott, B. P., et al. 2016d, PhRvL, 116, 061102
- Abbott, B. P., et al. 2016e, LRR, 19
- Agathos, M., Meidam, J., Del Pozzo, W., Li, T. G. F., Tompitak, M., Veitch, J., Vitale, S., & Van Den Broeck, C. 2015, PhRvD, 92, 023012
- Alcock, C., Fristrom, C. C., & Siegelman, R. 1986, ApJ, 302, 462
- Allègre, C., Manhès, G., & Lewin, É. 2001, E&PSL, 185, 49
- Anderson, J. P., James, P. A., Habergham, S. M., Galbany, L., & Kuncarayakti, H. 2015, PASA, 32, 19
- Andersson, N., & Comer, G. L. 2001, PhRvL, 87, 241101
- Arbour, R., & Boles, T. 2008, CBET, 1234
- Ayres, T. R., Harper, G. M., Brown, A., Korhonen, H., Ilyin, I. V., Redfield, S., & Wood, B. E. 2006, ApJ, 644, 464
- Bagnuolo, Jr, W. G., et al. 2006, AJ, 131, 2695
- Bailyn, C. D. 1995, ARA&A, 33, 133
- Baiotti, L., Hawke, I., & Rezzolla, L. 2007, CQGra, 24, S187
- Baron, F., et al. 2012, ApJ, 752, 20
- Barstow, M. A., Barstow, J. K., Casewell, S. L., Holberg, J. B., & Hubeny, I. 2014, MNRAS, 440, 1607
- Bate, M. 1995, PhD thesis, Univ. Cambridge
- Bazán, G., et al. 2003, in ASP Conf. Ser., Vol. 293, 3D Stellar Evolution, ed. S. Turcotte, S. C. Keller, & R. M. Cavallo (San Francisco: ASP), 1

- Bear, E., Kashi, A., & Soker, N. 2011, MNRAS, 416, 1965
- Bear, E., & Soker, N. 2014, MNRAS, 444, 1698
- Belczynski, K., Kalogera, V., Rasio, F. A., Taam, R. E., Zezas, A., Bulik, T., Maccarone, T. J., & Ivanova, N. 2007, ApJS, 662, 504
- Belczyński, K., Mikołajewska, J., Munari, U., Ivison, R. J., & Friedjung, M. 2000, A&AS, 146, 407
- Benvenuto, O. G., & De Vito, M. A. 2004, MNRAS, 352, 249
- Berger, E. 2014, ARA&A, 52, 43
- Beuermann, K., et al. 2011, A&A, 526, A53+
- Bildsten, L., Shen, K. J., Weinberg, N. N., & Nelemans, G. 2007, ApJ, 662, L95
- Binder, B., Williams, B. F., Kong, A. K. H., Gaetz, T. J., Plucinsky, P. P., Dalcanton, J. J., & Weisz, D. R. 2011, ApJ, 739, L51
- Binder, B., Williams, B. F., Kong, A. K. H., Gaetz, T. J., Plucinsky, P. P., Skillman, E. D., & Dolphin, A. 2016, MNRAS, 457, 1636
- Blackman, E. G., & Lucchini, S. 2014, MNRASL, 440, L16
- Blagorodnova, N., et al. 2016, ApJ, accepted
- Blandford, R. D., & Payne, D. G. 1982, MNRAS, 199, 883
- Bode, M. F. & Evans, A. 2012, Classical Novae (Cambridge: Cambridge University Press)
- Boffin, H. M. J., Miszalski, B., Rauch, T., Jones, D., Corradi, R. L. M., Napiwotzki, R., Day-Jones, A. C., & Köppen, J. 2012, Science, 338, 773
- Bond, H. E. 2000, in ASP Conf. Ser., Vol. 199, Asymmetrical Planetary Nebulae II: From Origins to Microstructures, ed. J. H. Kastner, N. Soker, and S. Rappaport (San Francisco: ASP), 115
- Bond, H. E., Bedin, L. R., Bonanos, A. Z., Humphreys, R. M., Monard, L. A. G. B., Prieto, J. L., & Walter, F. M. 2009, ApJ, 695, L154
- Bond, H. E., et al. 2003, Nature, 422, 405
- Booth, R. A., Mohamed, S., & Podsiadlowski, P. 2016, MNRAS, 457, 822
- Bosch-Ramon, V., Barkov, M. V., & Perucho, M. 2015, A&A, 577, A89
- Botticella, M. T., et al. 2009, MNRAS, 398, 1041
- Bozzo, E., Falanga, M., & Stella, L. 2008, ApJ, 683, 1031
- Briggs, G. P., Ferrario, L., Tout, C. A., Wickramasinghe, D. T., & Hurley, J. R. 2015, MNRAS, 447, 1713
- Bright, S. N., Chesneau, O., Clayton, G. C., De Marco, O., Leão, I. C., Nordhaus, J., & Gallagher, J. S. 2011, MNRAS, 414, 1195
- Bryan, G. L., et al. & The Enzo Collaboration 2014, ApJS, 211, 19
- Budding, E., Erdem, A., Çiçek, C., Bulut, I., Soydugan, F., Soydugan, E., Bakiş, V., & Demircan, O. 2004, A&A, 417, 263
- Bujarrabal, V., Castro-Carrizo, A., Alcolea, J., & Sánchez Contreras, C. 2001, A&A, 377, 868
- Bujarrabal, V., Castro-Carrizo, A., Alcolea, J., Van Winckel, H., Sánchez Contreras, C., Santander-García, M., Neri, R., & Lucas, R. 2013, A&A, 557, L11
- Burgasser, A. J., Kirkpatrick, J. D., Cruz, K. L., Reid, I. N., Leggett, S. K., Liebert, J., Burrows, A., & Brown, M. E. 2006, ApJS, 166, 585
- Caleb, M., et al. 2016, MNRAS, 458, 718
- Cao, Y., et al. 2013, ApJ, 775, L7
- Cao, Y., et al. 2015, Nature, 521, 328
- Carlberg, J. K., Majewski, S. R., & Arras, P. 2009, ApJ, 700, 832
- Charpinet, S., et al. 2011, Nature, 480, 496
- Chayer, P. 2014, MNRAS, 437, L95
- Chayer, P., Fontaine, G., & Wesemael, F. 1995, ApJS, 99, 189
- Chen, H.-L., Woods, T. E., Yungelson, L. R., Gilfanov, M., & Han, Z. 2014, MNRAS, 445, 1912
- Chesneau, O., et al. 2007, A&A, 473, L29

- Chiavassa, A., Freytag, B., Masseron, T., & Plez, B. 2011, A&A, 535, A22
- Ciardullo, R. 2010, PASA, 27, 149
- Ciardullo, R., Sigurdsson, S., Feldmeier, J. J., & Jacoby, G. H. 2005, ApJ, 629, 499
- Claeys, J. S. W., Pols, O. R., Izzard, R. G., Vink, J., & Verbunt, F. W. M. 2014, A&A, 563, A83
- Clark, J. S., Larionov, V. M., & Arkharov, A. 2005, A&A, 435, 239
- Clayton, G. C. 1996, PASP, 108, 225
- Clayton, G. C., De Marco, O., Nordhaus, J., Green, J., Rauch, T., Werner, K., & Chu, Y.-H. 2014, AJ, 147, 142
- Clayton, G. C., Geballe, T. R., Herwig, F., Fryer, C., & Asplund, M. 2007, ApJ, 662, 1220
- Conti, P. S. 1978, ARA&A, 16, 371
- Corradi, R. L. M., & Schwarz, H. E. 1995, A&A, 293, 871
- Cristini, A., Hirschi, R., Georgy, C., Meakin, C., Arnett, D., & Viallet, M. 2015, in IAU Symp., Vol. 307, eds. G. Meynet, C. Georgy, J. Groh, & P. Stee (Geneva: IAU), 98
- Cropper, M. 1990, SSRv, 54, 195
- Crowther, P. A. 2007, ARA&A, 45, 177
- Crowther, P. A. 2013, MNRAS, 428, 1927
- Crowther, P. A., et al. 2016, MNRAS, 458, 624
- Crowther, P. A., et al. 2000, ApJ, 538, L51
- Crowther, P. A., Schnurr, O., Hirschi, R., Yusof, N., Parker, R. J., Goodwin, S. P., & Kassim, H. A. 2010, MNRAS, 408, 731
- Damour, T., & Vilenkin, A. 2001, PhRvD, 64, 064008
- Davis, P. J., Siess, L., & Deschamps, R. 2013, A&A, 556, A4
- De Donder, E., & Vanbeveren, D. 2004, NewAR, 48, 861
- de Donder, E., Vanbeveren, D., & van Bever, J. 1997, A&A, 318, 812
- de Koter, A., Lamers, H. J. G. L. M., & Schmutz, W. 1996, A&A, 306, 501
- De Marco, O. 2009, PASP, 121, 316
- De Marco, O., Passy, J.-C., Frew, D. J., Moe, M., & Jacoby, G. H. 2015, MNRAS, 428, 2118
- De Marco, O., Passy, J.-C., Moe, M., Herwig, F., Mac Low, M.-M., & Paxton, B. 2011, MNRAS, 411, 2277
- de Mink, S. E., Sana, H., Langer, N., Izzard, R. G., & Schneider, F. R. N. 2014, ApJ, 782, 7
- de Vries, N., Portegies Zwart, S., & Figueira, J. 2014, MNRAS, 438, 1909
- Deroo, P. et al. 2006, A&A, 450, 181
- Detmers, R. G., Langer, N., Podsiadlowski, P., & Izzard, R. G. 2008, A&A, 484, 831
- Dominik, M., Belczynski, K., Fryer, C., Holz, D. E., Berti, E., Bulik, T., Mandel, I., & O'Shaughnessy, R. 2012, ApJ, 759, 52
- Donnarumma, I., & Rossi, E. M. 2015, ApJ, 803, 36
- Dosopoulou, F., & Kalogera, V. 2016a, ApJ, 825, 70
- Dosopoulou, F., & Kalogera, V. 2016b, ApJ, 825, 71
- Dotter, A., & Chaboyer, B. 2003, ApJ, 596, 496
- Draine, B. T. 2009, in ASP Conf. Ser., Vol. 414, Cosmic Dust Near and Far, ed. T. Henning, E. Grün, & J. Steinacker (San Francisco: ASP), 453
- Drake, A. J., et al. 2009, ApJ, 696, 870
- Drechsel, H., et al. 2001, A&A, 379, 893
- Duchêne, G. & Kraus, A. 2013, ARA&A, 51, 269
- Dufour, P., Kilic, M., Fontaine, G., Bergeron, P., Melis, C., & Bochanski, J. 2012, ApJ, 749, 6
- Duquennoy, A., & Mayor, M. 1991, A&A, 248, 485
- Edgar, R. 2004, NewAR, 48, 843

- Eggen, O. J., & Iben, Jr, I. 1989, AJ, 97, 431
- Eggleton, P. P. 1971, MNRAS, 151, 351
- Eggleton, P. P. 1972, MNRAS, 156, 361
- Einstein, A., & Sitzungsber, K. 1916, Preuss. Akad. Wiss., 1,061102
- Eldridge, J. J., Fraser, M., Maund, J. R., & Smartt, S. J. 2015, MNRAS, 446, 2689
- Eldridge, J. J., Fraser, M., Smartt, S. J., Maund, J. R., & Crockett, R. M. 2013, MNRAS, 436, 774
- Eldridge, J. J., Izzard, R. G., & Tout, C. A. 2008, MNRAS, 384, 1109
- Espinosa Lara, F., & Rieutord, M. 2013, A&A, 552, A35
- Farihi, J., Brinkworth, C. S., Gänsicke, B. T., Marsh, T. R., Girven, J., Hoard, D. W., Klein, B., & Koester, D. 2011, ApJ, 728, L8
- Farihi, J., Gänsicke, B. T., & Koester, D. 2013, Science, 342, 218
- Farihi, J., Jura, M., & Zuckerman, B. 2009, ApJ, 694, 805
- Figer, D. F., McLean, I. S., & Morris, M. 1999, ApJ, 514, 202
- Filippenko, A. V., Li, W. D., Treffers, R. R., & Modjaz, M. 2001, in ASP Conf. Ser., Vol. 246, IAU Colloq. 183: Small Telescope Astronomy on Global Scales, eds. B. Paczynski, W.-P. Chen, & C. Lemme (San Francisco: ASP), 121
- Fink, M., et al. 2014, MNRAS, 438, 1762
- Foellmi, C., Moffat, A. F. J., & Guerrero, M. A. 2003, MNRAS, 338, 1025
- Foley, R. J., Berger, E., Fox, O., Levesque, E. M., Challis, P. J., Ivans, I. I., Rhoads, J. E., & Soderberg, A. M. 2011, ApJ, 732, 32
- Forster, F., Maureira, J. C., Gonzalez-Gaitan, S., & Galbany, L. 2014, ATel, 5949
- Fraser, M., et al. 2013, MNRAS, 433, 1312
- Freytag, B., Steffen, M., & Dorch, B. 2002, AN, 323, 213
- Fryer, C. L., Rockefeller, G., & Warren, M. S. 2006, ApJ, 643, 292
- Fryxell, B., et al. 2000, ApJS, 131, 273
- Fuhrmann, K., & Chini, R. 2012, ApJS, 203, 30
- Fuhrmann, K., & Chini, R. 2015, ApJ, 809, 107
- Gal-Yam, A. & Leonard, D. C. 2009, Nature, 458, 865
- Gallagher, J. S. 1989, in Astrophysics and Space Science Library, IAU Colloq. 113, Vol. 157, Physics of Luminous Blue Variables, eds. K. Davidson, A. F. J. Moffat, & H. J. G. L. M. Lamers (Dordrecht: Kluwer), 185
- Gänsicke, B. T., Koester, D., Farihi, J., Girven, J., Parsons, S. G., & Breedt, E. 2012, MNRAS, 424, 333
- García-Segura, G., Langer, N., Różyczka;, M., & Franco, J. 1999, ApJ, 517, 767
- García-Segura, G., Villaver, E., Langer, N., Yoon, S.-C., & Manchado, A. 2014, ApJ, 783, 74
- Gaulme, P., & Jackiewicz, J. 2013, in ASP Conf. Ser., Vol. 478, Fifty Years of Seismology of the Sun and Stars, eds. K. Jain, S. C. Tripathy, F. Hill, J. W. Leibacher, & A. A. Pevtsov (San Francisco: ASP), 391
- Geller, A. M., Hurley, J. R., & Mathieu, R. D. 2013, AJ, 145, 8
- Geller, A. M., & Mathieu, R. D. 2012, AJ, 144, 54
- Geller, A. M., Mathieu, R. D., Braden, E. K., Meibom, S., Platais, I., & Dolan, C. J. 2010, AJ, 139, 1383
- Geller, A. M., Mathieu, R. D., Harris, H. C., & McClure, R. D. 2008, AJ, 135, 2264
- Glebbeek, E., Gaburov, E., de Mink, S. E., Pols, O. R., & Portegies Zwart, S. F. 2009, A&A, 497, 255
- Glebbeek, E., Gaburov, E., Portegies Zwart, S., & Pols, O. R. 2013, MNRAS, 434, 3497
- Glebbeek, E., Pols, O. R., & Hurley, J. R. 2008, A&A, 488, 1007
- Goldreich, P. 1963, MNRAS, 126, 257

Chesneau, O., et al. 2014, A&A, 569, L3

- Gosset, E., & Nazé, Y. 2016, A&A, 590, A113
- Gosset, E., Royer, P., Rauw, G., Manfroid, J., & Vreux, J.-M. 2001, MNRAS, 327, 435
- Gräfener, G., Owocki, S. P., & Vink, J. S. 2012, A&A, 538, A40
- Grether, D., & Lineweaver, C. H. 2006, ApJ, 640, 1051
- Groh, J. H., Hillier, D. J., Damineli, A., Whitelock, P. A., Marang, F., & Rossi, C. 2009, ApJ, 698, 1698
- Hambleton, K., Beck, P., Bloemen, S., Vos, J., Prsa, A., Kurtz, D., & Aerts, C. 2013, BAAS, 45, 403.01
- Hamers, A. S., Pols, O. R., Claeys, J. S. W., & Nelemans, G. 2013, MNRAS, 430, 2262
- Han, Z., Podsiadlowski, P., & Eggleton, P. P. 1995, MNRAS, 272, 800
- Han, Z., Podsiadlowski, P., Maxted, P. F. L., Marsh, T. R., & Ivanova, N. 2002, MNRAS, 336, 449
- Handler, G., Prinja, R. K., Urbaneja, M. A., Antoci, V., Twicken, J. D., & Barclay, T. 2013, MNRAS, 430, 2923
- Heber, U. 2009, ARA&A, 47, 211
- Heger, A., Fryer, C. L., Woosley, S. E., Langer, N., & Hartmann, D. H. 2003, ApJ, 591, 288
- Heger, A., Langer, N., & Woosley, S. E. 2000, ApJ, 528, 368
- Hendrix, T., Keppens, R., van Marle, A. J., Camps, P., Baes, M., & Meliani, Z. 2016, MNRAS, 460, 3975
- Henry, T. J., Jao, W.-C., Subasavage, J. P., Beaulieu, T. D., Ianna, P. A., Costa, E., & Méndez, R. A. 2006, AJ, 132, 2360
- Hermes, J. J., et al. 2015, MNRAS, 451, 1701
- Herwig, F., Woodward, P. R., Lin, P.-H., Knox, M., & Fryer, C. 2014, ApJ, 792, L3
- Hillebrandt, W. & Niemeyer, J. C. 2000, ARA&A, 38, 191
- Hillwig, T., Jones, D., De Marco, O., Bond, H., Margheim, S., & Frew, D. 2016a, ApJ, in press
- Hillwig, T. C., Bond, H. E., Frew, D. J., Schaub, S. C., & Bodman, E. H. L. 2016b, AJ, 152, 34
- Hinse, T. C., Goździewski, K., Lee, J. W., Haghighipour, N., & Lee, C.-U. 2012, AJ, 144, 34
- Horner, J., Wittenmyer, R. A., Hinse, T. C., Marshall, J. P., Mustill, A. J., & Tinney, C. G. 2013, MNRAS, 435, 2033
- Huarte-Espinosa, M., Frank, A., Blackman, E. G., Ciardi, A., Hartigan, P., Lebedev, S. V., & Chittenden, J. P. 2012, ApJ, 757, 66
- Humphreys, R. M., & Davidson, K. 1994, PASP, 106, 1025
- Hurley, J. R., Pols, O. R., & Tout, C. A. 2000, MNRAS, 315, 543
- Hurley, J. R., Tout, C. A., Aarseth, S. J., & Pols, O. R. 2001, MNRAS, 323, 630
- Hurley, J. R., Tout, C. A., & Pols, O. R. 2002, MNRAS, 329, 897
- Hut, P. 1981, A&A, 99, 126
- Iaconi, R., Reichardt, T., Staff, J., De Marco, O., Passy, J.-C., Price,
 D., & Wurster, J. 2016, MNRAS, accepted, arXiv: 1603.01953
 Ibeling, D., & Heger, A. 2013, ApJ, 765, L43
- Iben, Jr, I. 1999, in ASP Conf. Ser., Vol. 179, Eta Carinae at The Millennium, eds. J. A. Morse, R. M. Humphreys, & A. Damineli (San Francisco: ASP), 367
- Iben, Jr, I., & Tutukov, A. V. 1992, ApJ, 389, 369
- Iben, I. J., & Livio, M. 1993, PASP, 105, 1373
- Iping, R. C., Sonneborn, G., Gull, T. R., Massa, D. L., & Hillier, D. J. 2005, ApJ, 633, L37
- Ishibashi, K., Corcoran, M. F., Davidson, K., Swank, J. H., Petre, R., Drake, S. A., Damineli, A., & White, S. 1999, ApJ, 524, 983 Ivanova, N., et al. 2013, A&ARv, 21, 59
- Ivanova, N., & Nandez, J. L. A. 2016, MNRAS, 462, 362
- Ivezic, Z., et al. & LSST Collaboration 2008, SerAJ, 176, 1

- Izzard, R. G., Dray, L. M., Karakas, A. I., Lugaro, M., & Tout, C. A. 2006, A&A, 460, 565
- Izzard, R. G., Glebbeek, E., Stancliffe, R. J., & Pols, O. R. 2009, A&A, 508, 1359
- Izzard, R. G., Jeffery, C. S., & Lattanzio, J. 2007, A&A, 470, 661
- Izzard, R. G., Ramirez-Ruiz, E., & Tout, C. A. 2004, MNRAS, 348, 1215
- Jaisawal, G. K., & Naik, S. 2015, MNRAS, 448, 620
- Jeffery, C. S., & Pollacco, D. L. 1998, MNRAS, 298, 179
- Jessberger, E. K., Christoforidis, A., & Kissel, J. 1988, Nature, 332, 691
- Jones, D., Boffin, H. M. J., Miszalski, B., Wesson, R., Corradi, R. L. M., & Tyndall, A. A. 2014a, A&A, 562, A89
- Jones, D., Santander-Garcia, M., Boffin, H. M. J., Miszalski, B., & Corradi, R. L. M. 2014b, in Proc. of Asymmetrical Planetary Nebulae VI Conference, eds. C. Morisset, G. Delgado-Inglado, & S. Torres-Peimbert (Mexico City: Universidad Nacional Autonoma de Mexico), 43
- Jorissen, A. 2003, in ASP Conf. Proc. Ser., Vol. 303, Symbiotic Stars Probing Stellar Evolutions, eds. R. L M. Corradi, R. Mikolajewska, & T. J. Mahoney (San Francisco: ASP), 25
- Jorissen, A., et al. 2016, A&A, 586, A158
- Jura, M., Xu, S., Klein, B., Koester, D., & Zuckerman, B. 2012, ApJ, 750, 69
- Kaiser, N., et al. 2010, in Proc. SPIE, Vol. 7733, Ground-based and Airborne Telescopes III, eds. L. M. Stepp, R. Gilmozzi, & H. J. Hall (Bellingham: SPIE), 77330E
- Karakas, A. I., van Raai, M. A., Lugaro, M., Sterling, N. C., & Dinerstein, H. L. 2009, ApJ, 690, 1130
- Kashi, A., & Soker, N. 2016, RAA, 16, 014
- Kashi, A., Soker, N., & Moskovitz, N. 2013, MNRAS, 436, 2484
- Kashiyama, K., Ioka, K., & Mészáros, P. 2013, ApJ, 776, L39
- Kasliwal, M. M. 2012, PASA, 29, 482
- Kasliwal, M. M., Cenko, S. B., Kulkarni, S. R., Ofek, E. O., Quimby, R., & Rau, A. 2011, ApJ, 735, 94
- Kasliwal, M. M., et al. 2012, ApJ, 755, 161
- Kasliwal, M. M., et al. 2010, ApJ, 723, L98
- Kasliwal, M. M., et al. 2014, ATel, 6644
- Kervella, P., et al. 2015, A&A, 578, A77
- Kim, H. & Taam, R. E. 2012, ApJ, 759, L22
- Kiminki, D. C. & Kobulnicky, H. A. 2012, ApJ, 751, 4
- Kingsburgh, R. L. & Barlow, M. J. 1994, MNRAS, 271, 257
- Kippenhahn, B., Weigert, A., & Hofmeister, E. 1967, in Methods in Computational Physics, Methods in Computational Physics, eds. B. Alder, S. Fernbach, & M. Rothenberg (Vol. 7, New York: Academic), 129
- Klein, B., Jura, M., Koester, D., & Zuckerman, B. 2011, ApJ, 741, 64
- Kobulnicky, H. A. et al. 2014, ApJS, 213, 34
- Kobulnicky, H. A., et al. 2012, ApJ, 756, 50
- Kochanek, C. S. 2014, ApJ, 785, 28
- Kochanek, C. S., Szczygiel, D. M., & Stanek, K. Z. 2011, ApJ, 737, 76
- Koester, D. 2009, A&A, 498, 517
- Koester, D., Gänsicke, B. T., & Farihi, J. 2014, A&A, 566, A34
- Kopal, Z. 1955, AnAp, 18, 379
- Kouwenhoven, M. B. N., Brown, A. G. A., Portegies Zwart, S. F., & Kaper, L. 2007, A&A, 474, 77
- Kouwenhoven, M. B. N., Brown, A. G. A., Zinnecker, H., Kaper, L., & Portegies Zwart, S. F. 2005, A&A, 430, 137
- Kramer, M., et al. 2006, Science, 314, 97

- Kuruwita, R. L., Staff, J., & De Marco, O. 2016, MNRAS, 461, 486
- Kuzuhara, M., et al. 2013, ApJ, 774, 11
- Kwitter, K. B., et al. 2014, RMxAA, 50, 203
- Lajoie, C.-P., & Sills, A. 2011a, ApJ, 726, 66
- Lajoie, C.-P., & Sills, A. 2011b, ApJ, 726, 67
- Lamers, H. J. G. L. M., & Nugis, T. 2002, A&A, 395, L1
- Langer, N. 2012, ARA&A, 50, 107
- Law, N. M., et al. 2009, PASP, 121, 1395
- Leibundgut, B. 2001, ARA&A, 39, 67
- Liebert, J., Bergeron, P., & Holberg, J. B. 2005, ApJS, 156, 47
- Lipunov, V. M., Postnov, K. A., Prokhorov, M. E., & Bogomazov, A. I. 2009, ARep, 53, 915
- Liu, Q. Z., van Paradijs, J., & van den Heuvel, E. P. J. 2006, A&A, 455, 1165
- Livio, M., & Soker, N. 1988, ApJ, 329, 764
- Lodato, G., & Price, D. J. 2010, MNRAS, 405, 1212
- Loeb, A. 2016, ApJ, 819, L21
- Lombardi, Jr, J. C., Holtzman, W., Dooley, K. L., Gearity, K., Kalogera, V., & Rasio, F. A. 2011, ApJ, 737, 49
- Lorimer, D. R., Bailes, M., McLaughlin, M. A., Narkevic, D. J., & Crawford, F. 2007, Science, 318, 777
- Lucy, L. B., & Ricco, E. 1979, AJ, 84, 401
- Lynden-Bell, D. 2003, MNRAS, 341, 1360
- Lynden-Bell, D. 2006, MNRAS, 369, 1167
- Macquart, J.-P. 2014, PASA, 31, e031
- Madappatt, N., De Marco, O., & Villaver, E. 2016, MNRAS, 470, 317
- Maercker, M., et al. 2012, Nature, 490, 232
- Maoz, D., Mannucci, F., & Nelemans, G. 2014, ARA&A, 52, 107
- Marchenko, S. V., & Moffat, A. F. J. 2007, in ASP Conf. Ser., Vol. 367, Massive Stars in Interactive Binaries, eds. N. St.-Louis & A. F. J. Moffat (San Francisco: ASP), 213
- Marcy, G. W., Cochran, W. D., & Mayor, M. 2000, in Protostars and Planets IV, ed. Mannings, V., Boss, A.P., Russell, S. S. (Tucson: University of Arizona Press), 1285
- Marion, G. H., et al. 2016, ApJ, 820, 92
- Martell, S., et al. 2016, MNRAS, submitted, arXiv:1609.02822
- Martin, J. C., Davidson, K., Humphreys, R. M., Hillier, D. J., & Ishibashi, K. 2006, ApJ, 640, 474
- Massey, P. 2003, ARA&A, 41, 15
- Maxted, P. f. L., Heber, U., Marsh, T. R., & North, R. C. 2001, MNRAS, 326, 1391
- McClure, R. D. 1983, ApJ, 268, 264
- McClure, R. D. 1997, PASP, 109, 256
- McClure, R. D., Fletcher, J. M., & Nemec, J. M. 1980, ApJ, 238, L35
- Meakin, C. A., & Arnett, D. 2007, ApJ, 667, 448
- Mehner, A., Davidson, K., Ferland, G. J., & Humphreys, R. M. 2010, ApJ, 710, 729
- Meibom, S., et al. 2009, AJ, 137, 5086
- Menon, A., Herwig, F., Denissenkov, P. A., Clayton, G. C., Staff, J., Pignatari, M., & Paxton, B. 2013, ApJ, 772, 59
- Mereghetti, S. 2008, A&ARv, 15, 225
- Merle, T., Jorissen, A., Van Eck, S., Masseron, T., & Van Winckel, H. 2016, A&A, 586, A151
- Metzger, B. D., Williams, P. K. G., & Berger, E. 2015, ApJ, 806, 224
- Mikolajewska, J. 2010, in Proc. of Physics of Accreting Compact Binaries (Kyoto: Kyoto University), arXiv: 1011.5657
- Miroshnichenko, A. S. 2007, ApJ, 667, 497

- Miszalski, B., Acker, A., Moffat, A. F. J., Parker, Q. A., & Udalski, A. 2009a, A&A, 496, 813
- Miszalski, B., Acker, A., Parker, Q. A., & Moffat, A. F. J. 2009b, A&A, 505, 249
- Moe, M., & Di Stefano, R. 2015, ApJ, 801, 113
- Moe, M., & Di Stefano, R. 2016, eprints, arXiv:1606.05347
- Mohamed, S., Mackey, J., & Langer, N. 2012, A&A, 541, A1
- Mohamed, S., & Podsiadlowski, P. 2007, in ASP Conf. Ser., Vol. 372, 15th European Workshop on White Dwarfs, eds. R. Napiwotzki & M. R. Burleigh (San Francisco: ASP), 397
- Mohamed, S., & Podsiadlowski, P. 2012, BaltA, 21, 88
- Moneti, A., Glass, I. S., & Moorwood, A. F. M. 1994, MNRAS, 268, 194
- Monnier, J. D., Tuthill, P. G., & Danchi, W. C. 1999, ApJ, 525, L97
- Monnier, J. D., Tuthill, P. G., Danchi, W. C., Murphy, N., & Harries, T. J. 2007, ApJ, 655, 1033
- Morton, D. C. 1967, ApJ, 147, 1017
- Mottez, F., & Zarka, P. 2014, A&A, 569, A86
- Murphy, S., Keller, S., Schmidt, B., Tisserand, P., Bessell, M., Francis, P., & Costa, G. D. 2009, in ASP Conf. Ser., Vol. 404, The 8th Pacific Rim Conference on Stellar Astrophysics: A Tribute to Kam-Ching Leung, eds. S. J. Murphy & M. S. Bessell (San Francisco: ASP), 356
- Mustill, A. J., & Villaver, E. 2012, ApJ, 761, 121
- Nandez, J. L. A., & Ivanova, N. 2016, MNRAS, 460, 3992
- Nandez, J. L. A., Ivanova, N., & Lombardi, J. C. 2015, MNRAS, 450, L39
- Nelemans, G. 2005, in ASP Conf. Ser., Vol. 330, The Astrophysics of Cataclysmic Variables and Related Objects, eds. J.-M. Hameury & J.-P. Lasota (San Francisco: ASP), 27
- Nelemans, G., et al. 2005, A&A, 440, 1087
- Nelemans, G., & Tauris, T. M. 1998, A&A, 335, L85
- Nelson, L. 2012, JPhCS, 341, 012008
- Nicholls, C. P., et al. 2013, MNRAS, 431, L33
- Nicholls, C. P., & Wood, P. R. 2012, MNRAS, 421, 2616
- Nie, J. D., Wood, P. R., & Nicholls, C. P. 2012, MNRAS, 423, 2764
- Niedzielski, A., et al. 2015, A&A, 573, A36
- Nordhaus, J., & Blackman, E. G. 2006, MNRAS, 370, 2004
- Nordhaus, J., Blackman, E. G., & Frank, A. 2007, MNRAS, 376, 599
- O'Brien, D. P., et al. 2011, ApJ, 728, 111
- Ohlmann, S. T., Röpke, F. K., Pakmor, R., & Springel, V. 2016a, ApJ, 816, L9
- Ohlmann, S. T., Röpke, F. K., Pakmor, R., Springel, V., & Müller, E. 2016b, MNRAS, 462, L121
- Okuda, H., et al. 1990, ApJ, 351, 89
- Osaki, Y. 1996, PASP, 108, 39
- Ott, C. D. 2009, CQGra, 26, 063001
- Packet, W. 1981, A&A, 102, 17
- Paczyński, B. 1966, AcA, 16, 231
- Paczynski, B. 1976, in IAU Symp., Vol. 73, Structure and Evolution of Close Binary Systems, ed. P. Eggleton, S. Mitton, & J. Whelan (Dordrecht: D. Reidel Publishing Co.), 75
- Palaversa, L., Gezari, S., Sesar, B., Stuart, J. S., Wozniak, P., Holl, B., & Ivezić, Ž. 2016, ApJ, 819, 151
- Parker, Q. A., et al. 2006, MNRAS, 373, 79
- Parsons, S. G., et al. 2010, MNRAS, 407, 2362
- Parsons, S. G., et al. 2014, MNRAS, 438, L91
- Passy, J.-C., et al. 2012a, ApJ, 744, 52
- Passy, J.-C., Mac Low, M. M., & De Marco, O. 2012b, ApJL, 759, 30

- Patat, F., et al. 2007, Science, 317, 924
- Paxton, B., et al. 2015, ApJS, 220, 15
- Pejcha, O., Metzger, B. D., & Tomida, K. 2016, MNRAS, 455, 4351
- Pelupessy, F. I. 2005, PhD thesis, Leiden Observatory, Leiden University.
- Pelupessy, F. I., Jänes, J., & Portegies Zwart, S. 2012, NewA, 17, 711
- Perets, H. B. 2010, ApJ, submitted, arXiv:1001.0581
- Pérez-Sánchez, A. F., & Vlemmings, W. H. T. 2013, A&A, 551, A15
- Petroff, E., et al. 2015, MNRAS, 454, 457
- Phillips, M. M. 1993, ApJ, 413, L105
- Piersanti, L., Cabezón, R. M., Zamora, O., Domínguez, I., García-Senz, D., Abia, C., & Straniero, O. 2010, A&A, 522, A80
- Podsiadlowski, P., Ivanova, N., Justham, S., & Rappaport, S. 2010, MNRAS, 406, 840
- Podsiadlowski, P., Joss, P. C., & Hsu, J. J. L. 1992, ApJ, 391, 246
- Podsiadlowski, P., Rappaport, S., & Pfahl, E. D. 2002, ApJ, 565, 1107
- Politano, M., & Weiler, K. P. 2007, ApJ, 665, 663
- Pols, O. R., Schröder, K.-P., Hurley, J. R., Tout, C. A., & Eggleton, P. P. 1998, MNRAS, 298, 525
- Portegies Zwart, S., et al. 2009, NewA, 14, 369
- Portegies Zwart, S. F., & Verbunt, F. 1996, A&A, 309, 179
- Porth, O., Xia, C., Hendrix, T., Moschou, S. P., & Keppens, R. 2014, ApJS, 214, 4
- Potter, A. T., Chitre, S. M., & Tout, C. A. 2012, MNRAS, 424, 2358
- Potter, S. B., et al. 2011, MNRAS, 416, 2202
- Prieto, J. L., et al. 2008, ApJ, 681, L9
- Pringle, J. E., & Wade, R. A. 1985, Interacting binary stars (Cambridge: Cambridge University Press)
- Privitera, G., Meynet, G., Eggenberger, P., Vidotto, A. A., Villaver, E., & Bianda, M. 2016, A&A, 593, A128
- Prša, A., et al. 2011, AJ, 141, 83
- Quataert, E., Fernández, R., Kasen, D., Klion, H., & Paxton, B. 2016, MNRAS, 458, 1214
- Raghavan, D., et al. 2010, ApJS, 190, 1
- Rauw, G., Vreux, J.-M., & Bohannan, B. 1999, ApJ, 517, 416
- Ravi, V., & Lasky, P. D. 2014, MNRAS, 441, 2433
- Rest, A., et al. 2012, Nature, 482, 375
- Rich, R. M., Mould, J., Picard, A., Frogel, J. A., & Davies, R. 1989, ApJ, 341, L51
- Richardson, N. D., et al. 2016, MNRAS, 461, 4115
- Ricker, P. M., & Taam, R. E. 2008, ApJ, 672, L41
- Ricker, P. M., & Taam, R. E. 2012, ApJ, 746, 74
- Riebel, D., Meixner, M., Fraser, O., Srinivasan, S., Cook, K., & Vijh, U. 2010, ApJ, 723, 1195
- Rosswog, S., Korobkin, O., Arcones, A., Thielemann, F.-K., & Piran, T. 2014, MNRAS, 439, 744
- Ruiter, A. J., Belczynski, K., Sim, S. A., Seitenzahl, I. R., & Kwiatkowski, D. 2014, MNRAS, 440, L101
- Sana, H., et al. 2012a, Science, 337, 444
- Sana, H., Lacour, S., Le Bouquin, J., de Koter, A., Moni-Bidin, C., Muijres, L., Schnurr, O., & Zinnecker, H. 2012b, in ASP Conf. Ser., Vol. 465. Proc. of a Scientific Meeting in Honor of Anthony F. J. Moffat, eds. L. Drissen, C. Robert, N. St-Louis, & A. F. J. Moffat (San Francisco: ASP), 363
- Sandquist, E. L., Dokter, J. J., Lin, D. N. C., & Mardling, R. A. 2002, ApJ, 572, 1012
- Sandquist, E. L., Taam, R. E., & Burkert, A. 2000, ApJ, 533, 984

- Sandquist, E. L., Taam, R. E., Chen, X., Bodenheimer, P., & Burkert, A. 1998, ApJ, 500, 909
- Schaefer, B. E., & Pagnotta, A. 2012, Nature, 481, 164
- Schneider, F. R. N., et al. 2014, ApJ, 780, 117
- Sell, P. H., Maccarone, T. J., Kotak, R., Knigge, C., & Sand, D. J. 2015, MNRAS, 450, 4198
- Sepinsky, J. F., Willems, B., Kalogera, V., & Rasio, F. A. 2007, ApJ, 667, 1170
- Sepinsky, J. F., Willems, B., Kalogera, V., & Rasio, F. A. 2009, ApJ, 702, 1387
- Sepinsky, J. F., Willems, B., Kalogera, V., & Rasio, F. A. 2010, ApJ, 724, 546
- Setiawan, J., da Silva, L., Pasquini, L., Hatzes, A. P., von der Luhe, O., Girardi, L., & Guenther, E. 2004, in ASP Conf. Ser., Vol. 318, Spectroscopically and Spatially Resolving the Components of the Close Binary Stars, eds. R. W. Hilditch, H. Hensberge, & K. Pavlovski (San Francisco: ASP), 283
- Shara, M. M., Faherty, J. K., Zurek, D., Moffat, A. F. J., Gerke, J., Doyon, R., Artigau, E., & Drissen, L. 2012, AJ, 143, 149
- Shara, M. M., et al. 2009, AJ, 138, 402
- Shen, K. J., Kasen, D., Weinberg, N. N., Bildsten, L., & Scannapieco, E. 2010, ApJ, 715, 767
- Shen, S., Cooke, R. J., Ramirez-Ruiz, E., Madau, P., Mayer, L., & Guedes, J. 2015, ApJ, 807, 115
- Shenar, T., et al. 2016, A&A, 591, A22
- Siess, L., Izzard, R. G., Davis, P. J., & Deschamps, R. 2013, A&A, 550, A100
- Sion, E. M., Aannestad, P. A., & Kenyon, S. J. 1988, ApJ, 330, L55
- Smartt, S. J. 2009, ARA&A, 47, 63
- Smartt, S. J., et al. 2015, A&A, 579, A40
- Smith, N. 2011, MNRAS, 415, 2020
- Smith, N. 2014, ARA&A, 52, 487
- Smith, N., Andrews, J. E., Mauerhan, J. C., Zheng, W., Filippenko, A. V., Graham, M. L., & Milne, P. 2016a, MNRAS, 455, 3546
- Smith, N., et al. 2016b, MNRAS, 458, 950
- Smith, N., & Conti, P. S. 2008, ApJ, 679, 1467
- Smith, N., Li, W., Filippenko, A. V., & Chornock, R. 2011a, MN-RAS, 412, 1522
- Smith, N., et al. 2011b, ApJ, 732, 63
- Smith, N., Li, W., Silverman, J. M., Ganeshalingam, M., & Filippenko, A. V. 2011c, MNRAS, 415, 773
- Smith, N., et al. 2010, AJ, 139, 1451
- Smith, N., & Owocki, S. P. 2006, ApJ, 645, L45
- Smith, N., & Tombleson, R. 2015, MNRAS, 447, 598
- Smith, R. M., et al. 2014, in Proc. SPIE, Vol. 9147, Ground-based and Airborne Instrumentation for Astronomy V, eds. S. K. Ramsay, I. S. McLean, & H. Takami (Bellingham: SPIE), 914779
- Smullen, R. A., & Kobulnicky, H. A. 2015, ApJ, 808, 166
- Soberman, G. E., Phinney, E. S., & van den Heuvel, E. P. J. 1997, A&A, 327, 620
- Soker, N. 1998a, ApJ, 496, 833
- Soker, N. 1998b, AJ, 116, 1308
- Soker, N. 2001, MNRAS, 325, 584
- Soker, N. 2004a, NewA, 9, 399
- Soker, N. 2004b, ApJ, 612, 1060
- Soker, N. 2006, PASP, 118, 260
- Soker, N. 2015, ApJ, 800, 114
- Soker, N., & Clayton, G. C. 1999, MNRAS, 307, 993
- Soker, N., & Harpaz, A. 2003, MNRAS, 343, 456
- Soummer, R., Brendan Hagan, J., Pueyo, L., Thormann, A., Rajan, A., & Marois, C. 2011, ApJ, 741, 55

- Sousa, S. G., Santos, N. C., Israelian, G., Mayor, M., & Udry, S. 2011, A&A, 533, A141
- Springel, V. 2010, MNRAS, 401, 791
- Springel, V., et al. 2005, Nature, 435, 629
- Staff, J. E., De Marco, O., Macdonald, D., Galaviz, P., Passy, J.-C., Iaconi, R., & Low, M.-M. M. 2016a, MNRAS, 455, 3511
- Staff, J. E., De Marco, O., Wood, P., Galaviz, P., & Passy, J.-C. 2016b, MNRAS, 455, 3511
- Staff, J. E., et al. 2012, ApJ, 757, 76
- Stancliffe, R. J., & Eldridge, J. J. 2009, MNRAS, 396, 1699
- Stancliffe, R. J., & Glebbeek, E. 2008, MNRAS, 389, 1828
- Stancliffe, R. J., Kennedy, C. R., Lau, H. H. B., & Beers, T. C. 2013, MNRAS, 435, 698
- Stanway, E. R., Eldridge, J. J., & Becker, G. D. 2016, MNRAS, 456, 485
- Starkenburg, E., Shetrone, M. D., McConnachie, A. W., & Venn, K. A. 2014, MNRAS, 441, 1217
- Stevens, I. R., Blondin, J. M., & Pollock, A. M. T. 1992, ApJ, 386, 265
- Stokes, G. H., Evans, J. B., Viggh, H. E. M., Shelly, F. C., & Pearce, E. C. 2000, Icarus, 148, 21
- Su, K. Y. L., et al. 2004, ApJS, 154, 302
- Taam, R. E., & Sandquist, E. L. 2000, ARA&A, 38, 113
- Tanaka, M., et al. 2016, ApJ, 819, 5
- Terman, J. L., & Taam, R. E. 1996, ApJ, 458, 692
- Terrell, D., Gross, J., & Cooney, W. R. 2012, AJ, 143, 99
- Tetarenko, B. E., Sivakoff, G. R., Heinke, C. O., & Gladstone, J. C. 2016, ApJS, 222, 15
- Thompson, T. A., Prieto, J. L., Stanek, K. Z., Kistler, M. D., Beacom, J. F., & Kochanek, C. S. 2009, ApJ, 705, 1364
- Tisserand, P., Clayton, G. C., Welch, D. L., Pilecki, B.,
- Wyrzykowski, L., & Kilkenny, D. 2013, A&A, 551, A77 Tocknell, J., De Marco, O., & Wardle, M. 2014, MNRAS, 439, 2014
- Tokovinin, A., & Kiyaeva, O. 2016, MNRAS, 456, 2070
- $T = \frac{1}{2} + \frac{1}{2} +$
- Tokovinin, A., Thomas, S., Sterzik, M., & Udry, S. 2006, A&A, 450, 681
- Toonen, S., Claeys, J. S. W., Mennekens, N., & Ruiter, A. J. 2014, A&A, 562, A14
- Toonen, S., & Nelemans, G. 2013, A&A, 557, A87
- Totani, T. 2013, PASJ, 65
- Tsebrenko, D., & Soker, N. 2015, MNRAS, 447, 2568
- Tuthill, P., Monnier, J., Tanner, A., Figer, D., Ghez, A., & Danchi, W. 2006, Science, 313, 935
- Tuthill, P. G., Monnier, J. D., & Danchi, W. C. 1999, Natur, 398, 487
- Tutukov, A., & Yungelson, L. 1996, MNRAS, 280, 1035
- Tylenda, R., et al. 2011a, A&A, 528, A114
- Tylenda, R., Kamiński, T., Schmidt, M., Kurtev, R., & Tomov, T. 2011b, A&A, 532, A138
- Van Dyk, S. D., Peng, C. Y., King, J. Y., Filippenko, A. V., Treffers, R. R., Li, W., & Richmond, M. W. 2000, PASP, 112, 1532
- van Kerkwijk, M. H., Rappaport, S. A., Breton, R. P., Justham, S., Podsiadlowski, P., & Han, Z. 2010, ApJ, 715, 51
- van Maanen, A. 1917, PASP, 29, 258
- van Rensbergen, W., de Greve, J. P., Mennekens, N., Jansen, K., & de Loore, C. 2011, A&A, 528, A16
- Van Winckel, H. 2003, ARA&A, 41, 391
- Van Winckel, H. 2014, in IAU Symp., Vol. 297, The Diffuse Interstellar Bands, eds. J. Cami & N. L. J. Cox (Haarlem, The Netherlands: IAU), 180

- Van Winckel, H., et al. 2009, A&A, 505, 1221
 - Veras, D., & Tout, C. A. 2012, MNRAS, 422, 1648
 - Villaver, E., & Livio, M. 2009, ApJ, 705, L81
 - Vink, J. S., & de Koter, A. 2005, A&A, 442, 587
 - Vink, J. S., de Koter, A., & Lamers, H. J. G. L. M. 2001, A&A, 369, 574
 - Vlemmings, W. H. T., Ramstedt, S., O'Gorman, E., Humphreys, E. M. L., Wittkowski, M., Baudry, A., & Karovska, M. 2015, A&A, 577, L4
 - Vos, J., Clausen, J. V., Jørgensen, U. G., Østensen, R. H., Claret, A., Hillen, M., & Exter, K. 2012, A&A, 540, A64
 - Vos, J., Østensen, R. H., Marchant, P., & Van Winckel, H. 2015, A&A, 579, A49
 - Walborn, N. R., et al. 2008, ApJ, 683, L33
 - Wang, B., & Han, Z. 2012, NewAR, 56, 122
 - Wardle, M. 2007, Ap&SS, 311, 35
 - Warner, B. 2003, Cataclysmic Variable Stars (Cambridge: Cambridge University Press), 592
 - Webbink, R. F. 1975, PhD thesis, University of Cambridge
 - Webbink, R. F. 1984, ApJ, 277, 355
 - Weidemann, V. 1960, ApJ, 131, 638
 - Welsh, W. F., et al. 2011, ApJS, 197, 4
 - Welty, A. D., & Ramsey, L. W. 1994, ApJ, 435, 848
 - Willems, B., & Kolb, U. 2002, MNRAS, 337, 1004
 - Willems, B., & Kolb, U. 2004, A&A, 419, 1057
 - Williams, P. K. G., Bower, G. C., Croft, S., Keating, G. K., Law, C. J., & Wright, M. C. H. 2013, ApJ, 762, 85
 - Williams, P. M. 1995, Ap&SS, 224, 267
 - Williams, S. C., Darnley, M. J., Bode, M. F., & Steele, I. A. 2015, ApJ, 805, L18
 - Wilson, D. J., Gänsicke, B. T., Koester, D., Toloza, O., Pala, A. F., Breedt, E., & Parsons, S. G. 2015, MNRAS, 451, 3237
 - Wittkowski, M., Chiavassa, A., Freytag, B., Scholz, M., Höfner, S., Karovicova, I., & Whitelock, P. A. 2016, A&A, 587, A12
 - Wolf, C. J. E., & Rayet, G. 1867, CRAS, 65, 292
 - Wolszczan, A., & Frail, D. A. 1992, Natur, 355, 145
 - Woodward, P. R., Porter, D. H., & Jacobs, M. 2003, in ASP Conf. Ser., Vol. 293, 3D Stellar Evolution, eds. S. Turcotte, S. C. Keller, & R. M. Cavallo (San Francisco: ASP), 45
 - Woosley, S. E., & Kasen, D. 2011, ApJ, 734, 38
 - Xu, S., Jura, M., Koester, D., Klein, B., & Zuckerman, B. 2014, ApJ, 783, 79
 - Yoon, S.-C., Gräfener, G., Vink, J. S., Kozyreva, A., & Izzard, R. G. 2012, A&A, 544, L11
 - Yoon, S.-C., & Langer, N. 2005, A&A, 435, 967
 - Yoon, S.-C., Woosley, S. E., & Langer, N. 2010, ApJ, 725, 940
 - Yorke, H. W., Bodenheimer, P., & Taam, R. E. 1995, ApJ, 451, 308
 - Zanella, R., Wolf, B., & Stahl, O. 1984, A&A, 137, 79
 - Zhang, X., & Jeffery, C. S. 2012, MNRAS, 419, 452
 - Zhang, X., & Jeffery, C. S. 2013, MNRAS, 656
 - Zhang, X., Jeffery, C. S., Chen, X., & Han, Z. 2014, MNRAS, 445, 660
 - Zorotovic, M., Schreiber, M. R., Gänsicke, B. T., & Nebot Gómez-Morán, A. 2010, A&A, 520, A86+
 - Zuckerman, B., & Becklin, E. E. 1987, Nature, 330, 138
 - Zuckerman, B., Koester, D., Reid, I. N., & Hünsch, M. 2003, ApJ, 596, 477
 - Zuckerman, B., Melis, C., Klein, B., Koester, D., & Jura, M. 2010, ApJ, 722, 725