Diet selection by wintering Lesser White-fronted Goose *Anser erythropus* and the role of food availability

ILIAS KARMIRIS, SAVAS KAZANTZIDIS, PANAGIOTIS PLATIS and THOMAS G. PAPACHRISTOU

Summary

The Fennoscandian population of the Lesser White-fronted Goose Anser erythropus (LWfG) is on the verge of extinction and migrates from northern Fennoscandia to Greece on a regular seasonal basis. For the first time, diet selection was investigated during two years at Kerkini Lake, a wintering site in Greece. The relative use of LWfG's feeding habitats was systematically recorded by visual observations of the LWfG flocks. Food availability was measured by the relative cover of available vegetation types while the diet composition was determined by the microhistological analysis of droppings. In addition, we determined crude protein, neutral detergent fibre, acid detergent fibre and acid detergent lignin content of the most preferred plant species by LWfG and all vegetation categories that contributed to LWfG diet in the middle of the duration of their stay at Kerkini Lake and after their departure from the lake. LWfG feeding habitat was exclusively marshy grassland in water less than 5 cm deep up to 300-400 m away from the shore. LWfG selected a diverse number of plant species (33), however, grass made up the 58% of their diets. The most preferred plant species were Echinochloa crus-galli, Cyperus esculentus, Scirpus lacustris and Ranunculus sceleratus. LWfG departed from Kerkini Lake in mid-December to the Evros Delta (Thrace, eastern Greece), when either food availability falls in very low levels or flooding occurred in their main feeding habitat. Consequently, as long as food and habitat resources are available for LWfG, it is very likely that the birds will winter mainly at Kerkini Lake and not at the Evros Delta, which will contribute to further minimisation of the theoretical risk of accidental shooting of LWfG at the latter wintering habitat. Thus, future conservation actions should primarily focus on the grassland improvement at Kerkini Lake enhancing the availability of food resources for LWfG (mainly grasses) and the protection of the feeding habitat from flooding.

Introduction

The Lesser White-fronted Goose *Anser erythropus*, hereafter LWfG, is 'Critically Endangered' according to the IUCN Red List (Birdlife International 2013) and is on the Red Data Book of the threatened animals of Greece (Legakis and Maragou 2009). The global population size is estimated at 28,000–33,000 individuals (Jones *et al.* 2008). The Fennoscandian population, however, is on the verge of extinction. It is estimated that about 20–30 pairs (60–80 individuals) comprise the total population in the Nordic countries (Fox *et al.* 2010), which breed in northernmost Norway, and usually winter in Greece (Jones *et al.* 2008).

One of the most important winter habitats is Kerkini Lake (an inland freshwater wetland in northern Greece) where LWfG usually stay from early October to the middle or end of December (Lorentsen *et al.* 1998, Kazantzidis and Naziridis 1999, Vangeluwe 2004, Panagiotopoulou *et al.* 2009).

I. Karmiris et al.

At that time, LWFG move to the Evros Delta (the easternmost wetland in Greece, on the border with Turkey) where they usually remain until the spring migration to the breeding grounds (late February–early March). The reason for this regular within winter shift remains unknown and raises conservation questions since Kerkini Lake is a wildlife refuge while the Evros Delta is the most popular wetland among waterfowl hunters in Greece, where many Greater White-fronted geese *Anser albifrons* are shot every winter. At the Evros Delta, LWfG usually forage in mixed flocks with other goose species, mainly Greater White-fronted Goose, which is the main game species in the area (Kazantzidis *et al.* 2015). Hence, the probability of accidentally shooting LWFG individuals from these mixed flocks, which constitutes the main threat of the European population of this species (Jones *et al.* 2008), is very high.

Among many factors capable of shaping the distribution of birds, the availability of winter food supplies is of vital importance (Johnson and Sherry 2001, Folmer *et al.* 2010). This is the case for the Asiatic population of LWfG in China, which relies on highly specific, but spatially restricted heterogeneous recessional grasslands of East Dongting Lake (Wang et al. 2012, 2013). As well as the food availability, the nutrient content of foods has been well documented to influence the choice of habitats and patches by many goose species (Bos et al. 2005), with a few exceptions (Chudzińska et al. 2015). Geese are highly likely to respond to relatively small differences in nutritional quality of food items available to them in potential feeding habitats or when choosing between patches within habitats due to their relatively small body size, their short digestive tract and high food passage rates (Sedinger 1997). Availability, nutritional and energetic quality of the food supply plays a major role in their accumulation of fat and nutritional stores to enable them to withstand harsh weather conditions during winter and in preparation for the spring migration back to their breeding areas (Owen and Black 1990, Newton 1998). Furthermore, availability and nutrient content of winter food supplies may affect subsequent breeding success (Inger et al. 2010, Morrissette et al. 2010). Given this background, investigating the factors that shape the spatial distribution of flocking foragers is of vital importance in effectively conservation planning for this species.

There are few data available on the diet composition and selection of LWfG in northern Europe during spring, summer and autumn (Lorentsen and Spjøtvoll 1990, Aarvak *et al.* 1996, Niemelä and Markkola 1997, Markkola *et al.* 2003). Grasses were the most important food category for the LWfG, whereas consumption of dicotyledons occurred at a relatively low level. However, knowledge of LWfG's diet composition and selection during winter is extremely poor. Grasses were also the main food resource for LWfG based on the analysis of nine droppings collected in Evros Delta during the wintering period of 2005–2006 (Karmiris *et al.* 2009). With the exception of this note on the wintering diet of LWfG, there is not a single published study on this topic for the Fennoscandian population of this species. An assessment of foods selected by LWfG is crucial for understanding their feeding ecology and essential for implementing appropriate management of their wintering habitat. Thus, it is of vital importance to broaden our scientific knowledge of the diet composition and selection of the LWfG at Kerkini Lake, where the species usually spends more than half of the wintering period.

This study directly addresses the crucial issue of the diet selection of LWfG in its wintering habitats at Kerkini Lake during winters 2012–2013 and 2013–2014. The null hypothesis tested in this study was that the LWfG showed no significant selection in relation to the availability of food plants. The present study also aimed to reveal the possible reasons (food quantity and/or nutrient content) for the movement of the LWFG from Kerkini Lake to Evros Delta in the middle of the winter feeding period and to suggest measures that will encourage LWFG to remain at a safe wintering area not subject to hunting (i.e. Kerkini Lake).

Study area

Kerkini Lake is a freshwater reservoir created in 1932, mainly for irrigation and flood control purposes, after the construction of a dam along the Strymon River c.10 km south of the border with Bulgaria (Figure 1). In 1982, a higher dam and dykes were constructed along the eastern shore of the lake. Kerkini Lake is a National Park included in the list of the wetlands of international

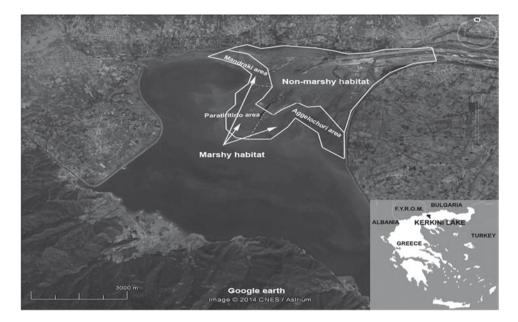


Figure 1. Location map of Kerkini Lake, northern Greece, with available habitats (Google Earth).

importance for waterbirds (according to the Ramsar convention) and is a Special Protection Area (SPA) where goose hunting is prohibited.

The study area was defined as a grassland habitat in the northern and eastern parts of Kerkini Lake. In this area, two major habitats were identified: marshy (no more than 300–400 m away from the shoreline) and non-marshy habitat (more than 400 m away from the shoreline). Due to the lake's operation as an irrigation reservoir, its water level fluctuates by 5 m and its surface usually decreases from 75 km² to 50 km² yearly (higher levels in May–June and lowest in August–September). As a consequence, the marshy habitat area gradually decreases during the period that the LWfG spends at Kerkini Lake each year (usually from October to December), which primarily depends on precipitation rates during this period. The marshy freshwater habitat is dominated by plant species adapted to grow under these conditions, such as *Echinochloa crus-galli, Paspalum paspalodes, Ranunculus* spp. and species of the Cyperaceae family. Other goose species, such as the Greater White-fronted Goose, Greylag *Anser anser* and, occasionally, a few (2–3 individuals) of escaped Egyptian Goose *Alopochen aegyptiacus* also use the same habitat for feeding and often graze together with LWfG.

The remainder of the study area comprises non-marshy grassland dominated mainly by *Paspalum paspaloides, Cynodon dactylon* and *Xanthium strumarium*. This habitat is the main feeding area of about 2,000 free-grazing water buffaloes *Bubalus bubalis,* an expanding agricultural practice which is a very economically important activity both at the local and the national level (Cazacu *et al.* 2014). Buffaloes avoid feeding on the marshy area near the shoreline (Karmiris *et al.* 2016a). As a result of this activity the area is subject to disturbance from the presence of livestock sheds, herdsmen and livestock guard dogs, supplementary feeding points for stock, etc.

Materials and methods

Habitat use

The relative use of the two available habitats (marshy and non-marshy ones) by the LWfG at Kerkini Lake was based on visual observations of the LWfG flock during the wintering periods

I. Karmiris et al.

2012–2013 and 2013–2014. The size of the flock (number of individuals) and the type of feeding habitat were recorded on 3–4 days weekly during the daytime, throughout the period that LWfG were present in this area, i.e. from early October to middle December in both wintering periods, as well as during February and early March 2014 (BirdLife Norway and WWF Finland 2016).

Food availability

Relative cover (%) of each plant species in the marshy habitat was estimated on nine field samplings (100 0.25 m² square quadrats at each sampling site) when dropping collection was also undertaken (Cook and Stubbendieck 1986). Sampling was conducted at a regular interval from early October to mid-December in 2012 and 2013, the period when LWfG winter at Kerkini Lake. Availability of each plant species was based on the relative cover of vegetation in its feeding area. This was estimated by excluding mosses, bare soil and those plant species which were not consumed by LWfG at all, mainly *Bidens tripartita, Cirsium* sp., *Conyza canadensis, Euphorbia villosa* and *Xanthium strumarium* (Markkola *et al.* 2003).

Dropping collection

Fresh droppings from LWfG were collected at Kerkini Lake during the wintering periods mentioned earlier (Appendix S1 in the online supplementary material). We observed the LWfG flock with a telescope without causing disturbance and we located the exact feeding place of the birds. In the cases when the LWfG flock was not mixed with other goose species, we went *in situ* and collected only fresh droppings. On all collection dates, the number of droppings used in analysis was less than the number of birds in the flock, in order to minimise the possibility of including different droppings belonging to the same individual. In a few cases, a pile of several droppings was found in the field, in which case only one dropping was analysed to estimate diet composition for the same reason. In total, during the first and the second wintering period in the marshy habitat at Kerkini Lake, 65 and 181 droppings of LWfG were analysed, respectively. Each dropping was preserved separately in a plastic bag.

Dietary composition

Microhistological analysis of droppings is the most frequently used method to estimate the diet composition of wild and tame herbivores (Paola *et al.* 2005). This technique causes minimal disturbance to animals in feeding studies of secretive and endangered species (Holechek and Gross 1982a), such as the LWfG. It is based on the identification of fragments of epidermal tissue in the faeces of herbivores that are assigned to dietary species by comparison with parts of identified plant species which are available to herbivores (Litvaitis *et al.* 1996). The relative frequency of each species can then be compared with the availability of each species in the field.

The dropping samples were oven-dried at 60°C for 48 hours, grounded, mixed thoroughly and sieved through a 1-mm mesh screen to ensure particle uniformity. Five microscopic slides were prepared per dropping. Twenty systematic fields per slide were examined for particle frequency, with a field defined as the area visible on a microscope slide at 100 x magnification. The relative frequency of each plant species was calculated as its frequency divided by the sum of frequencies of all species. Relative frequency accurately estimates relative percentage of dry weight composition of diets (Holechek and Gross 1982b). Only particles containing epidermal tissue were considered. Hairs and trichomes were disregarded, unless they were attached to identifiable epidermal tissue. Each plant species identified in the droppings was assigned to one of the following forage classes: (1) grasses, (2) other graminoid species (Cyperaceae and Juncaceae families), (3) aquatic plants, i.e. submerged, emerged and amphibious species that occur on permanently or seasonally wet environments and (4) forbs (all other broadleaved herbs present in the non-marshy grassland area). The most common plant species presented in the marshy habitat at Kerkini Lake (about 60 species) were also collected in plastic bags and pots. Special attention was taken to collect several plant parts (stems, flowers, fruits, etc.) when these were available. Microscopic slides containing the epidermal tissue of the plant parts were then prepared for comparative purposes. The same pattern in diet composition of LWfG was observed during 2012–2013 and 2013–2014, as was expected, since LWfG used the same habitat (the marshy habitat near the shoreline) in both wintering periods; therefore data were combined over years.

Differential digestibility of different food items may bias potential estimates of herbivore diets, particularly when shrubs or forbs are a major component of the diet (Gill *et al.* 1983, Leslie *et al.* 1983). In grazers however, microhistological analysis of faeces is considered an accurate and precise method to estimate the diet composition (Bartolomé *et al.* 1995, Mohammad *et al.* 1995) and the usefulness of calculating correction factors to deal with differential digestibility is questioned (Paola *et al.* 2005). According to Alipayo *et al.* (1992), the problems of bias can be alleviated to a great extent by the systematic training of the observer(s) using the procedure described by Holechek and Gross (1982a,b), rather than applying correction factors that compensate for potential differential digestibility of various food items. In this study, it was assumed that results from the microhistological analysis of LWFG droppings are reasonably accurate, because all recommended techniques were incorporated into the analyses.

Diet selection

Selection indices (\hat{w}_i) for each one of the forage categories in both study areas, as well as for every plant species identified in the LWfG's droppings (except those species that constitute less than 1% of the diet) at Kerkini Lake, were calculated as: $\hat{w}_i = \frac{o_i}{p_i}$, where o_i is the proportion of used resource units and p_i is the proportion of available resource units. The standardised selection index B_i (Krebs 1999) was also calculated according the formula: $B_i = \frac{\widehat{w}_i}{\sum_{i=1}^n \widehat{w}_i}$, where B_i is the standardized selection index for species i, and \hat{w}_i is the selection index for species i. Standardized selection indi-

selection index for species i, and \hat{w}_i is the selection index for species i. Standardized selection indices for all forage resources add up to 1 and in essence give the probability of selection of forage resource i in case of equal availability of all resource categories. We tested the null hypothesis of

no selection using the G-test (Krebs 1999):
$$\chi^2 = 2\sum_{i=1}^n \left| u_i \ln\left(\frac{u_i}{Up_i}\right) + m_i \ln\left(\frac{m_i}{m_i + u_i}\frac{M}{U+M}\right) \right|$$
, where χ^2

is the Chi-squared value with (n - 1) degrees of freedom, u_i is the number of observations using resource i, m_i is the number of observations of available resource i, U is the total number of observations of use (i.e. $\sum u_i$), M is the total number of observations of availability (i.e. $\sum m_i$) and n is the number of resource categories.

Standard errors of selection indices were calculated using the formula: $s_{\overline{w}i} = \sqrt{\frac{(1-o_i)}{Uo_i} + \frac{(1-p_i)}{p_iM}}$,

where $s_{\overline{w}i}$ is the standard error for a selection index and the other terms as defined above. 95% confidence intervals (CI) for selection indices were calculated using the Bonferroni correction as: $\hat{w}_i \pm z_{0.0125} s_{\overline{w}i}$ for the four forage categories, and $\hat{w}_i \pm z_{0.03125} s_{\overline{w}i}$ for the 16 plant species which were identified in the LWfG droppings and their correspondent percentage in the diet composition was equal or above 1%.

Confidence intervals of selection indices that do not include the value 1 indicate significant selection. If confidence intervals overlap with unity then the selection index does not differ from a value for $\alpha = 0.05$, i.e. there is no selection for or against the forage category. Indices of selection were then estimated based on the ratio of diet composition to the relative availability of food item

I. Karmiris et al.

to the LWfG. Values of indices above and below 1 indicate significant selection for or against a plant species respectively (Krebs 1999).

Food nutrient content

During 2015, based on the diet selection data, we collected representative samples of the four most highly selected plant species (*Echinochloa crus-galli, Cyperus esculentus, Scirpus lacustris* and *Ranunculus sceleratus*) and the four forage categories (grasses, other graminoids, aquatic plants and forbs) in the middle of November (i.e. about the mid-point of the traditional time that LWfG stay at Kerkini Lake) and at the end of December (i.e. after their departure from Kerkini Lake, which usually happens in the middle of December), in order to detect any effects of the nutrient content of available foods for the LWfG on the departure time from Kerkini Lake. These samples were collected separately for each plant species and forage category in three representative sites in the marshy area, oven-dried (55° C for 48 hrs), ground in a Wiley mill (1-mm screen) and used for the determination of nitrogen (AOAC 1990; crude protein (CP) was determined by N x 6.25), neutral detergent fibre (NDF), acid detergent fibre (ADF) and acid detergent lignin (ADL) (Goering and van Soest 1970, van Soest *et al.* 1991).

Differences among vegetation categories and plant species and collection periods in the levels of their chemical composition were determined using analysis of variance. The data on vegetation categories and plant species were analysed separately. Each analysis consisted of four forage types (either four vegetation categories or four plant species) and two periods. The three sites where forage samples were collected were a random factor while forage types and periods were the main fixed effects. When *F*-tests indicated significant differences, means were compared using LSD ($P \le 0.05$).

Results

Feeding habitat

The feeding habitat of LWfG at Kerkini Lake was exclusively (100%, n = 69) the marshy grassland from below the water line (less than 5 cm deep) to 300–400 m away from the shore. During the study period, LWfG were distributed at the north-eastern part of the lake, mainly at the sites of 'Aggelochori' and 'Paratiritirio' and only rarely at the Mandraki area (Figure 1). The mean flock size (\pm SE) was 43 \pm 3.0 (n = 31) individuals in 2012–2013 and 45 \pm 2.7 (n = 38) in 2013–2014. Greater White-fronted, Greylag and Egyptian Geese were also recorded foraging at the same marshy habitat in mixed flocks with the LWfG (in c.60% of the cases), especially during the second half of the wintering period (December–March). Additionally, many duck species (*Anas* spp.) were also recorded foraging in the deeper parts of the marshy habitat.

Food availability and nutrient content

Grasses were the most available forage to LWfG (47.6%) and total monocotyledons constituted more than the half of the total available food resource (Figure 2). The remainder was comprised of aquatic plants (17.4%) and forbs (23.3%). Aquatic species, such as *Polygonum persicaria*, *Limosella aquatica*, as well as species thriving in damp, wet soils, such as *Echinochloa crus-galli*, *Paspalum paspalodes*, *Filaginella uliginosa*, *Amaranthus blitus*, *Cyperus michelianus* were the most available species to foraging LWfG.

The relative proportions of the major plant categories (grasses, other graminoids, aquatic plants and forbs) present in vegetation cover were more or less stable during October and November, but all showed substantial reductions during December (Figure 3). The same trend was also observed amongst the four most highly selected plant species by LWfG and all were effectively absent by the end of December. Subsequently, the relative proportions of bare soil and mosses

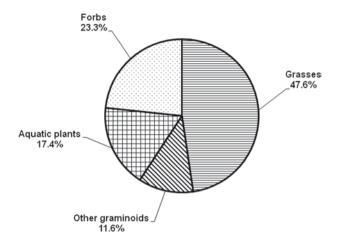


Figure 2. Food availability of the major vegetation categories in the marshy habitat at Kerkini Lake from October to mid December 2012 and 2013. Data are based on 900 plots (0.5 x 0.5 m) on nine different dates.

showed the opposite trend reaching their highest values in December. It is noteworthy, that the departure of LWfG from Kerkini Lake (mid-December) coincided with the dramatic reduction in the coverage of all plant species but especially the selected plant species within its feeding habitat.

Chemical composition of the vegetation categories and plant species at the two sampling dates is shown in Table 1. There were significant differences among categories in their CP ($F_{3, 6} = 12.71$, P = 0.005), NDF ($F_{3, 6} = 119.54$, P < 0.001), ADF ($F_{3, 6} = 35.54$, P < 0.001) and ADL ($F_{3, 6} = 13.91$, P < 0.004) contents; and among species for all variables as well ($F_{3, 6} = 13.143$, P < 0.001; $F_{3, 6} = 619.87$, P < 0.001; $F_{3, 6} = 316.39$, P < 0.001; $F_{3, 6} = 9.28$, P = 0.011, respectively). The averaged

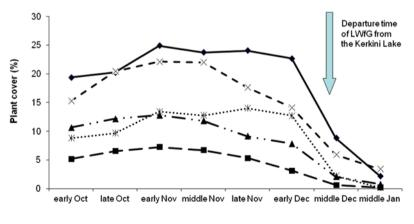


Figure 3. Temporal changes in cover (%) of major vegetation categories and the four most highly selected species (*Echinochloa crus-galli – E.cr., Cyperus esculentus – C. es., Scirpus lacustris – S. la.* and *Ranunculus sceleratus – R. sc.*) in the marshy habitat at Kerkini Lake from early October 2013 to the middle of January 2014. Data are based on eight field surveys.

Forage types	Item											
	CP, g/kg DM			NDF, g/kg DM			ADF, g/kg DM			ADL, g/kg DM		
	Nov.		Dec.	Nov.		Dec.	Nov.		Dec.	Nov.		Dec.
Vegetation categories												
Grasses	102.8		138.8	498.8		482.4	346.2	*	403.5	130.5		142.3
Other graminoids	127.1		91.3	497.1	*	445.3	381.0		415.7	104.7		81.7
Aquatic plants	180.4		177.3	295.6		262.9	212.5		214.5	57.6		64.0
Forbs	202.1	*	140.9	299.8	*	377.4	222.6	*	345.4	69.7	*	156.7
Major plants												
Echinochloa crus-galli	127.5		109.4	559.9		551.0	433.3		513.4	54.5		60.0
Cyperus esculentus	110.0		100.7	496.0		417.4	380.2		385.1	114.2		84.0
Scirpus lacustris	65.9		71.4	698.6		650.0	608.0		631.0	99.9		93.3
Ranunculus sceleratus	241.9		212.4	366.8		313.4	280.7		258.8	80.6		118.0

Table 1. Chemical composition of the major vegetation categories and the most highly selected plant species by LWfG during the middle of their stay at Kerkini Lake (November) and after their departure (December).

DM= dry matter; CP= crude protein; NDF= neutral detergent fibre; ADF= acid detergent fibre; ADL= acid detergent lignin. LSD_{0.05} = 36.6, 41.7, 56.9 and 39.9 g/kg to compare vegetation categories x period means for CP, NDF, ADF and ADL, respectively; *F*-tests did not indicate significant differences for major plants x period means of all items. Asterisks denote vegetation categories when significant ($P \le 0.05$) differences existed between the two tested periods.

CP content across periods of *Ranunculus sceleratus* (227.1 g/kg DM) was higher than *Echinochloa crus-galli* (118.4 g/kg DM), *Cyperus esculentus* (105.3 g/kg DM) and *Scirpus lacustris* (68.6 g/kg DM). Also, *Ranunculus sceleratus* had the lowest values of NDF (340.1 g/kg DM) and ADF (269.8 g/kg DM), whereas *Echinochloa crus-galli* showed the lowest ADL content (57.3 g/kg DM). The averaged CP ($F_{1,8} = 6.13$, P < 0.05) and NDF ($F_{1,8} = 31.95$, P < 0.001) concentrations across plant species varied with time but this was not the case for ADF ($F_{1,8} = 3.49$, P > 0.05) and ADL content ($F_{1,8} = 0.03$, P > 0.05); a decrease in both CP and NDF contents from November (136.3 and 530.3 g/kg DM, respectively) to December (123.5 and 483.0 g/kg DM, respectively) was found. There were significant vegetation categories x period interactions for CP ($F_{1,8} = 11.25$, P = 0.003), NDF ($F_{1,8} = 8.24$, P = 0.008), ADF ($F_{1,8} = 4.63$, P < 0.05) and ADL ($F_{1,8} = 5.51$, P < 0.05). However, significant differences (P < 0.05) between periods were found only for CP of forbs, NDF of other graminoids and forbs, ADF of grasses and forbs and ADL of forbs (Table 1). There were no effect of plant species x period interactions on concentrations of all four chemical compounds (P > 0.05; Table 1) indicating that the nutrient content of the four most preferred plant species remained fairly constant through the whole experimental period.

Diet composition and selection

At least 33 plant species were recognized and quantified in the droppings of LWfG (Table 2). The main food of LWfG was grass species (especially *Echinochloa crus-galli*) and other graminoids (mainly species of the *Cyperaceae* family), which made up more than the 2/3 of the LWfG total diet. Aquatic plants and forbs were also found in the droppings of the LWfG but to a lesser extent (about a quarter of the total diet). Species such as the *Echinochloa crus-galli*, *Paspalum paspalodes, Cyperus* spp., *Scirpus lacustris, Limosella aquatica* and *Ranunculus sceleratus* constituted important food resources for the LWfG in both wintering periods. These species grow mainly in the marshy habitat, but some of them, such as the *Paspalum paspalodes*, may also contribute to the vegetation composition of the terrestrial habitat.

Twelve species with the highest participation in diet composition accounted for 80% of the total diet (Table 2). These species include *Echinochloa crus-galli*, *Paspalum paspalodes*, *Cyperus esculentus*, *C. fuscus*, *Scirpus lacustris*, *Limosella aquatica*, *Ranunculus repens*, *R. sceleratus*,

Plant species	Dry Weight (%) (<i>n</i> = 246)
Grasses	
Agrostis stolonifera	*
Crypsis aculeata	1.2
Crypsis alopecuroides	*
Cynodon dactylon	*
Digitaria sanguinalis	*
Echinochloa crus-galli	47.2
Paspalum paspalodes	8.4
Total grasses	57.7
Other graminoid species	
Cyperus esculentus	2.9
Cyperus fuscus	2.2
Cyperus longus	*
Cyperus michelianus	1.4
Juncus bufonius	*
Juncus capitatus	24-
Juncus inflexus	1.0
Scirpus lacustris	3.3
Total other graminoid species	12.8
Aquatic plants	
Alisma plantago-aquatica	*
Limosella aquatic	3.4
Polygonum persicaria	*
Ranunculus repens	2.0
Ranunculus sceleratus	3.3
Ranunculus trichophyllus	*
Rorripa amphibia	24-
Total aquatic plants	10.2
Forbs	
Amaranthus lividus	1.7
Atriplex hastata	*
Cardamine pratensis	1.2
Filaginella uliginosa	*
Lindernia dubia	1.8
Myosoton aquaticum	*
Portulaca oleracea	1.7
Rumex palustris	1.3
Taraxacum palustre	*
Veronica beccabunga	1.5
Veronica catenata	*
Total forbs	11.7
Unidentified	7.6
Total	100.0
	100.0

Table 2. Diet composition (% dry weight) of the Lesser White-fronted Goose based on 246 droppings at Kerkini Lake, Greece during the wintering periods 2012–2013 and 2013–2014.

*less than 1%.

Amaranthus lividus, Lindernia dubia, Portulaca oleracea, Veronica beccabunga. Frequency of occurrence of each one of these plant species in the LWfG droppings was especially high, as more than 90% of the droppings examined contained identified particles of these plant species. These high percentages of frequency of occurrence of the most important food items resulted to a limited variation of the diet composition among LWfG's droppings.

The most highly selected species by LWfG at Kerkini Lake in both years of the study were *Echinochloa crus-galli, Cyperus esculentus, Scirpus lacustris* and *Ranunculus sceleratus* (Table 3). All four species grew in wet soils and their biomass was used as food repeatedly on different days by the LWfG.

Plant species	2012–13		2013–14		2012–14 (2 wintering periods)		
	$\widehat{\psi_i^{a}}$ (95% CI)	B_i^{b}	ŵ _i (95% CI)	B_i	ŵ _i (95% CI)	B_i	
Echinochloa crus-galli Cyperus esculentus Scirpus lacustris Ranunculus sceleratus	4.969 (1.154-8.784) 4.752 (1.429-8.074)	0.129 0.123	2.259 (1.712-2.810) 5.020 (1.314-8.727) 4.239 (1.087-7.390) 4.391 (1.085-7.698)	0.147 0.120	5.017 (1.273-8.762) 4.407 (1.199-7.615)	0.139 0.122	

Table 3. The most highly selected plant species consumed by Lesser White-fronted Goose at Kerkini Lake, Greece during the 2012–2013 and 2013–2014 wintering periods.

^aall values of the selection index \hat{w}_i above the value 1 indicate preferential selection.

^ball values of the selection index B_i above the critical value 0.062 indicate preferential selection.

Grasses (mainly *Echinochloa crus-galli* and *Paspalum paspalodes*) were the only forage category which was significantly selected by the LWfG both in each one of the two wintering periods and in total (Table 4). Forbs (e.g. *Lindernia dubia, Portulaca oleracea, Amaranthus lividus* and others) were marginally avoided by the LWfG during the first wintering period and in total, but not during the second wintering period. Although other graminoid species were overall positively selected, the selected indices of most of them fell below the critical value that indicates preferential selection. Conversely, aquatic plants were overall avoided relative to their abundance, despite the fact that *Ranunculus sceleratus* was preferentially selected.

Table 4. Selection indices ($\hat{w}_i \pm 95\%$ confidence intervals) and standardized selection indices (B_i) of major forage categories for Lesser White-fronted Goose at Kerkini Lake during the 2012–2013 and 2013–2014 wintering periods.

Forage category	2012–13		2013–14		2012–14 (2 wintering periods)		
	\hat{w}_i^{a} (95% CI)	B_i^{b}	ŵ _i (95% CI)	B_i	ŵ _i (95% CI)	B_i	
Grasses	1.408 (1.118-1.697)	0.360	1.329 (1.063-1.595)	0.359	1.357 (1.083-1.631)	0.360	
Other graminoid species	1.366 (0.643-2.088)	0.349	1.217 (0.522-1.911)	0.329	1.266 (0.561-1.972)	0.336	
Aquatic plants	0.656 (0.126-1.187)	0.168	0.608 (0.055-1.161)	0.164	0.625 (0.077-1.174)	0.166	
Forbs	0.484 (0.052-0.916)	0.124	0.545 (0.083-1.007)	0.147	0.524 (0.070-0.979)	0.139	

^aconfidence intervals of the selection indexes \hat{w}_i above or below the value 1 indicate significant selection for or against the forage category respectively.

^ball values of the selection index *B_i* above the critical value 0.250 indicate preferential selection.

Discussion

LWfG consumed forage produced by several plant species capable of growing in the marshy habitat at Kerkini Lake. These species are commonly found in temporarily flooded areas in Europe and especially in the Balkans and Eastern Europe, i.e. along the LWfG flyway (Pál *et al.* 2006, Stroh 2006, Lukács *et al.* 2013). Although LWfG consumed a variety of plant species at Kerkini Lake, the high frequency of occurrence in LWfG droppings of the 12 most highly consumed plant species showed a considerable dietary selectivity and a limited variation in the diet composition among LWfG's droppings. This indicates that the individuals in the flock of LWfG consumed more or less the same food items, in similar proportions, on the same feeding grounds.

The trend observed in this study (i.e. grasses constitute the main food for the wintering LWfG) has also been reported for this species during the breeding season (Aarvak *et al.* 1996, Niemelä and Markkola 1997, Markkola et al. 2003). In general, grasses on rangelands, pasturelands and agricultural crops are considered an important food category by many goose species (Vickery and Gill 1999, van der Wal et al. 2000, Best and Arcese 2009, Soininen et al. 2010). Although goose species tend to exhibit more or less constant food preferences in their feeding areas (Summers et al. 1996, Gill et al. 1997), neighbouring habitats with suitable nutritional resources may attract them away from regularly used habitats (Bos et al. 2005, Fox et al. 2005). Concerning LWfG at Kerkini Lake, the almost exclusive use of the marshy water's edge as the primary feeding area has been observed, not only during the last two wintering periods, but also consistently for many years prior to this study, with a few exceptions. For instance, LWfG have occasionally used the non-marshy habitat and cereal crops outside the protected area of Kerkini Lake National Park (Kazantzidis and Naziridis 1999). These movements can be considered as an exception to the general rule and may be the consequence of temporal food shortage on the primary habitats of LWfG, but also of the potential temporal changes in the quality of the available food as winter progresses (Cong et al. 2012, Wang et al. 2013). In the case of Kerkini Lake, however, LWfG departed in mid-December to the Evros Delta (Thrace, eastern Greece), which coincided with the rapid decline in forage availability at the lake. In addition, the nutrient content of the preferred plant species did not change from November to December. For instance, there was no change for both grasses and other graminoids, which made up the 70% of the diet. This supports the opinion that availability of food supplies and not the nutrient content seems to play the major role in feeding habitat choice and the movement pattern of LWfG.

According to Aloupi et al. (2015), a seasonal increase of lead (Pb) and aluminium (Al) was recorded in LWFG's droppings at Kerkini Lake during the 2013–2014 wintering period, which indicates a gradual increase in soil ingestion by the grazing birds. The same authors claimed that the decrease of the availability and height of grasses (the main food of LWfG) and generally of all available vegetation as winter progresses may explain the gradual increase in soil intake, especially in early December. In the present study, the departure time of birds from the lake, (mid-December in both years) coincided with very low levels of food availability. Fooddependent distributional shifts have been recently recorded in the eastern Asiatic population of LWfG in China, where food constraints seem to regulate its movements and the selection of feeding habitats (Wang et al. 2013). However, the threat of accidental shooting posed by moving to Evros Delta is especially great because goose hunting is permitted very close to the main feeding grounds of the LWfG there. Because LWfG usually graze in association with the very similar Greater White-fronted Goose, the main game species in this area, the rarer species is at great risk of being shot. Thus, the provision of adequate food stocks in areas not subject to hunting (i.e. Kerkini Lake) is potentially a valuable 'tool' for the conservation of this bird species and its wintering habitats.

Management implications

Marshy habitat at Kerkini Lake can be considered the main wintering habitat for LWfG during the three years of this study, as the birds wintered there for most of the wintering period each year. In addition, LWfG departed from Kerkini Lake to other wintering habitats, such as Evros Delta, when either food availability falls in very low levels or flooding occurred in their main feeding habitat. Consequently, as long as food and habitat resources are available for LWfG, it is very likely that the birds will winter mainly at Kerkini Lake and not at Evros Delta, which will contribute further to minimisation of the theoretical risk of accidental shooting of LWfG at the latter wintering habitat. Thus, future conservation actions should primarily focus on grassland improvement at Kerkini Lake enhancing the availability of food resources for LWfG (mainly grasses) and protection of the feeding habitat from flooding, rather than making the Evros Delta a safer place for LWfG (e.g. by imposing further limitations on goose hunting or other human activities).

The most promising and feasible solution for this purpose would be the creation of alternative feeding areas for geese (Owen 1990, Percival 1993, Vickery and Gill 1999). These areas should be located at the upper parts of the marshy habitat or even more at the boundaries with the non-marshy habitat (i.e. about 300–600 m away from the shoreline), where flooding occurs at a later time in relation to the low elevation parts of the marshy habitat near the shoreline. As coverage of natural vegetation falls below 50% from December onwards, experimental seeding should aim at filling the gaps in availability of the natural vegetation. Hence, seeding should be applied before the arrival of birds at Kerkini Lake in late September– early October), without any preparation of the soil in order to protect the valuable natural vegetation which provides food for geese for many years. This is expected to minimise both the impact of disturbance on birds and the potential interference with free-grazing buffaloes which graze on the non-marshy area. However, Echinochloa crus-galli, which constituted almost the half of the total diet content and was preferentially selected by LWfG, is a warm-season (C4) grass species, intolerant of the usually prevailing low winter temperatures. During this study, the availability of this grass species was almost eliminated from early December onwards, because of freezing. Instead of Echinochloa crus-galli, winter cereals of other cool-season (C3) grasses (e.g. Festuca arundinacea) could be used for that purpose. Cereal crops may constitute a substantial part of the diets of goose species (Vickery and Gill 1999) and may modify their usual movement pattern (Bos et al. 2005, Fox et al. 2005, Wang et al. 2013). LWfG have been recorded occasionally in previous years to feed on the non-marshy habitat and in cereal crops outside of the protected area of Kerkini Lake National Park (Kazantzidis and Naziridis 1999). Seeding cereals and highly palatable cool-season grasses could be an important benefit for LWfG because the availability of such forage could expand the carrying capacity of the site and prolong the length of stay within Kerkini Lake, as well as to reduce movements to other areas outside the protected area of the Kerkini Lake National Park. This may further reduce the accidental shooting of LWfG (the main threat according to Jones et al. 2008), as recorded in 2007, when an adult bird was found shot outside the protected area of Kerkini Lake (Tsougrakis et al. 2009). For these reasons, cereals (e.g. Triticum aestivum, Hordeum vulgare) could be sown under the conditions mentioned above (no preparation of the soil, sowing at the edge of the marshy and non-marshy habitats before the arrival of the LWfG), in order to increase the availability of food from mid-December onwards (i.e. the time that the preferred food cover of natural vegetation is very limited). Under the current hydrological regime, artificially sown plants would not have the opportunity to flower or even more to produce seeds, as this area is usually flooded until February every year, thus potential negative effects on natural vegetation are not likely to occur but reseeding should be carried out every year. Towards this goal, preliminary data from a small-scale seeding trial (ongoing study) indicate that seeding cereals under the mentioned conditions at Kerkini Lake increased the total plant cover and the above ground production and subsequently the availability of food for goose species (Karmiris et al. 2016b). Furthermore, seeding sites attracted geese within 40 days after seeding and herbage utilisation of the seeded sites was higher than the sites covered by natural vegetation. Because of the maintenance of natural vegetation, such small-scale management actions are not expected to lead to adverse effects by the consumption of non-natural foods (i.e. seeded species). At the moment, no effects on natural vegetation structure and composition and responses of birds have been recorded by the application of the seeding process, but intensive monitoring will also follow in order both to detect any adverse potential effects on birds and to maintain the long-term integrity of the habitat. Further and in-depth investigation of the effects of the seeding process both on natural vegetation and on the bird behaviour during the upcoming years should be a high research priority. This knowledge is required to assist in prioritising multiple management actions for the conservation of the European LWfG population and its habitats.

The periodic flooding of the marshy and the terrestrial grasslands surrounding the northern and eastern parts of Kerkini Lake make them available for wild and domestic herbivores for approximately 6 months per year (from August to January-February). As the marshy habitat is of prime importance for LWfG conservation, the operation of the dam, besides irrigation purposes and flood control of agricultural land, should also target to prevent flood events on the marshy habitat during the period that birds are present at Kerkini Lake (i.e. usually from October to late December, but this time may be extended to the end of the wintering period). Furthermore, because LWfG usually arrives at Kerkini Lake in early October, the various plant species occurring in the marshy habitat should have had time to grow sufficiently to provide food for the LWfG on their arrival. Sprouting of these plants should therefore occur at least 1–1.5 months prior to the arrival of the LWfG at Kerkini Lake, i.e. not later than the end of August. This is more or less what happens at Kerkini Lake due to the current operation of the dam but for other management purposes (crop irrigation and flood control). This regime is considered vital for the LWfG and it is therefore important to safeguard the existing hydrological regime in the future in a way which will incorporate the needs of this species in a flexible way.

Supplementary Material

To view supplementary material for this article, please visit https://doi.org/10.1017/ S0959270916000393

Acknowledgements

We would like to thank Dr. Theodoros Naziridis, director of the Management Body of Kerkini Lake National Park, for his support and constructive comments during the whole study. Gratitude is also expressed to Kostas Papadopoulos, Panagiotis Chatzigiannidis, Sotiris Moutzelos and Michalis Davis, personnel of the Management Body of Kerkini Lake National Park, for their help in the field. We would also like to thank Ioakim Vassiliadis, Alkmini Mpataka (Forest Research Institute) for the help in the field and for laboratory assistance and Dr. Georgios Menexes for statistical advice. This research was carried out in the framework of the EU LIFE + project "Safeguarding the Lesser White-fronted Goose Fennoscandian population in key wintering and staging sites within the European flyway" (LIFE 10 NAT/GR/000638), which was funded by the European Commission and the Norwegian Directorate for Nature Management. The Forest Research Institute, Hellenic Agricultural Organization "DEMETER" receives support from the Hellenic Ministry of Rural Development and Food.

References

- Aarvak, T., Øien, I. J. and Nagy, S. (1996) The Lesser White fronted Goose monitoring programme. Annual report 1996. Klæbu, Norway: Norwegian Ornithological Society. (NOF Rapportserie report No. 7–1996).
- Alipayo, D., Valdez, R., Holechek, J. L. and Cardenas, M. (1992) Evaluation of microhistological analysis for determining ruminant diet botanical composition. *J. Range. Manage.* 45: 148–152.
- Aloupi, M., Kazantzidis, S., Akriotis, T., Bantikou, E. and Hatzidaki, V.-O. (2015) Lesser White-fronted (*Anser erythropus*) and Greater White-fronted (*A. albifrons*) Geese wintering in Greek wetlands are not

threatened by Pb through shot ingestion. *Sci. Total Envir.* 527–528: 279–286.

- AOAC (1990) Official method of analysis. Washington, DC: Association of Official Analytical Chemists.
- Bartolomé, J., Franch, J., Gutman, M. and Seligman, N. G. (1995) Technical note: Physical factors that influence fecal analysis estimates of herbivore diets. *J. Range Manage*. 48: 267–270.
- Best, R. J. and Arcese, P. (2009) Exotic herbivores directly facilitate the exotic grasses they graze: mechanisms for an unexpected positive feedback between invaders. *Oecologia* 159: 139–150.

- BirdLife International (2013) *Anser erythropus. The IUCN Red List of Threatened Species. Version* 2014.3. <www.iucnredlist.org>.
- BirdLife Norway and WWF Finland (2016) Portal to the Lesser White-fronted Goose. The Fennoscandian Lesser White-fronted Goose project. http://www.piskulka.net>.
- Bos, D., Drent, R. H., Rubinigg, M. and Stahl, J. (2005) The relative importance of food biomass and quality for patch and habitat choice in Brent Geese *Branta bernicla*. *Ardea* 93: 5–16.
- Cazacu, S., Rotsios, K. and Moshonas, G. (2014) Consumers' purchase intentions towards Water Buffalo Milk Products (WBMPs) in the Greater Area of Thessaloniki, Greece. *Procedia Econ. Finance* 9: 407–416.
- Chudzińska, M. E., van Beest, F. M., Madsen, J. and Nabe-Nielsen, J. (2015) Using habitat selection theories to predict the spatiotemporal distribution of migratory birds during stopover–a case study of pink-footed geese Anser brachyrhynchus. Oikos 124: 851–860.
- Cong, P., Wang, X., Cao, L. and Fox, A. D. (2012) Within-winter shifts in Lesser Whitefronted Geese *Anser erythropus* distribution at East Dongting Lake, China. *Ardea* 100: 5–11.
- Cook, C. W. and Stubbendieck, J. (1986) Range research: basic problems and techniques. Colorado, USA: Society for Range Management.
- Folmer, E. O., Olff, H. and Piersma, T. (2010) How well do food distributions predict spatial distributions of shorebirds with different degrees of self-organization? *J. Anim. Ecol.* 79: 747–756.
- Fox, A. D., Madsen, J., Boyd, H., Kuijken, E., Norriss, D. W., Tombre, I. M. and Stroud, D. A. (2005) Effects of agricultural change on abundance, fitness components and distribution of two arctic-nesting goose populations. *Global Change Biol.* 11: 881–893.
- Fox, A. D., Ebbinge, B. S., Mitchell, C., Heinicke, T., Aarvak, T., Colhoun, K., Clausen, P., Dereliev, S., Faragó, S., Koffijberg, K., Kruckenberg, H., Loonen, M. J. J. E., Madsen, J., Mooij, J., Musil, P., Nilsson, L., Pihl, S. and van der Jeugd, H. (2010) Current estimates of goose population sizes in western Europe, a gap analysis

and an assessment of trends. *Ornis Svec.* 20: 115–127.

- Gill, R. B., Carpenter, L. H., Bartmann, R. M., Baker, D. L. and Schoonveld, G. G. (1983) Fecal analysis to estimate mule deer diets. *J. Wildl. Manage.* 47: 902–915.
- Gill, J. A., Watkinson, A. R. and Sutherland, W. J. (1997) Causes of the redistribution of Pink-footed Geese *Anser brachyrhynchus* in Britain. *Ibis* 139: 497–503.
- Goering, H. K. and van Soest, P. J. (1970) Forage fibre analyses (apparatus, reagents, procedures, and some applications).
 Washington, DC: Agric. Res. Serv., USDA. (Agriculture Handbook No. 379).
- Holechek, J. L. and Gross, B. D. (1982a) Training needed for quantifying simulated diets from fragmented range plants. *J. Range Manage.* 35: 644–647.
- Holechek, J. L. and Gross, B. D. (1982b) Evaluation of different calculation procedures for microhistological analysis. *J. Range Manage*. 35: 721–723.
- Inger, R., Harrison, X. A., Ruxton, G. D., Newton, J., Colhoun, K., Gudmundsson, G. A., McElwaine, G., Pickford, M., Hodgson, D. and Bearhop, S. (2010) Carry-over effects reveal reproductive costs in a long-distance migrant. *J. Anim. Ecol.* 79: 974–982.
- Johnson, M. D. and Sherry, T. W. (2001) Effects of food availability on the distribution of migratory warblers among habitats in Jamaica. J. Anim. Ecol. 70: 546–560.
- Jones, T., Martin, K., Barov, B. and Nagy, S. (compilers). (2008) International Single Species Action Plan for the conservation of the Western Palearctic population of the Lesser White-fronted Goose Anser erythropus. Bonn, Germany: AEWA Technical Series No 36.
- Karmiris, I., Kazantzidis, S. and Panagiotopoulou, M. (2009) A note on the diet of the Lesser White-fronted Goose wintering in the Evros Delta, Greece. Pp. 60–64 in P. Tolvanen, I. J. Oien and K. Ruokolainen eds. *Conservation of Lesser White-fronted goose on the European migration route*. Final report of the EU LIFE Nature project 2005– 2009. WWF Finland report 27 and NOF Rapportserie report No 1 -2009.
- Karmiris, I., Platis, P., Kazantzidis, S. and Papachristou, T. G. (2016a) Habitat use

by free grazing water buffaloes at the Kerkini Lake. *Options Méditerranéennes* 114: 151–154.

- Karmiris, I., Platis, P., Kazantzidis, S. and Papachristou, T. G. (2016b) Cereals attract wild avian herbivores in wet grasslands – Implications for range management. *Options Méditerranéennes* 114: 237–240.
- Kazantzidis, S. and Naziridis, T., compilers. (1999) National Action plan of the Lesser White-fronted Goose (Anser erythropus Linnaeus, 1758). Athens, Greece: WWF Greece, Hellenic Ornithological Society, Society for the Protection of Prespa. (LIFE Nature project B4–3200/96/499).
- Kazantzidis, S., Vasiliadis, I., Ilias, V. and Makriyianni, E. (2015) Direct and indirect impact assessment of hunting activities on the wintering Lesser White-fronted Goose (*Anser erythropus*), in Evros Delta, Greece. Final Report of the LIFE Nature Project: LIFE10 NAT/GR/000638 "Safeguarding the Lesser White-fronted Goose Fennoscandian population in key wintering and staging sites within the European flyway". Thessaloniki, Greece: Hellenic Agricultural Organization "DEMETER" – Forest Research Institute. (In Greek with English summary).
- Krebs, C. J. (1999) Ecological methodology. California, USA: Addison-Welsey Educational Publishers.
- Legakis, A. and Maragou, P. (2009) *The Red Data Book of Threatened Animal Species of Greece*. Athens, Greece: Hellenic Zoological Society.
- Leslie, D. M. Jr., Vavra, M., Starkey, E. E. and Slater, R. C. (1983) Correcting for differential digestibility in microhistological analysis involving common coastal forages of the Pacific Northwest. *J. Range Manage.* 36: 730–732.
- Litvaitis, J. A., Titus, K. and Anderson, E. M. (1996) Measuring vertebrate use of terrestrial habitats and foods. Pp. 254–274 in T. A. Bookhout ed. *Research and management techniques for wildlife and habitats*. Bethesda, Maryland, USA: The Wildlife Society.
- Lorentsen, S-H and Spjøtvoll, Ø. (1990) Notes on the food choice of breeding Lesser White-fronted Goose *Anser erythropus*. *Fauna Norv. Ser. C., Cinclus* 13: 87–88.

- Lorentsen, S.-H., Øien, I. J. and Aarvak, T. (1998) Migration of Fennoscandian Lesser White-fronted Goose *Anser erythropus* mapped by satellite telemetry. *Biol. Conserv.* 84: 47–52.
- Lukács, B. A., Sramkó, G. and Molnár, A. (2013) Plant diversity and conservation value of continental temporary pools. *Biol. Conserv.* 158: 393–400.
- Markkola, J., Niemelä, M. and Rytkonen, S. (2003) Diet selection of lesser white-fronted geese *Anser eruthropus* at a spring staging area. *Ecography* 26: 705–714.
- Mohammad, A. G., Pieper, R. D., Wallace, J. D., Holechek, J. L. and Murray, L. W. (1995) Comparison of fecal analysis and rumen evacuation techniques for sampling diet botanical composition of grazing cattle. *J. Range Manage*. 48: 202–205.
- Morrissette, M., Bêty, J., Gauthier, G., Reed, A. and Lefebvre, J. (2010) Climate, trophic interactions, density dependence and carry-over effects on the population productivity of a migratory Arctic herbivorous bird. *Oikos* 119: 1181–1191.
- Newton, I. (1998) *Population limitation in birds*. San Diego, USA: Academic Press.
- Niemelä, M. and Markkola, J. (1997) Diet selection of the Lesser white-fronted geese Anser erythropus in the spring staging area of Tömppa seashore meadow, Hailuoto, Finland.
 Pp. 43–44 in P. Tolvanen, K. Ruokolainen, J. Markkola and R. Karvoneneds. Finnish Lesser White-fronted Goose Conservation project. Annual Report 1997. Helsinki: WWF Finland. (Report No. 9).
- Owen, M. (1990) The damage-conservation interface illustrated by geese. *Ibis* 132: 238–252.
- Owen, M. and Black, J. M. (1990) Waterfowl ecology. New York, USA: Chapman & Hall.
- Pál, R., Pinke, G., Oláh, E., Csiky, J. and Koltai, J. P. (2006) Untersuchung der Unkrautvegetation auf überstauten Ackerflächen in Süd-West Ungarn. J. Plant Dis. Prot. Spec. Issue XX: 567–576.
- Panagiotopoulou, M., Tsougrakis, Y., Naziridis, T. and Makriyanni, E. (2009) Monitoring of Lesser White-fronted Geese in Greece. Pp. 60–64 in P. Tolvanen, I. J. Oien and K. Ruokolainen eds. Conservation of Lesser White-fronted goose on the European

migration route. Final report of the EU LIFE Nature project 2005–2009. WWF Finland report 27 and NOF Rapportserie report No 1 -2009.

- Paola, V. S., Cid, M. S., Brizuela, M. A. and Ferri, C. M. (2005) Microhistological estimation of grass leaf blade percentages in pastures and diets. *Rangel. Ecol. Manage.* 58: 207–214.
- Percival, S. M. (1993) The effects of reseeding, fertilizer application and disturbance on the use of grasslands by barnacle geese, and the implications for refuge management. J. Appl. Ecol. 30: 437–443.
- Sedinger, J. S. (1997) Adaptations to and consequences of an herbivorous diet in grouse and waterfowl. *Condor* 99: 314–326.
- Soininen, E. M., Hübner, C. E. and Jónsdóttir, I. S. (2010) Food selection by barnacle geese (*Branta leucopsis*) in an Arctic pre-breeding area. *Polar Res.* 29: 404–412.
- Stroh, H. G. (2006) Contribution to the ephemeral wetland vegetation along riverbanks and lakeshores of Western Thrace (NE Greece). *Tuexenia* 26: 353–388.
- Summers, R. W., Underhill, L. G., Howells, R. J., Vickery, J. A. and Jones, R. P. (1996) Phenology of migration and use of wintering sites by the increasing population of dark-bellied brent geese, *Branta bernicla bernicla. J. Zool.* 239: 197–208.
- Tsougrakis, Y., Panagiotopoulou, M. and Makriyanni, E. (2009) Public awareness campaign for the Lesser White-fronted Goose in Greece. Pp. 65–67 in P. Tolvanen, I. J. Oien and K. Ruokolainen eds.

Conservation of Lesser White-fronted goose on the European migration route. Final report of the EU LIFE Nature project 2005-2009. WWF Finland report 27 and NOF Rapportserie report No 1 – 2009.

- van der Wal, R., van Wijnen, H., van Wieren, S., Beucher, O. and Bos, D. (2000) On facilitation between herbivores: How brent geese profit from brown hares. *Ecology* 81: 969–980.
- Vangeluwe, D. (2004) The entire European breeding population of Lesser White-fronted Goose wintering in the Evros Delta, Greece?
 Pp. 53–54 in T. Aarvak and S. Timonen eds. *Fennoscandian Lesser White-fronted Goose conservation project. Report 2001–2003*.
 WWF Finland Report No20 & Norwegian Ornithological Society, NOF Rapportserie report No. 1-2004.
- van Soest, P. J., Robertson, J. B. and Lewis, B. A. (1991) Methods for dietary fiber, neutral detergent fiber and non-starch polysaccharides in relation to animal nutrition. *J. Dairy Sci.* 74: 3583–3597.
- Vickery, J. A. and Gill, J. A. (1999) Managing grassland for wild geese in Britain: a review. *Biol. Conserv.* 89: 93–106.
- Wang, X., Fox, A. D., Cong, P., Barter, M. and Cao, L. (2012) Changes in the distribution and abundance of wintering Lesser Whitefronted Geese *Anser erythropus* in eastern China. *Bird Conserv. Int.* 22: 128–134.
- Wang, X., Fox, A. D., Cong, P. and Cao, L. (2013) Food constraints explain the restricted distribution of wintering Lesser White-fronted Geese *Anser erythropus* in China. *Ibis* 155: 576–592.

ILIAS KARMIRIS, SAVAS KAZANTZIDIS, PANAGIOTIS PLATIS, THOMAS G. PAPACHRISTOU*

Forest Research Institute, Hellenic Agricultural Organisation "DEMETER", 57006 Vassilika, Thessaloniki, Greece.

*Author for correspondence; e-mail: thomas.papachristou@fri.gr

Received 3 July 2015; revision accepted 9 September 2016; Published online 15 May 2017