cambridge.org/jhl

# **Research Paper**

\*Current address: School of Food and Agriculture, University of Maine, 5735 Hitchner Hall, Room 216, Orono, Maine 04469, USA.

**Cite this article:** Shea SA, Fedynich AM, Wester DB (2021). Assessment of the helminth fauna in northern bobwhites (*Colinus virginianus*) occurring within South Texas. *Journal of Helminthology* **95**, e5, 1–7. https:// doi.org/10.1017/S0022149X20001029

Received: 9 September 2020 Revised: 12 December 2020 Accepted: 13 December 2020

#### Key words:

Aulonocephalus pennula; caecal worm; Colinus virginianus; helminth community; northern bobwhite; parasites; Texas

Author for correspondence: S.A. Shea, E-mail: stephanie.shea@maine.edu

© The Author(s), 2021. Published by Cambridge University Press. This is an Open Access article, distributed under the terms of the Creative Commons Attribution licence (http://creativecommons.org/licenses/by/4.0/), which permits unrestricted re-use, distribution, and reproduction in any medium, provided the original work is properly cited.



# Assessment of the helminth fauna in northern bobwhites (*Colinus virginianus*) occurring within South Texas

# S.A. Shea<sup>\*</sup> (10), A.M. Fedynich and D.B. Wester

Caesar Kleberg Wildlife Research Institute, Texas A&M University-Kingsville, 700 University Boulevard, MSC 218, Kingsville, TX 78363, USA

#### Abstract

Populations of northern bobwhites (Colinus virginianus; hereafter bobwhite) have been declining across their geographic range in North America, prompting consideration of the role parasites may play. We conducted this study to learn about the helminth fauna in South Texas, a region that supports a sustainable bobwhite population. Helminths were examined from 356 bobwhites collected during the 2014–2015 (n = 124) and 2015–2016 (n = 232) hunting seasons, when increasing trends in precipitation were observed in comparison with the previous two years. Ten helminth species were found, consisting of 14,127 individuals. Of these, all are heteroxenous parasites and three are pathogenic (Dispharynx nasuta, Tetrameres pattersoni and Oxyspirura petrowi). Aulonocephalus pennula numerically dominated the component community (81% prevalence, 99% of the total helminths found), whereas each of the remaining species occurred rarely ( $\leq 9\%$  prevalence) and contributed few individuals ( $\leq 0.4\%$ ) to the helminth community. Prevalence and abundance of A. pennula were not influenced by host age, sex or body mass, but abundance was higher during the 2014-2015 than the 2015-2016 hunting season. Our findings indicate that the helminth community in bobwhites from South Texas can vary during long-term, highly variable precipitation conditions and these communities are more similar to those found in the Rolling Plains of Texas than those found in the eastern part of the bobwhite's geographic range in the US.

## Introduction

The northern bobwhite (*Colinus virginianus*; hereafter bobwhite) is a prized upland game bird across its geographic range in the US that is experiencing a long-term population decline. This decline is likely a result of the continued reduction and fragmentation of its habitat (Brennan, 1991; Hernández *et al.*, 2013), though declines have continued despite attempts to improve habitat (Brennan *et al.*, 2007; Hernández & Peterson, 2007).

Interest in helminth parasites as a possible proximate factor in the bobwhite decline has spurred a flurry of recent studies within Texas (see review in Peterson & Fedynich, in press). Some studies have focused on species likely to cause pathology such as the eyeworm (*Oxyspirura petrowi*; Villarreal *et al.*, 2012; Bruno *et al.*, 2015; Dunham *et al.*, 2016, 2017; Henry *et al.*, 2017) and the caecal worm (*Aulonocephalus pennula*; Henry *et al.*, 2017), whereas other studies have used a community survey approach (Olsen & Fedynich, 2016; Villarreal *et al.*, 2016; Bruno *et al.*, 2018, 2019). Findings from these studies have shown that geographic location, season, year and variation in precipitation can influence helminth species richness, prevalence and abundance in bobwhites, highlighting the importance of temporal helminth surveys in regions characterized by stochastic environmental conditions.

There has been only one recent helminth survey of bobwhites in South Texas, which occurred the two years immediately prior to our study during the 2012–2013 and 2013–2014 bobwhite hunting seasons (Olsen & Fedynich, 2016). This study examined the helminth community in bobwhites during a severe drought period (NOAA, 2020), representing the decline phase of the host's (i.e. bobwhite) boom-and-bust cycle (see Lusk *et al.*, 2007 for designation of bobwhite population 'cycles' in South Texas). These cycles are regulated by variable rainfall, which impacts habitat quality. Tri *et al.* (2012) found cumulative rainfall from 1 April through 31 August explained 94% of the amount of variation in bobwhite productivity (i.e. age ratios in the fall hunter harvest) within South Texas. Consequently, there is a need to examine helminth communities temporally over the host boom-and-bust cycle to determine whether community structure (prevalence and abundance) and patterns (distribution patterns, diversity, numerical dominance) in bobwhites occurring within South Texas during a wet period and relate our findings to the host boom-and-bust cycle within the region and from distinctly different physiographic environments.

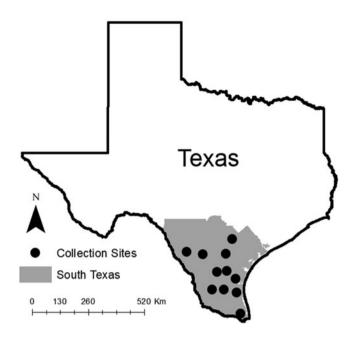


Fig. 1. Northern bobwhite (*Colinus virginianus*) collections during the 2014–2015 and 2015–2016 hunting seasons within South Texas (Gould *et al.*, 1960).

#### Materials and methods

# Study area

The study was conducted in South Texas (fig. 1), which represents approximately 9,676,800 ha (Texas Comptroller, 2020). Because of its importance as one of the last remaining regions with good bobwhite populations, South Texas was designated a Legacy Landscape of National Significance for Northern Bobwhite Conservation by the National Bobwhite Conservation Initiative in 2014 (Brennan, 2014).

The climate of South Texas ranges from humid subtropical along the Gulf of Mexico to warm semi-arid inland along the western Texas–Mexico border. Annual precipitation ranges from 46–97 cm (TPWD, 2020), with periods of drought followed by excessive rain events and localized flooding (Fulbright & Bryant, 2003). The region consists of a mixture of prairie grasslands, live oak (*Quercus virginiana*) woodlands, honey mesquite (*Prosopis glandulosa*), prickly pear (*Opuntia engelmannii*) and acacias (*Acacia* spp.) (Gould, 1962; Smeins *et al.*, 1992; Hernández *et al.*, 2007).

Climate data were obtained from the National Centers for Environmental Information interactive GIS map portal (NOAA, 2020) covering the periods April–September 2012–2015. Palmer Drought Severity Index (PDSI) values were averaged across the South Texas region during each of the four periods to determine their respective PDSI range category (extreme drought: -4.00 and below; severe drought: -3.00 to -3.99; moderate drought: -2.00to -2.99; mid-range: -1.99 to +1.99; moderately moist: +2.00 to +2.99; very moist: +3.00 to +3.99; extremely moist: +4.00 and above) to assess overall conditions in South Texas.

#### Host and helminth collection

Bobwhites were donated by cooperators during the hunting seasons of 2014–2015 (25 October–22 February) and 2015–2016 (31 October–28 February). Cooperators were asked to place harvested bobwhites immediately in individual plastic bags labelled with location and date, and store on ice in coolers until they could be placed in a freezer at the end of each morning or afternoon hunt. Frozen carcasses were transported to and stored in freezers at the Buddy Temple Wildlife Pathology and Diagnostic Laboratory in Kingsville, Texas.

Each bobwhite was thawed overnight, massed using a calibrated scale, aged (juvenile or adult) and sexed using plumage characteristics and necropsied (see Shea (2016) for specific details on necropsy procedures). Nematodes were fixed in glacial acetic acid prior to storage in a solution containing 70% ethyl alcohol and 8% glycerine. Cestodes and acanthocephalans were fixed in acid-formalin-ethyl alcohol prior to storage in 70% ethyl alcohol. For identification and counting, nematode specimens were placed on ethyl alcoholglycerine wet-mounted microscope slides and examined using a dissection scope  $(1-40\times)$  and a compound light microscope  $(100\times$  and 400×). When necessary for identification, cestodes and acanthocephalans were stained with Harris Haematoxylin containing an Eosin counterstain, mounted in Canada balsam on microscope slides and examined under magnification (compound light microscope, 100× and 400×). Cestodes were counted based on the number of scoleces recovered. If no scolex was found and there was uncertainty as to the occurrence of more than one cestode of the same species within the same host individual, intensity was assumed (conservatively) to be one. Voucher specimens were deposited at the Sam Houston State University Parasite Museum, Sam Houston State University, Huntsville, Texas (accession numbers SHSUP001587-SHSUP001598). Parasitological terms follow recommendations of Bush et al. (1997), where intensity was used for infrapopulation infection within an individual host and abundance was used to describe component population infections within the host sample (includes infected and uninfected hosts). Helminth species were defined as common (≥75% prevalence), intermediate (≥25 and <75% prevalence) or rare (<25% prevalence) following Landgrebe *et al.* (2007).

#### Statistical analyses

Analyses were conducted using Statistical Analysis Software (SAS) 9.3 (SAS Institute Inc., Cary, North Carolina, USA) on the common helminth species to evaluate the effects of host intrinsic (age, sex, mass) and extrinsic (year 'hunting season') variables. Prevalence data for age, sex and year were analysed using a generalized linear model fitted with a binomial distribution and a logit link function. Abundance data were analysed using a generalized linear model and a log link function for a negative binomial response distribution where the independent variables were host age, host sex and year; the effects of body mass were tested by adding this variable as a continuous covariable (independent variable). An analysis of variance test was used to compare mean masses between non-infected and infected birds. Normality of residuals was tested with the Shapiro-Wilk test and the Welch's test was used when there were heterogeneous variances. Level of significance for statistical analyses was set at  $\alpha < 0.05$ . Descriptive statistics are presented as a mean ± standard error.

Two similarity indices were used to evaluate differentiation diversity ( $\beta$ ) of helminth component communities for the main effects of host age, sex and year. The Jaccard's coefficient of similarity index (JC<sub>i</sub>; Magurran, 2004) assessed the numerical similarity of shared species between component communities, and the percent similarity index (PS<sub>i</sub>; Krebs, 1999) was used to measure similarity of species' abundances between component communities

	P	revalence	Intens	sity	Abundance		
Species	Ν	% (95% CI)	$\bar{X} \pm SE$	Range	$\bar{X} \pm SE$	Total	% of total
Aulonocephalus pennula (C, LI, SI) <sup>a</sup>	287	81 (76–85)	48.6 ± 5.2	1-635	39.1 ± 4.3	13,935	98.6
Raillietina colinia <sup>b</sup> (SI)	32	9 (6-12)	$1.9 \pm 0.5$	1–15	<0.2 ± <0.1	60	0.4
Oncicola canis <sup>c</sup> (NM, CS, HP)	18	5 (3-8)	$3.2 \pm 1.0$	1–13	$0.2 \pm 0.1$	57	0.4
Dispharynx nasuta (P)	1	<1 (<1-2)	25 ± NA	25	$0.1 \pm 0.1$	25	0.2
Rhabdometra odiosa (SI)	19	5 (3-8)	$1.1 \pm 0.1$	1–3	0.1±<0.1	21	0.1
Oxyspirura petrowi (E)	14	4 (2–7)	$1.2 \pm 0.1$	1–2	<0.1±<0.1	17	0.1
Tetrameres pattersoni (P)	5	1 (<1-3)	$1.4 \pm 0.2$	1–2	<0.1±<0.1	7	<0.1
Mediorhynchus papillosus (SI)	2	1 (<1-2)	0.5 ± 0.5	1–2	<0.1±<0.1	3	<0.1
Gongylonema sp. (P)	1	<1 (<1-2)	1.0 ± NA	1	<0.1±<0.1	1	<0.1
Skrjabinia cesticillus (SI)	1	<1 (<1-2)	1.0 ± NA	1	<0.1±<0.1	1	<0.1

SE, standard error; CI, confidence interval.

<sup>a</sup>Helminth microhabitat: C, ceca; CS, crop serosa; E, eye surface, infraorbital glands and ducts; HP, heart pericardium; Ll, large intestine; NM, neck muscle; P, proventriculus; SI, small intestine. <sup>b</sup>Includes 20 individual bobwhites that were infected with 20 *Raillietina* individuals that could not be identified to species because of poor quality of specimens.

<sup>c</sup>Based on findings of Olsen (2014).

standardized as percentages. These indices were also used to compare overall helminth component communities between our study that occurred during a wetter period in South Texas to that of Olsen & Fedynich (2016), which occurred during a drier period. Species abundances in our study were ranked from high to low to qualitatively assess numerical dominance.

#### Results

Three hundred and fifty-six bobwhite carcasses were donated by cooperators during the 2014–2015 (n = 124; 64 females, 60 males; 67 juveniles, 57 adults) and 2015–2016 (n = 232; 108 females, 124 males; 149 juveniles, 83 adults) hunting seasons. Ten helminth species were found and accounted for 14,127 individuals (table 1). Nematodes were the most common taxonomic group followed by cestodes and acanthocephalans (table 1). Helminths were found in the ceca, crop, eye surface, intra-orbital glands and ducts, heart pericardium, large intestine, neck muscle, proventriculus and small intestine (table 1).

Aulonocephalus pennula was the most common and abundant species, occurring in 287 of the 356 (81%) bobwhites and accounting for 13,935 (99%) of the total helminth individuals at the component community level (table 1). Each of the remaining species occurred rarely ( $\leq$ 9% prevalence) and contributed few individuals ( $\leq$ 0.4%; table 1). Dispharynx nasuta and Gongylonema sp. are reported for the first time from quail in South Texas. Species found that are known to be pathogenic in bobwhite included O. petrowi, Tetrameres pattersoni and D. nasuta, which occurred in 4%, 1% and <1% of the bobwhites, respectively (table 1).

At the infracommunity level, infections averaged  $1.1 \pm <0.1$  species and ranged from 1–4 species (fig. 2). Intensity of infection of *A. pennula* ranged from 1 to 635 individuals, whereas intensity in the remaining species ranged from 1 to 25 individuals (table 1). Most (66–81%) individual bobwhites infected with *A. pennula* had 1–50 individuals, whereas few (<1%) *A. pennula*-infected bobwhites had many (>500; fig. 3).

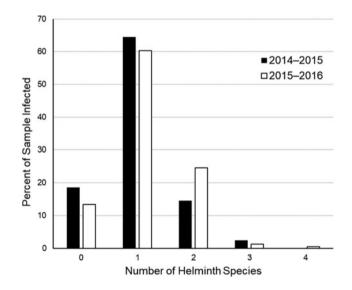


Fig. 2. Percent distribution of number of helminth species found in 124 northern bobwhites (*Colinus virginianus*) collected during the 2014–2015 hunting season and 232 northern bobwhites collected during the 2015–2016 hunting season in South Texas.

#### Influence on host age, sex, mass and year

Aulonocephalus pennula was the only common helminth species in which statistical analysis could be performed. Prevalence and mean abundance of *A. pennula* did not differ for host age, host sex or host body mass (table 2). Additionally, there was no difference between the mean body mass of infected and non-infected bobwhites (table 2). Prevalence of *A. pennula* did not differ by year; however, bobwhites collected during the 2014–2015 hunting season had a significantly higher mean abundance of *A. pennula* (53.7 ± 8.8) than those collected during the 2015–2016 hunting season (31.7 ± 3.8; table 2).

Noticeable differences in species composition were observed using  $JC_i$  between cohorts of host age, sex and year (table 3).

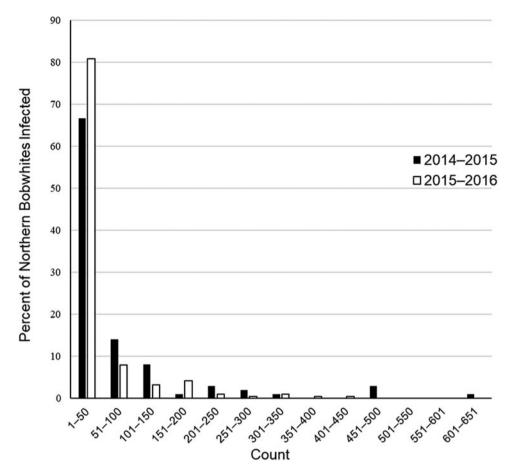


Fig. 3. Percent distribution of Aulonocephalus pennula infecting 99 northern bobwhites (Colinus virginianus) collected during the 2014–2015 hunting season and 188 bobwhites collected during the 2015–2016 hunting season in South Texas.

Table 2. Estimated prevalence and mean abundance of Aulonocephalus pennula with associated statistical metrics by host age, host sex and year of infection from
356 bobwhites (Colinus virginianus) collected during the 2014–2015 and 2015–2016 hunting seasons in South Texas.

	Estimated prevalence	Statistical metrics	Mean abundance	Statistical metrics
Category	% ± SE	F-statistic, P-value	$\bar{X} \pm SE$	F-statistic, P-value
Adult ( <i>n</i> = 140)	80.3 ± 3.5	$F_{1,350} = 0.01, P > 0.91$	43.1 ± 7.0	$F_{1,350} = 0.19, P > 0.67$
Juvenile ( <i>n</i> = 216)	80.8 ± 2.8		39.4 ± 5.0	
Female ( <i>n</i> = 172)	81.4 ± 3.1	$F_{1,350} = 0.18, P > 0.68$	$41.9\pm6.1$	$F_{1,350} = 0.03, P > 0.87$
Male ( <i>n</i> = 184)	79.6 ± 3.1		40.6 ± 5.6	
2014–2015 hunting season (n = 124)	80.0 ± 3.6	$F_{1,350} = 0.05, P > 0.82$	53.7 ± 8.8	$F_{1,350} = 6.92, P < 0.01$
2015–2016 hunting season (n = 232)	81.1 ± 2.7		31.7 ± 3.8	
Body mass infected $(n = 287)$	NA	NA	$158.8 \pm 1.3^{a}$	$t_{354} = 0.30^{\text{b}}, P > 0.77$
Body mass non-infected (n = 69)	NA	NA	$158.3 \pm 0.7^{\circ}$	
Body mass ( <i>n</i> = 356)	$\hat{\boldsymbol{\beta}}$ = -0.00255 <sup>d</sup>	$F_{1,350} = 0.05, P > 0.82$	$\hat{\boldsymbol{\beta}}$ = 0.007459 <sup>e</sup>	$F_{1,350} = 0.64, P > 0.42$

SE, standard error.

<sup>a</sup>Represents mean body mass in grams of infected individuals ± SE.

<sup>b</sup>T-statistic value comparing mean body mass of infected vs non-infected individuals.

<sup>c</sup>Represents mean body mass in grams of non-infected individuals ± SE.

<sup>d</sup>Effect of host body mass on estimated prevalence represented by the coefficient value in the generalized linear model.

<sup>e</sup>Effect of host body mass on estimated mean abundance represented by the coefficient value in the generalized linear model.

However, values for PS<sub>i</sub> of host age, sex and year were identical at 0.99 (table 3). Overall helminth component community comparisons to that of Olsen & Fedynich (2016) found disparity in number of shared species (JC<sub>i</sub> = 0.5; six of the 13 species found in the

two studies co-occurred), whereas both studies showed similarity in species' distributions ( $PS_i = 96.4$ ; table 3).

Severe drought conditions (average PDSI for South Texas: -3.00 to -3.99) occurred during April–September 2012 and

Table 3. Jaccard's coefficient of similarity (JC<sub>i</sub>) and percent similarity (PS<sub>i</sub>) indices for helminth component community comparisons within each cohort of host age, sex and year of collection in 356 northern bobwhites (Colinus virginianus) collected during the 2014-2015 and 2015-2016 hunting seasons in South Texas, and overall helminth component community comparisons between the current study and Olsen & Fedynich (2016).

Comparison	$JC_i^a$	$PS_i^{b}$
Adults ( $n = 140$ ) vs juveniles ( $n = 216$ )	0.6	99.2
Males ( <i>n</i> = 184) vs females ( <i>n</i> = 172)	0.5	99.2
2014–2015 (n = 124) vs 2015–2016 (n = 232)	0.6	98.8
Present study ( <i>n</i> = 356) vs Olsen & Fedynich (2016; <i>n</i> = 209)	0.5	96.4

<sup>a</sup>Values for JC<sub>i</sub> range from 0 to 1, where 0 = completely dissimilar communities and 1 = completely similar communities

<sup>b</sup>Values for PS<sub>i</sub> range from 0 to 100, where 0 = completely dissimilar communities and 100 = completely similar communities.

2013 during the study of Olsen & Fedynich (2016). Conditions began to improve April-September 2014 (-1.99 to +1.99) and continued during April-September 2015 (+3.00 to +3.99).

### Discussion

The helminth component community consisted of ten species. While all species were heteroxenous, only one species, A. pennula, demonstrated high prevalence, abundance and was numerically dominant (table 1). This likely precluded finding differences in A. pennula across host age, sex and mass.

The effect of numerical dominance also was observed in component community comparisons of PS<sub>i</sub> and with findings of Olsen & Fedynich (2016; table 3), which reduced the usefulness of  $PS_i$  in measuring diversity. A similar trend of A. pennula numerical dominance within the component community and high prevalence within bobwhite populations is apparent in the Rolling Plains as well, though abundance has been found to be about 2-3 times higher in recent community-wide surveys in the Rolling Plains  $(84.9 \pm 9.1 \text{ to } 128.6 \pm 14.9; \text{ Villarreal et al., 2016; Bruno et al.,}$ 2018, 2019) compared with the present study  $(39.1 \pm 4.3)$  and that of Olsen & Fedynich (2016,  $64.1 \pm 6.0$ ) from South Texas. While some of these studies span the same years and are consistent in sampling scheme and season of collection, others vary in their study design and sampling years, making interpretation regarding varying abundance difficult.

It is uncertain why A. pennula is so successful in Texas quail populations. Aulonocephalus pennula is an imbiber (Inglis, 1958) and does not seem to attach to host caecal tissues (Olsen et al., 2016; personal observations by authors), which could limit host immune response. Second, the intermediate host is presently thought to be an insect (Henry et al., 2018; Peterson & Fedynich, in press) that is likely abundant, comprises a major portion of the bobwhite's insect diet (insects represent 8-23% of the total diet; Larson et al., 2010) and is a highly suitable host for the larval stages of this helminth. In addition, there appeared to be a precipitation effect when comparing the present dataset to that of Olsen & Fedynich (2016), whose study occurred during severe drought conditions. Intensity of A. pennula decreased between the collection periods spanning the hunting seasons of 2012-2014 (82.2 ± 7.1) and 2014-2016 (48.6 ± 5.2), whereas prevalence remained relatively consistent (81% and 78%, respectively). Possibly, the proportion of infected

intermediate hosts decreased within their respective intermediate host populations as those populations increased in response to favourable environmental conditions. Thus, as the ratio of A. pennula-infected intermediate hosts to uninfected intermediate hosts decreased, intensity also decreased.

The pattern of a single common (>75% prevalence) species with the remaining species predominately being rare (<25% prevalence), or with a single species being intermediate ( $\geq 25$ and <75% prevalence), has been observed in large helminth community studies (host sample sizes >100) of scaled quail (*Callipepla* squamata) in western Texas (Fedynich et al., 2020) and bobwhites in South Texas (Olsen & Fedynich, 2016) and the Rolling Plains of Texas (Villarreal et al., 2016; Bruno et al., 2018, 2019). In addition, our findings and that of Olsen & Fedynich (2016) contrast with findings from the southeastern US in which there was a more distributed pattern of occurrence with reports of 11 helminth species (three intermediate, eight rare) in a sample of 71 bobwhites from Georgia, Florida and South Carolina (Kellogg & Prestwood, 1968), 15 species (four common, three intermediate, eight rare) in a sample of 185, 12 species (four common, one intermediate, seven rare) in a sample of 153, and 15 species (three common, two intermediate, ten rare) in a sample of 700 from Leon County, Florida (Davidson et al., 1980; Moore et al., 1986; Davidson et al., 1991, respectively).

Besides observing a difference in the frequency distribution of helminth species compared with the south-eastern edge of the bobwhite range, a notable difference in helminth lifecycle transmission strategy was identified. At least eight monoxenous species are known to occur in the south-eastern US (Davidson et al., 1982; Forrester & Spalding, 2003), which were absent in bobwhites from South Texas or limited to one to two species (Trichostrongylus tenuis = Trichostrongylus cramae; Demarais et al., 1987) occurring in wetter regions (e.g. Gulf Coast Prairies and Marshes ecoregion) that extend into coastal areas of South Texas and coastal areas in the eastern portion of South Texas (T. cramae and Strongyloides avium; Purvis et al., 1998). Consequently, there seems to be a link between wetter regimes and the presence and persistence of monoxenous species. Although the southeastern US climate is humid subtropical, South Texas experiences local climates of humid subtropical and semi-arid. However, unpredictable rainfall in South Texas, ranging from droughts to severe floods, results in the dramatic boom-and-bust cycle of bobwhites (Hernández et al., 2002), which occurs with much less magnitude in the southeastern US. These factors may negatively impact transmission potential of monoxenous species and favour heteroxenous species that can maintain infective stages within intermediate hosts during extreme environmental periods (Olsen & Fedynich, 2016). Consequently, South Texas may be incapable of supporting a helminth community in bobwhites similar in structure and pattern relative to the southeastern US.

Several rare species (Raillietina colinia, Rhabdometra odiosa, D. nasuta and Gongylonema sp.) were found in our study, which were absent in the study of Olsen & Fedynich (2016), whereas two rare species (Physaloptera sp. and Fuhrmannetta sp.) were reported in Olsen & Fedynich (2016) and not found in the present study (reflected in differences of JC<sub>i</sub> values of component communities; table 3). In addition, T. pattersoni and O. petrowi occurred infrequently (<4% prevalence) and at low intensities of one or two individuals per infected bird, whereas Olsen & Fedynich (2016) found a higher prevalence (10%) and higher  $(2.8 \pm 0.7)$  mean intensity of *T. pattersoni*, and a higher prevalence

(9%) and higher mean intensity  $(4.9 \pm 1.7)$  of *O. petrowi*. It is unclear whether these rare species are responding to factors related to precipitation. It may be more likely that the variation observed is related to sampling effort (Poulin, 1998), varying levels of detection probability among years due to fluctuating prevalence of rarely occurring species, and the probability of an infected host with a rare species being sampled.

Clearly, long-term studies are needed to understand the ecology and detection dynamics of rare species within South Texas. Further research is also warranted to determine how intermediate host population cycles react in environments with stochastic precipitation regimes and to determine prevalence and intensity of infections of intermediate hosts as bobwhites experience boom-and-bust cycles.

## Pathogenic species

Tetrameres pattersoni, O. petrowi and D. nasuta were found, which are known to cause morbidity (Davidson et al., 1991; Bruno et al., 2015; Dunham et al., 2016; Olsen & Fedvnich, 2016; Brym et al., 2018; Bruno et al., 2019) and mortality (Kellogg & Prestwood, 1968) in bobwhites. In South Texas, only T. pattersoni and O. petrowi were found (Olsen & Fedynich, 2016) prior to the present study in which D. nasuta is reported for the first time in South Texas. Our findings in South Texas contrast with recent surveys of helminth communities in the Rolling Plains, which report higher frequency (ranging 14-26%) and similar mean intensity  $(2.9 \pm 0.3 \text{ to } 3.8 \pm 0.1)$  of T. pattersoni and higher frequency (ranging 40-67%) and higher mean intensity  $(5.6 \pm 0.7 \text{ to } 14.2 \pm 0.2)$  of O. petrowi (Villarreal et al., 2016; Bruno et al., 2018, 2019). In addition, studies that focused on O. petrowi infections have reported intermediate to high (up to 95%) prevalence in the Rolling Plains ecoregion (Dunham et al., 2016, 2017; Dunham & Kendall, 2017). However, D. nasuta appears to be rare (<1%) in bobwhites within the Rolling Plains (Villarreal et al., 2016; Bruno et al., 2018, 2019) and South Texas (table 1). As noted previously, variation in study designs makes it difficult to draw conclusions from direct comparisons, though trends do seem apparent.

The dichotomy between geographic regions in Texas suggests that suitable intermediate hosts for *T. pattersoni* and *O. petrowi* in South Texas are not as prevalent as found in the Rolling Plains or that these helminths have difficulty in persistence or transmission within the South Texas landscape. Unfortunately, little is known about the ecology of pathogenic species in South Texas, which is needed to understand geographic variation within Texas. Regardless, the occurrence of pathogenic helminth species in Texas suggests that individual bobwhites have the potential to be negatively impacted. However, these species do not seem to occur with sufficient frequency or intensity to be a population regulator of bobwhites in South Texas.

Acknowledgements. We appreciate the help of numerous landowners, ranch managers and hunters who donated harvested bobwhites for parasite research. We are grateful to Dr Mike Kinsella for his expertise with helminth identifications and Dr Autumn Smith-Herron for providing help with staining protocols. We thank Megan Hess for her help making fig. 1 of this manuscript. We also thank the reviewers for their helpful suggestions and feedback. This is manuscript number 20-133 of the Caesar Kleberg Wildlife Research Institute.

**Financial support.** The René R. Barrientos Fund for Graduate Student Tuition provided support to S.A. Shea. This research was funded by the South Texas Chapter of Quail Coalition and the Caesar Kleberg Wildlife Research Institute.

#### Conflicts of interest. None.

**Ethical standards.** Bobwhite collection was approved by Texas Parks and Wildlife (SPR-0498-949) and research was conducted in accordance with Texas A&M University-Kingsville Institutional Animal Care and Use Committee (2012-09-29A) and Texas A&M University-Kingsville Institutional Biosafety Committee (2012-11-28-IBC-C-A2).

## References

- Brennan LA (1991) How can we reverse the northern bobwhite population decline? Wildlife Society Bulletin 19, 544–555.
- Brennan LA (2014) A legacy landscape for bobwhite conservation. South Texas Wildlife 18, 1–2. Available at https://www.ckwri.tamuk.edu/sites/default/files/ pdf-attachment/2016-05/fall\_2014.pdf (accessed 28 January 2020).
- Brennan LA, Hernández F and Bryant FC (2007) Introduction. pp. 3–5 in Brennan LA (Ed) Texas quails: ecology and management. College Station, TX, A&M University Press.
- Bruno A, Fedynich AM, Smith-Herron A and Rollins D (2015) Pathological response of northern bobwhites to *Oxyspirura petrowi* infections. *Journal of Parasitology* **101**, 364–368.
- Bruno A, Fedynich AM, Rollins D and Wester DB (2018) Helminth community and host dynamics in northern bobwhites from the Rolling Plains Ecoregion, U.S.A. Journal of Helminthology 93, 1–7.
- Bruno A, Rollins D, Wester DB and Fedynich AM (2019) Helminth survey of the northern bobwhite (*Colinus virginianus*) from the Rolling Plains of Texas, U.S.A. *Comparative Parasitology* 86, 10–16.
- Brym MZ, Henry C and Kendall RJ (2018) Potential parasite induced host mortality in northern bobwhite (*Colinus virginianus*) from the Rolling Plains ecoregion of west Texas. *Archives of Parasitology* 2, 1000115.
- Bush AO, Lafferty KD, Lotz JM and Shostak AW (1997) Parasitology meets ecology on its own terms: Margolis *et al.* revisited. *Journal of Parasitology* 83, 575–583.
- Davidson WR, Kellogg FE and Doster GL (1980) Seasonal trends of helminth parasites of bobwhite quail. *Journal of Wildlife Diseases* 16, 367–375.
- Davidson WR, Kellogg FE and Doster GL (1982) An overview of disease and parasitism in southeastern bobwhite quail. National Quail Symposium Proceedings 2, 57–62.
- Davidson WR, Kellogg FE, Doster GL and Moore CT (1991) Ecology of helminth parasitism in bobwhites from northern Florida. *Journal of Wildlife Diseases* 27, 185–205.
- Demarais S, Everett DD and Pons ML (1987) Seasonal comparison of endoparasites of northern bobwhites from two types of habitat in southern Texas. *Journal of Wildlife Diseases* 23, 256–260.
- Dunham NR, Bruno A, Almas S, Rollins D, Fedynich AM, Presley SM and Kendall RJ (2016) Eyeworms (Oxyspirura petrowi) in northern bobwhites (Colinus virginianus) from the Rolling Plains ecoregion of Texas and Oklahoma, 2011–2013. Journal of Wildlife Diseases 52, 562–567.
- Dunham NR and Kendall RJ (2017) Eyeworm infections of Oxyspirura petrowi, Skrjabin, 1929 (Spirurida: Thelaziidae), in species of quail from Texas, New Mexico and Arizona, USA. Journal of Helminthology 91, 491–496.
- Dunham NR, Peper ST, Downing C, Brake E, Rollins D and Kendall RJ (2017) Infection levels of the eyeworm Oxyspirura petrowi and caecal worm Aulonocephalus pennula in the northern bobwhite and scaled quail from the Rolling Plains of Texas. Journal of Helminthology, 91, 569–577. doi: 10.1017/S0022149X16000663.
- Fedynich AM, Bedford K, Rollins D and Wester DB (2020) Helminth fauna in a semi-arid host species – scaled quail (*Callipepla squamata*). Journal of Helminthology 94, E65. doi: 10.1017/S0022149X19000580
- Forrester DJ and Spalding MG (2003) Northern bobwhites. pp. 513–548 in Forrester DJ and Spalding MG (*Eds*) Parasites and diseases of wild birds in Florida. Gainesville, The University Press of Florida.
- Fulbright TE and Bryant FC (2003) The wild horse desert: climate and ecology. pp. 35–38 in Forgason CA, Bryant FC and Genho PC (Eds) Ranch management: integrating cattle, wildlife, and range. Kingsville, King Ranch Institute.
- **Gould FW** (1962) *Texas plants: a checklist and ecological summary.* Miscellaneous Publication 585. College Station, TX, Texas Agricultural Experiment Station.

- **Gould FW, Hoffman GO and Rechenthin CA** (1960) *Vegetational areas of Texas.* College Station, TX, Texas A&M University, Texas Agricultural Experiment Station, Leaflet No. 492.
- Henry C, Brym MZ, Kalyanasundaram A and Kendall RJ (2017) Oxyspirura petrowi and Aulonocephalus pennula infection in wild northern bobwhite quail in the Rolling Plains ecoregion, Texas: possible evidence of a die-off. Archives of Parasitology 1, 1–4.
- Henry C, Brym MZ, Kalyanasundaram A and Kendall RJ (2018) Molecular identification of potential intermediate hosts of *Aulonocephalus pennula* from the order Orthoptera. *Journal of Helminthology* **13**, 1–6.
- Hernández F and Peterson MJ (2007) Northern bobwhite ecology and life history. pp. 40–64 in Brennan LA (Ed) Texas quails: ecology and management. College Station, Texas A&M University Press.
- Hernández F, Guthery FS and Kuvlesky WP (2002) The legacy of bobwhite research in South Texas. *Journal of Wildlife Management* 66, 1–18.
- Hernández F, Perez RM and Guthery FS (2007) Bobwhites on the South Texas Plains. pp. 273–296 in Brennan LA (Ed) Texas quails: ecology and management. College Station, Texas A&M University Press.
- Hernández F, Brennan LA, DeMaso SJ, Sands JP and Wester DB (2013) On reversing the northern bobwhite population decline: 20 years later. *Wildlife Society Bulletin* **37**, 177–188.
- **Inglis WG** (1958) The comparative anatomy of the subulurid head (Nematoda): with a consideration of its systematic importance. *Proceedings of the Zoological Society of London* **130**, 577–604.
- Kellogg FE and Prestwood AK (1968) Gastrointestinal helminths from wild and pen-raised bobwhites. *Journal of Wildlife Management* 32, 468–475.
- Krebs CJ (1999) Other similarity measures. pp. 304–307 in Ecological methodology. 2nd edn. Menlo Park, CA, Addison-Wesley Educational Publishers Incorporated.
- Landgrebe JN, Vasquez B, Bradley RG, Fedynich AM, Lerich SP and Kinsella JM (2007) Helminth community of scaled quail (*Callipepla squamata*) from western Texas. *Journal of Parasitology* **93**, 204–208.
- Larson JA, Fulbright TE, Brennan LA, Hernández F and Bryant FC (2010) Texas bobwhites: a guide to their foods and habitat management. Austin, TX, University of Texas Press, 280 pp.
- Lusk JJ, Guthery FS, Peterson MJ and DeMaso SJ (2007) Evidence for regionally synchronized cycles in Texas quail population dynamics. *Journal of Wildlife Management* 71, 837–843.
- Magurran AE (2004) *Measuring biological diversity*. Malden, MA, Blackwell Publishing, 250 pp.

- Moore J, Freehling M and Simberloff D (1986) Gastrointestinal helminths of the northern bobwhite in Florida: 1968 and 1983. *Journal of Wildlife Diseases* 22, 497–501.
- National Oceanic and Atmospheric Administration (NOAA) (2020) Historical Palmer drought indices: maps. Available at https://www.ncdc. noaa.gov/temp-and-precip/drought/historical-palmers/psi/201504-201509 (accessed 2 February 2020).
- **Olsen AC** (2014) *Survey of quail parasites in South Texas.* MS thesis, Texas A&M University, Kingsville, Texas.
- **Olsen AC and Fedynich AM** (2016) Helminth infections in northern bobwhites (*Colinus virginianus*) from a legacy landscape in Texas, USA. *Journal of Wildlife Diseases* **52**, 576–581.
- Olsen AC, Brennan LA and Fedynich AM (2016) Helminths and the northern bobwhite population decline: a review. *Wildlife Society Bulletin* **40**, 388–393.
- **Peterson MJ and Fedynich AM** (In-Press) Diseases and parasites of Texas quails *in* Brennan LA (*Ed*) *Texas quails: ecology and management*. College Station, Texas A&M University Press.
- Poulin R (1998) Comparison of three estimators of species richness in parasite component communities. *Journal of Parasitology* 84, 485–490.
- Purvis JR, Peterson MJ, Dronen NO, Lichtenfels JW and Silvy NJ (1998) Northern bobwhites as disease indicators for the endangered Attwater's prairie chicken. *Journal of Wildlife Diseases* 34, 348–354.
- Shea SA (2016) Analysis of helminth parasites from northern bobwhites in South Texas. MS thesis, Texas A&M University, Kingsville, TX.
- Smeins FE, Diamond DD and Hanselka CW (1992) Coastal prairie. pp. 269– 290 in Copeland RT (Ed) Natural grassland: introduction and westernhemisphere. Amsterdam, Netherlands, Elsevier Science Publishers.
- Texas Comptroller (2020) The South Texas region 2018 regional report. Available at https://comptroller.texas.gov/economy/economic-data/regions/ south.php (accessed 30 January 2020).
- Texas Parks and Wildlife Department (2020) Maps. Available at http://www.texasthestateofwater.org/screening/html/maps.htm/ (accessed 28 January 2020).
- Tri AN, Sands JP, Buelow MC, et al. (2012) Impacts of weather on northern bobwhite sex ratios, body mass, and annual production in South Texas. *Journal of Wildlife Management* 77, 579–586.
- Villarreal SM, Fedynich AM, Brennan LA and Rollins D (2012) Parasitic eyeworm (Oxyspirura petrowi) in northern bobwhites from the Rolling Plains of Texas, 2007–2011. Proceedings of the National Quail Symposium 7, 241–243.
- Villarreal SM, Bruno A, Fedynich AM, Brennan LA and Rollins D (2016) Helminth infections across a northern bobwhite (*Colinus virginianus*) annual cycle in Fisher County, Texas. Western North American Naturalist 76, 275–280.