*British Journal of Nutrition* (2014), **111**, 506–515 © The Authors 2013 doi:10.1017/S0007114513002766

# Quality assurance of the international computerised 24 h dietary recall method (EPIC-Soft)

## Sandra P. Crispim\*, Genevieve Nicolas, Corinne Casagrande, Viktoria Knaze, Anne-Kathrin Illner, Inge Huybrechts and Nadia Slimani

Dietary Exposure Assessment Group, Section of Nutrition and Metabolism, International Agency for Research on Cancer (IARC), 150, Cours Albert Thomas, 69372 Lyon Cedex 08, France

(Submitted 8 April 2013 – Final revision received 11 July 2013 – Accepted 18 July 2013 – First published online 4 September 2013)

#### Abstract

The interview-administered 24 h dietary recall (24-HDR) EPIC-Soft<sup>®</sup> has a series of controls to guarantee the quality of dietary data across countries. These comprise all steps that are part of fieldwork preparation, data collection and data management; however, a complete characterisation of these quality controls is still lacking. The present paper describes in detail the quality controls applied in EPIC-Soft, which are, to a large extent, built on the basis of the EPIC-Soft error model and are present in three phases: (1) before, (2) during and (3) after the 24-HDR interviews. Quality controls for consistency and harmonisation are implemented before the interviews while pre-paring the seventy databases constituting an EPIC-Soft version (e.g. pre-defined and coded foods and recipes). During the interviews, EPIC-Soft uses a cognitive approach by helping the respondent to recall the dietary intake information in a stepwise manner and includes controls for consistency (e.g. probing questions) as well as for completeness of the collected data (e.g. system calculation for some unknown amounts). After the interviews, a series of controls can be applied by dietitians and data managers to further guarantee data quality. For example, the interview-specific 'note files' that were created to track any problems or missing information during the interviews can be checked to clarify the information initially provided. Overall, the quality controls employed in the EPIC-Soft methodology are not always perceivable, but prove to be of assistance for its overall standardisation and possibly for the accuracy of the collected data.

Key words: Diets: 24 h Dietary recall: Quality controls: Methods

EPIC-Soft is a computerised 24 h dietary recall (24-HDR) that has been successfully employed and shown to increase the accuracy of dietary data measurements in international settings<sup>(1,2)</sup>. EPIC-Soft has been developed and is maintained by the International Agency for Research on Cancer (IARC), currently under use in different international and national studies in Europe<sup>(3)</sup> and foreseen to be implemented elsewhere. To date, this is the only available software that has been designed to provide standardised individual food consumption data of adults in different European countries<sup>(4)</sup>.

In EPIC-Soft, common rules are pre-entered into the system to describe, quantify and check automatically about 1500–3000 country-specific foods and 150–450 recipes depending on the EPIC-Soft versions<sup>(2)</sup>, resulting in a great level of detail of items reported by subjects in a given study. In particular, the suitability of the EPIC-Soft methodology for applications in epidemiological studies and pan-European food consumption monitoring surveys, where detailed food consumption data are required, has been considered and tested in a number of

projects, such as the European Prospective Investigation into Cancer and Nutrition (EPIC) study<sup>(5)</sup>, the European Food Consumption Survey Method (EFCOSUM) project<sup>(6,7)</sup> and the European Food Consumption Validation (EFCOVAL) project<sup>(4,8-11)</sup>. Furthermore, a data entry version of EPIC-Soft to be used with food records in children has been developed and positively evaluated within the PANCAKE (Pilot study for Assessment of Nutrient Intake and Food Consumption Among Kids in Europe) project. Currently, EPIC-Soft is also being tested in the preparatory and piloting phases of the European food consumption survey (i.e. PANEU; Pilot study in the view of a pan-European dietary survey-Adolescents, adults and elderly) supported by the European Food Safety Authority and European member states. In addition to these, multidisciplinary expert advice has always been considered during the further development and optimisation of EPIC-Soft, including advice from study coordinators, dietitians and data managers.

The use of new technologies, such as those applied in the computerised versions of 24-HDR, has allowed the

\* Corresponding author: Dr S. P. Crispim, fax +33 47273 8361, email sandracrispim@gmail.com

Abbreviations: 24-HDR, 24 h dietary recall; EPIC, European Prospective Investigation into Cancer and Nutrition; QL, Quick-List.

https://doi.org/10.1017/S0007114513002766 Published online by Cambridge University Press

development of more cost-effective and less-laborious instruments in the last few decades<sup>(12)</sup>, prompting the enhancement of dietary assessment and consequently improving the overall quality of data. This has been specifically done by identifying all the potential sources of errors involved in the collection of data and then attempting to minimise them in computerised methodologies. Based on this view, a series of rules have been implemented in EPIC-Soft to maximise the quality of dietary data within and between countries, which are based on a comprehensive concept of standardisation and identification of possible sources of errors<sup>(1,2)</sup>.

Yet, all the quality control elements employed by EPIC-Soft are not always obvious to their end-users, and a complete characterisation and an evaluation of the quality controls implemented in the method are still lacking. As awareness of the quality controls implemented in this international reference tool is important in understanding how the accuracy and between-country comparability of the related dietary measurements have been optimised, the present paper aims to report in detail and exemplify these quality controls as an integrated part of the whole concept of standardisation of the EPIC-Soft methodology.

#### Overview of quality controls

#### The EPIC-Soft program

The structure and standardisation of EPIC-Soft have been described in detail elsewhere<sup>(1,2)</sup>. It consists of an interviewbased 24-HDR that systematically follows standardised steps when describing, quantifying, probing and calculating dietary intake. Furthermore, EPIC-Soft was conceptually developed based on an error model, which assumed that the collection, management and analysis of data can introduce random and systematic errors (Fig. 1), due to factors such as memory, background of the interviewer, and motivation of the interviewer and participants, among others<sup>(1)</sup>. Consequently, potential sources of errors were identified in order to try to prevent or minimise them when developing and using the EPIC-Soft methodology.

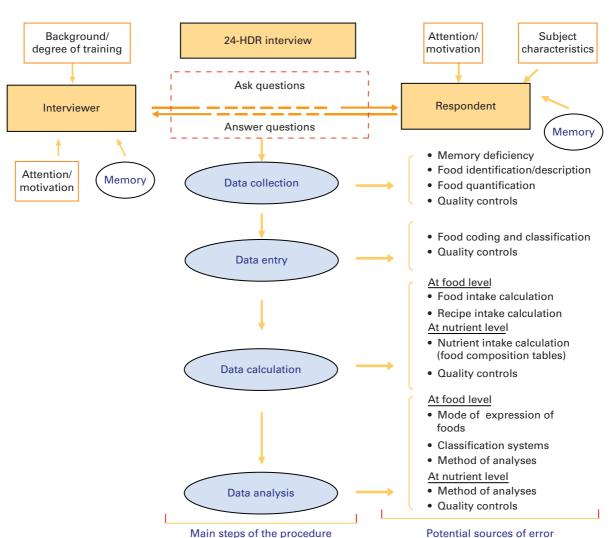


Fig. 1. Error model of the 24 h dietary recall (24-HDR) interview method (adapted from Slimani *et al.*<sup>(1)</sup>). (A colour version of this figure can be found online at http://www.journals.cambridge.org/bjn).

NS British Journal of Nutrition

508

### Applied quality controls

Quality controls implemented in EPIC-Soft include all the steps of fieldwork preparation, data collection, data entry, data calculation and data analysis and are, to a large extent, built on the basis of the EPIC-Soft error model described previously. An exhaustive list was generated to describe each quality control aspect in three distinct phases: (1) before, (2) during and (3) after the dietary interviews. Each aspect identified in these three phases is described in detail in what follows and summarised in Table 1.

*Phase 1 – before data collection: preparation of an EPIC-Soft version*. Quality controls are implemented before the 24-HDR interviews to ensure the consistency and harmonisation of the data to be collected, namely during the preparation of about seventy interrelated files (i.e. databases such as the food and recipe lists) constituting an EPIC-Soft version. Some of these databases are common across countries and others are country specific. In addition, controls employed in EPIC-Soft at this phase manage the level of detail to be collected during the dietary interviews. Aiming at fully operational and standardised EPIC-Soft versions, these controls include the following:

Pre-defined and coded lists of foods, recipes and dietary supplements. Each country-specific version of EPIC-Soft contains pre-defined lists of foods, recipes and dietary supplements. This approach favours the standardisation of the collected data because it requires the interviewers to use the pre-entered list as an entry point in the system, enhancing food coding. New items can be temporarily entered into the system if not found in the list. These items are then automatically flagged to be subsequently checked and possibly added to the fixed lists of foods, recipes or dietary supplements.

Pre-defined and coded lists of facets and descriptors. Facets and descriptors are used to describe dietary items (i.e. foods, recipes and dietary supplements) in more detail in EPIC-Soft. Facets characterise different aspects of the dietary item such as the cooking method used, brand name and preservation method. Descriptors are pre-defined answers for the facets, e.g. grilled, fried or boiled for the facet 'cooking method'. The available lists of facets and descriptors within each food group are the same across countries in a given project and only applicable facets and descriptors are asked for a given food or recipe (e.g. facet 'skin consumed' will be asked for some fruits such as apple, while it will not be asked for other fruits such as pineapple). Furthermore, the same rules regarding food names and facet descriptors are normally used for different countries in a given project. In other words, if it is decided in a project that a certain description of the food should be given in the name (e.g. fortified foods: milk, Ca enriched) rather than asked via facets and descriptors (facet enriched/fortified), it will be done for all the countries in the same manner. The goal is that all interviewees provide the same detail of food information across the different countries in a given project, either implicitly through the name or explicitly by the use of facets and descriptors.

Pre-defined quantification methods. To quantify food portion sizes within EPIC-Soft, several methods can be used.

Table 1. Overview of quality controls used in EPIC-Soft	Table 1.	Overview of quality controls used	in EPIC-Soft
---	----------	-----------------------------------	--------------

Quality control aspects in EPIC-Soft	Aiming at			
Before the interviews: preparation of an EPIC-Soft version				
Pre-defined list of foods, recipes and dietary supplements	Consistency/harmonisation of rules within a project and precision of data			
Pre-defined list of facets and descriptors	Consistency/harmonisation of description within a project and precision of data			
Pre-defined quantification methods	Consistency/harmonisation of quantification within a project and precision of data			
Lists of special diets and special days	Consistency within a project			
Use of algorithms and coefficients to convert raw foods to cooked, considering edible parts and density (from volume to weight)	Consistency of calculated quantities and precision of data			
Inclusion of non-specified foods and descriptors	Completeness and precision of data			
During the interviews: using the 24-HDR EPIC-Soft				
Cognitive method	Consistency and completeness of data and cognitive enhancement*			
Starting with a Quick-List with description and quantification afterwards				
Structure and chronological order				
Probing questions for often forgotten foods/items				
Controls for missing and possible implausible values	Completeness of data			
System calculation for unknown amounts (e.g. using standard percentages	Improved completeness of quantities			
for fats, sauces and sweeteners)				
Comparison of energy and macronutrient requirements with reported	Completeness of data			
energy intakes				
Use of note files	Consistency and completeness of data			
After the interviews: data cleaning and analysis				
Dealing with note files including interview update and also pre-defined data update (e.g. addition of missing foods in the proposed food list)	Consistency and completeness of data			
Control variables (e.g. for missing values)	Completeness of data			
Descriptive analysis (e.g. duration of the interviews and lowest and highest quantities)	Precision of data			

24-HDR, 24 h dietary recall.

\* Of the interviewee and interviewer.

Foods may be estimated with the help of household measures (e.g. a cup of tea). Foods that are consumed as more or less standard units can be counted as such (e.g. one apple or one can of beans). Other foods that are difficult to quantify by these two methods can be quantified by more visual methods, such as food shapes or photos. If the exact volume or weight of the consumed food is known, it can also be entered directly into the system. All databases containing these pre-defined quantification data are prepared following standardised reference guidelines, aiming to ensure that these data are comparable across countries and warranting the best possible collection of food consumption data.

*Lists of special diets and special days.* At the beginning of the 24-HDR interviews, interviewees are asked whether the diet that they will report refers to a special day (e.g. religious holiday, trip or celebration of a birthday) or to a special diet (e.g. for hypertension or for obesity). The actual information contained in these databases is agreed upon beforehand among the countries participating in a given project and is particularly important for an appropriate evaluation of the data, e.g. to explain unusual food intake on the recalled day, assisting the interviewers during the 24-HDR interviews, and/or to justify potential outlier values during the data analysis.

Use of common algorithms and related coefficients. Common algorithms with conversion factors are implemented in EPIC-Soft to systematically convert the amounts of reported foods or recipes to their net quantity consumed, e.g. cooked without edible part. Accordingly, country- and food-specific coefficients were used to change from volume to weight, from raw to cooked, and from foods with to foods without inedible parts, considering fat absorption during cooking and leftovers in the plate (for sauces and oils), are automatically used by the software whenever needed. Algorithms for estimating unknown amounts of consumed fats, sauces and sweeteners are also implemented (see the section 'Controls for missing and implausible values' for details).

*Non-specified generic dietary items and descriptors.* Some dietary items and descriptors are named and pre-coded as 'non-specified' (n.s.) so that they could be used during the interviews to avoid arbitrary decisions made by the interviewees or interviewers, e.g. meat n.s when the respondent does not know the type of meat consumed. Moreover, these generic items ('non-specified') may be displayed at the bottom of the lists to avoid overuse by interviewers who are unable to immediately find the exact match; this is a project/ country-specific choice.

Although not mandatory, it is also possible to upload preentered lists of subjects in EPIC-Soft in order to avoid typing errors and misidentification of subjects in a given study (also see the section 'Structure and chronological order of food consumption occasions' for the pre-definition of meal occasions applied during the interviews, but actually prepared before the start of the fieldwork).

*Phase 2 – during the interviews: when using the 24 h dietary recall EPIC-Soft.* Quality controls are implemented during the 24-HDR interviews to ensure the consistency and

completeness of the collected data. There are a number of controls used during the interviews, which are built into the system and are described below. One of the key quality controls used in EPIC-Soft is the cognitive approach applied during the interviews.

Use of a cognitive approach. EPIC-Soft makes use of a stepwise approach to recall the food consumption information. It starts by first defining the recall period by asking for the wake-up time of the previous day and the day of the recall administration, as the recall will then ask for all foods and drinks consumed between these two time points. Although it is generalised that the name '24-HDR' suggests a recall period of 24h, the recall period of each subject in EPIC-Soft might be more or less than 24h depending on the subject's times of waking up on the previous day and the day of the recall administration. This procedure was chosen instead of the time period from midnight to midnight to facilitate memory retrieval during the interviews. The 24-HDR basically aims to capture the diet of a full day and night, while the start and the end time of the recall period is subject specific. In the EPIC study, a posteriori verification indicated that the mean time interval is always about 24 h whatever be the centre or country under  $study^{(13)}$ .

Subsequently, EPIC-Soft uses a Quick-List (QL) - an open field - in which the interviewees are asked to remember all the foods and recipes eaten at each meal during the previous day in lay language and in chronological order organised by food consumption occasions, as described previously by Slimani et al.<sup>(2)</sup>. The main characteristic of the QL is the use of a non-directive interview. Only after this QL is established, the interviewees are asked to systematically describe and quantify in more detail each of the consumed foods/recipes. This cognitive approach is derived from previous studies<sup>(14,15)</sup>, which have shown that interviewees have less difficulty in recalling all of what they had eaten if they are not asked to describe and quantify the foods at the same time. The rationale behind using this approach is to avoid interruptions in the memory retrieval mechanism and loss of concentration due to the details required for the subsequent questions on the description/quantification of the foods consumed. For instance, if a subject reports to have consumed pizza for dinner, the interviewer should allow the interviewee to recall all the other foods consumed during that occasion, rather than start asking all sorts of questions about the type of pizza (e.g. homemade or commercial, cooking method, ingredients on it, and how many slices have been consumed), which is handled in the second step of EPIC-Soft recall. Furthermore, the US tool developed by Feskanich et al.<sup>(15)</sup> in the late 1980s was used to derive the concept of the QL in EPIC-Soft between 1992 and 1994. This concept resembles the one used with the 'Automated Multiple Pass Method', but it differs from it in its overall structure, which aims to facilitate the standardisation and level of detail captured within and between countries.

*Structure and chronological order of food consumption occasions.* To standardise cognitive memory aids across countries, the QL used in EPIC-Soft is divided into common food consumption occasions during the day (i.e. meals or

between meals food consumption occasions). Food consumption occasions are project specific, e.g. 'before breakfast', 'breakfast', 'during the morning', 'lunch', 'during the afternoon', 'evening meal' and 'during the evening/at night'. By standardising this part of the interview procedure, consumption during the entire day is covered. In addition, a check is performed at the end of the QL, where a summary of the individual's meal pattern is displayed for the interviewer only, to verify whether a food consumption occasion has not been omitted mistakenly. This is done by confirming with the interviewee what the reported meal occasions that occurred during the recall period were rather than the ones that he/she may have skipped, so that this does not lead to over-reporting. Moreover, the correct use of this check is emphasised to the interviewers during EPIC-Soft training.

Fig. 2 shows an illustration of the QL and the food consumption occasions.

*Probes for often forgotten foods.* To assist the interviewers in performing the 24-HDR as well as to help the interviewees in remembering and reporting what has been consumed the previous day, country-specific probes are displayed before and after each food consumption occasion prompt on the QL screen. For example, drinks, biscuits, cakes, chocolate/ sweets and fruits can be used as probes for the occasion 'during the morning'. Another type of probing implemented in EPIC-Soft is done during the description and quantification of certain foods and recipes. For instance, when a subject reports to have drank coffee during breakfast, a probing question for missing items such as milk, sugar and sweeteners pops up on the screen (see Fig. 3).

Handling of recipes during the interviews. It is worth noting that recipes in EPIC-Soft are always broken down into ingredients (pre-coded as foods in the country food list). These ingredients are displayed as a proportion (%) of the total recipe together with its corresponding quantity in grams as consumed. The quantity as consumed can be either 'cooked' or 'raw', depending on the food ingredient. When subjects are not able to describe the recipe in detail, a 'standard recipe' can be selected from the pre-entered country-specific list, which should be as close as possible to what the subjects had consumed. For that purpose, some ingredients in these standard recipes can be substituted if subjects can provide more specific qualitative information on the real ingredient consumed (new ingredient or re-described actual ingredient, e.g. type of fat, liquid and meat/fish used). For some recipes, ingredients may be deleted or added to the subject portion; subjects can report added ingredient quantities either as 'raw' or as 'cooked'. If the recipe is known, subjects may enter the ingredient quantities as they wish (raw or cooked). Raw-to-cooked coefficients will be applied when available and appropriate for the food ingredient.

*Controls for missing and implausible values.* At different steps of the EPIC-Soft interview, the system will automatically check for empty fields or out-of-range values, resulting in a warning message on the screen. Nevertheless, these warning messages are item specific and are not necessarily wrong, but have to be confirmed to double-check the correctness of the reported data. A few examples of these are as follows: (1) missing indication of having or not a 'special day' or 'special diet'; (2) height or weight of the subject (used for estimating energy requirements), which are out of the pre-defined expected country-specific ranges; (3) any quantity estimates exceeding the maximum value defined for a certain food/ recipe, such as 'Milk in powder', which can be easily misquantified when estimating its quantity in the reconstituted liquid form instead of in the powder form.

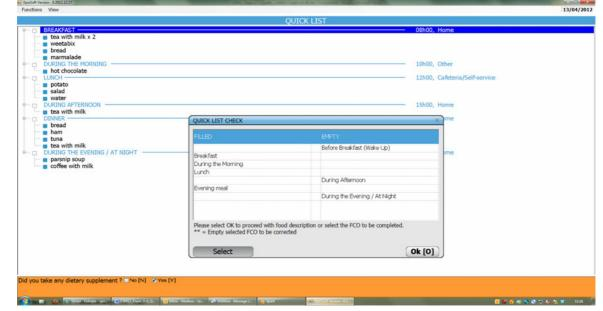


Fig. 2. Illustration of Quick-List and food consumption occasions with check in EPIC-Soft. (A colour version of this figure can be found online at http://www.journals.cambridge.org/bjn).



Fig. 3. Example of a probing question for missing items such as milk, sugar and sweeteners when coffee consumption is reported. (A colour version of this figure can be found online at http://www.journals.cambridge.org/bjn).

System calculation for unknown amounts. When an individual is unable to report the portion size of a consumed dietary item, the unknown portion option, identified with ??, can be selected during the interview; this will be automatically tracked by the system, thus warning that the quantity is considered missing. For some foods that are added in small quantities (e.g. grated cheese on pasta or nuts on ice cream), pre-defined standard amounts may be applied to prevent missing quantities. For fats used during cooking, the system automatically calculates the amounts of fats using standard percentages. In addition, for fats, sauces and sweeteners added to foods/dishes, their missing quantities are automatically replaced by amounts that are calculated using standard percentages. These percentages are based on the weight of the individual consumed food/recipe portions. Furthermore, all these 'estimated quantities' are tracked by the system and can be replaced later on by more recent and accurate values, if needed, e.g., by changing standard percentages.

*Comparison of energy and macronutrient requirements with reported energy intakes.* The energy and macronutrient intakes calculated by EPIC-Soft are compared with standard requirements. For energy, this is based on the subject's age, sex, weight and height<sup>(16)</sup>. For macronutrients, the comparison is made on their contribution as percentages of total energy in contrast to pre-defined cut-off points, which can be modified at any time according to the countries' requirements (e.g. 65% as an upper limit to indicate excessive carbohydrate intake).

Interview Food/ingree	a da compositiva de la compositiva	/ interview					
Subject : Male 22.6 years	Dictary			nd final che	rcks		
Subject : Male 22 6 years			r Summary ar	ta finar cric	.CR3		
Subject : Male, 33.6 years old, 70 kg, 169 cm				ENERGY Requirement (Long term)			
Special Day None					2 596 kcal - 10 868 kJ		
Special Diet Vegetarian					2.000 Real 10.00		
Overall Nutrients	Energy	Proteins	Carbohydrates	Lipids	Alcohol	Water	
	1 343 kcal	31 g	204 g	55 g	0 g	0 g	
	5 623 kJ	9 %	57 %	35 %	0 %		
Comment	Too Low	Too Low					
	Breakfast	Lunch	Evening	OTHER	Total		
Energy kcal Intake	71	358	914	0	1 343		
k)	298	1 500	3 825	0	5 623		
Food/ingredient g Intake	259	565	546	0	1 370		

Fig. 4. Dietary interview summary with final suggested checks on energy and macronutrient intakes in EPIC-Soft. (A colour version of this figure can be found online at http://www.journals.cambridge.org/bjn).

Even though a single 24-HDR is not enough to accurately estimate the usual intake of an individual and the food composition data used in EPIC-Soft are considered preliminary, this check allows the interviewer to identify possible errors entered during the interview (e.g. if fat intake during a certain meal seems to be extremely high, it could be due to a typing error, for instance, if 100 g instead of 10 g butter is entered). When the interviewer has any doubt about the correctness of a particular part of the 24-HDR, he/she can always return to that part of the interview and double-check the entries while the interviewee is still present (see Fig. 4).

*Use of 'note files'*. Note files are a special feature of EPIC-Soft. These are notes that can be generated either automatically by the system or added manually as free text by the interviewer at any time during the interview and stored in a specific table for later use (see Fig. 5). For example, notes are generated

- if a dietary item is reported with unknown quantity (automatic note);
- (2) if a new dietary item is created (automatic note);
- (3) if a subject gives more information about a special eating day; for example, a subject reported to visit relatives who are vegetarians thus exceptionally did not eat meat that day (manual note);
- (4) if a subject reports that a dietary item was bought in store 'X' (manual note); this information may be helpful to retrieve certain specifications (e.g. nutrient values of the product);

(5) if the interviewer is doubtful about any of the recalled information (manual note), e.g. the recalled weight of the subject.

Furthermore, the sequence of steps for the interview procedure (identification, description, quantification and checks using probing questions) remains the same whatever be the pathway (food, recipe or dietary supplement) used during the interview. Additionally, it is imperative that during the recall the interviewee does not see the EPIC-Soft screen in order to not suggest answers or influence his/her memory recall in any way. Moreover, leading questions should always be avoided during the interviews, a topic extensively covered during EPIC-Soft training.

*Phase 3 – after the interviews: data cleaning and analysis.* After the interviews, a series of controls can be applied by dietitians and/or data managers to further guarantee data quality, which is usually done at the coordinating centre. These controls can be subdivided into two steps, within and after the use of the Interview Manager application (Interview Manager is an upcoming application, outside EPIC-Soft, that allows dietitians and data managers to manage the interviews/records collected by EPIC-Soft, including load, backup, notes management, export and others; before the development of the Interview Manager application, the management of notes was done with electronic tables (such as in Microsoft Excel)).

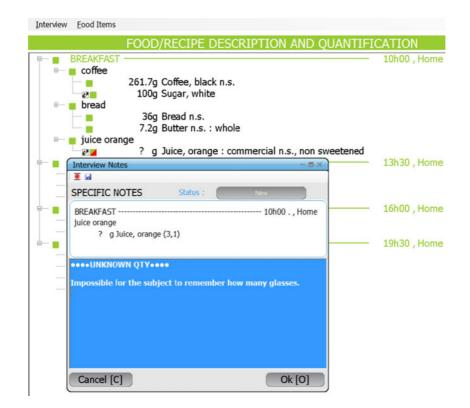


Fig. 5. Example of a note file generated during the EPIC-Soft interview. (A colour version of this figure can be found online at http://www.journals.cambridge. org/bjn).

Step 1: Controls within the use of the Interview Manager application include the quality control of note files generated during the interviews as well as a check with the so-called Recompute programme (see the section 'Recompute programme'):

Dealing with the 'note files'. Once interview data are collected, a dietitian needs to go through all the notes generated during an interview and correct/amend them if necessary. This might involve updating the EPIC-Soft databases. For instance, if a new food was created, the dietitian will have to verify whether there is a need to update the food list with the new food and, in that case, would have to assign a new status to the note, such as 'Action Done'. Other action examples are as follows: 'Ongoing'; 'No action needed'; 'Action approved by coordinator'.

*Recompute programme.* This is an additional EPIC-Soft tool that was developed to automatically recalculate the individual food intakes collected with the 24-HDR according to the latest modifications made to the EPIC-Soft databases (e.g. food standard unit and raw-to-cooked coefficient files).

Step 2: After the use of Interview Manager, once the interview data are 'cleaned' (without attached blocking notes), they can be exported for data analyses, which may include extra controls to reaffirm data quality. This is normally carried out at the project level. To help such extra controls of data quality, EPIC-Soft generates a number of variables:

*Control variables item 'Status' and 'Max'*. Control variables item 'Status' and 'Max' in the main interview file that is exported from EPIC-Soft: every dietary item reported during the 24-HDR interview receives a status regarding its description and quantification; the variable 'Status' should be equal to '1' in the dataset. If empty, this means that the dietary item was not described and quantified; and if its value is equal to '2', then the item was described but not quantified. Normally, there should not be dietary items without description and/or quantification after all notes have been dealt with in Interview Manager. Nevertheless, this is a means of checking that the interview data and notes have been properly dealt with and exported correctly.

Moreover, the variable 'Max' indicates whether the maximum value set for the food or recipe was exceeded (0 = Noand 1 = Yes). These values reflect the same warning messages shown during the interviews, when the interviewers were asked to confirm whether a value was possibly implausible (as described in the section 'Handling of recipes during the interviews').

Descriptive analyses. A number of variables can be easily analysed and are readily available after export from Interview Manager to evaluate the quality of 24-HDR data applications. The following variables are often used as quality control indicators: duration of the interviews (total and by interviewers); number of recalls by day of the week; number of reported foods and recipes per subject; number of generic items used; use of facets/descriptors (unknown *v*. specific description); quantification methods used; number of weeks between 24-HDR; 24 h recall duration (number of hours of the reported days); highest and lowest energy intakes and amounts in grams of foods and recipes in each food group. Furthermore, the estimated energy intakes and energy requirements can be further compared using an empirical physiological assumption, such as the Goldberg cut-off points<sup>(17,18)</sup>. When this is done during a feasibility study, all these descriptions enable to check whether the interviewers behave in similar ways, i.e. whether the training has been efficient.

#### Discussion

In the present paper, we have given a detailed overview of quality controls implemented in EPIC-Soft. As has been described, these include a series of quality controls incorporated before, during and after data collection, i.e. at different steps of data collection/processing, including the preparation and maintenance of the common and country-specific databases constituting a country version of the software. These comprehensive quality controls, not always visible to the users, are an integrated part of the standardisation concept and contribute to the improvement of the accuracy, completeness and comparability of the collected data, as demonstrated in a series of validation studies conducted particularly in international study settings $^{(5,9-11)}$ . For example, the most recent validation study using recent EPIC-Soft versions in five European centres has shown that the underestimation of protein and K intakes and the variability of biases across centres are relatively low. For protein intake, the underestimation has been reported to be, on average, 8% in both the sexes, and for K intake, 7% for men and 4% for women have been reported<sup>(9,10)</sup>. Although differences in the methodology described in the present paper and previously published ones prevent us from making straightforward comparisons, the biases in protein and K intakes observed in the validation of EPIC-Soft are alike or smaller than those presented in the literature so far<sup>(5,19-23)</sup>.

Even though it is intrinsically difficult to disentangle the actual contribution to the accuracy of each individual quality control implemented in EPIC-Soft, the particular attention given to identify and prevent the different sources of measurement errors depicted in our error model seems to have contributed to the minimisation of their impact on the total net error, with consistent results across different validation studies conducted, making the results quite independent from study populations and other logistics.

While for some of the quality controls (e.g. controlling for out-of-range values), the expected improvement of data accuracy is more forthright, for others, such as the automatic calculations and the use of note files, the contribution of the quality controls is less evident but still very important (e.g. to improve the quality of data cleaning). It is also necessary to mention that although the consistent calculation of food quantities using common algorithms contributes to the standardisation of EPIC-Soft results within and between countries, the precision of coefficients (raw-to-cooked, edible part and density) used for such automatic 'corrections' remains unclear. From our experience in compiling these coefficients, it seems that there is a critical lack of standard, reliable and food-specific coefficients available in Europe. Ocke *et al.*<sup>(8)</sup> suggested that the quality and transparency of databases containing these https://doi.org/10.1017/S0007114513002766 Published online by Cambridge University Press

coefficients could be improved by systematic documentation of the sources and the information regarding the quality of the values. Although these imprecise measurements might be seen as sources of random or systematic errors, these constant variables can at any moment be replaced by more reliable values and the individual consumption data be recalculated, using the Recompute programme.

It could be questioned whether standardisation indeed minimises or prevents measurement errors, as it has been assumed in many areas of research. In the field of social sciences, standardisation of interviews has been criticised with the idea that it may prevent the interviewers from resolving certain respondent misunderstandings and, as a result, actually increase measurement errors<sup>(24-26)</sup>. A possible reason for this increase in measurement errors is presumed to be that the same question could be interpreted differently by different interviewees, suggesting that a flexible interview by means of conversation could reveal more accurate information than strictly standardised questioning. Since the application of EPIC-Soft allows the use of 'conversational interviewing' (including the use of the free text 'notes') and the overall observed biases in intake are not large<sup>(9,10)</sup>, we suggest that this is not the case for this computerised 24-HDR. Moreover, because participants are instructed and guided to remain focused on the interview, errors associated with leading the participants to answers in 'conversational interviewing' are expected to be prevented. Nevertheless, future studies in this area are warranted.

Other commonly known 24-HDR, which to some extent are similar to the automatisation of dietary intake collection in EPIC-Soft, include the Automated Multiple Pass Method used in nutritional monitoring surveys in the USA and Canada<sup>(27,28)</sup>. Similarly, 'YANA-C' (Young adolescents' nutrition assessment on computer)<sup>(29)</sup> and 'SACINA' (Self-administered Children and Infants Nutritional Assessment)<sup>(30)</sup> are methods used, respectively, for adolescents and children in Europe. No formal comparisons between EPIC-Soft and these other systems have been made thus far, although work is under development via European projects supported by the European Food Safety Authority. Nevertheless, EPIC-Soft has been developed with a different purpose compared with the other 24-HDR, i.e. to be used at the international level and taking into account different constraints that have originated from comparisons between countries (e.g. comparability of values). To our knowledge, EPIC-Soft is the only method designed for collecting and supporting the standardisation of individual food consumption data of adults across different countries. To date, the method has been adapted in eighteen European versions for use in both monitoring (e.g. national/regional monitoring surveys) and epidemiological studies (e.g. EPIC).

Additional developments for improving the quality assurance of the 24-HDR EPIC-Soft could include regular quality checks of data during their collection (i.e. descriptive analysis of the collected data at different moments of the fieldwork) and audio-recording of interviews to randomly choose some interview data. Once a new EPIC-Soft version is available, it is advised that a feasibility/pilot study or a short trial be carried out to field-test the EPIC-Soft version and to check the sufficiency of the interviewers' training. Similarly, additional training during the fieldwork may be required, depending on the quality check of descriptive indicators during the study. Future studies to evaluate the applicability of all the quality control aspects of the EPIC-Soft methodology, especially the note files and the use of non-specified dietary items and descriptors, are also encouraged.

In conclusion, quality controls applied in EPIC-Soft are not always apparent, but well implemented with the purpose of preventing or minimising errors in the collected dietary data. The EPIC-Soft system also enables more efficient post-quality controls, as datasets are structured and contain key variables to support these quality controls. Above all, once all the quality controls have been performed, the very detailed dietary data that have been collected through EPIC-Soft are standardised and cleaned in a way that they can be easily analysed and especially easily combined between studies at different levels (i.e. regional, national and international). Furthermore, the international web-research infrastructure currently under development at the IARC, the so-called e-standardised methodological platform (e-SMP), which aims to support the dissemination, use and maintenance of these international dietary tools, should provide additional opportunities to improve the overall data harmonisation and quality controls, with the use of new technologies, e-trainings and more cost-effective procedures as well as applications relevant for international study settings.

#### Acknowledgements

No financial support was provided for this work.

S. P. C. wrote the paper, in close supervision by N. S. and taking into account comments from all co-authors (G. N., C. C., V. K., A.-K. I., I. H. and N. S.)

None of the other authors had a conflict of interest.

#### References

- Slimani N, Ferrari P, Ocke M, *et al.* (2000) Standardization of the 24-hour diet recall calibration method used in the European prospective investigation into cancer and nutrition (EPIC): general concepts and preliminary results. *Eur J Clin Nutr* 54, 900–917.
- Slimani N, Deharveng G, Charrondiere RU, et al. (1999) Structure of the standardized computerized 24-h diet recall interview used as reference method in the 22 centers participating in the EPIC project. European Prospective Investigation into Cancer and Nutrition. Comput Methods Programs Biomed 58, 251–266.
- Huybrechts I, Casagrande C, Nicolas G, et al. (2011) Inventory of experiences from national/regional dietary monitoring surveys using EPIC-Soft. Eur J Clin Nutr 65, Suppl. 1, S16–S28.
- Slimani N, Casagrande C, Nicolas G, et al. (2011) The standardized computerized 24-h dietary recall method EPIC-Soft adapted for pan-European dietary monitoring. Eur J Clin Nutr 65, Suppl. 1, S5–S15.
- 5. Slimani N, Bingham S, Runswick S, *et al.* (2003) Group level validation of protein intakes estimated by 24-hour diet recall and dietary questionnaires against 24-hour urinary nitrogen in the European Prospective Investigation into Cancer and

Nutrition (EPIC) calibration study. *Cancer Epidemiol Biomarkers Prev* **12**, 784–795.

- Slimani N & Valsta L (2002) Perspectives of using the EPIC-SOFT programme in the context of pan-European nutritional monitoring surveys: methodological and practical implications. *Eur J Clin Nutr* 56, Suppl. 2, S63–S74.
- Brussaard JH, Lowik MR, Steingrimsdottir L, *et al.* (2002) A European food consumption survey method – conclusions and recommendations. *Eur J Clin Nutr* 56, Suppl. 2, S89–S94.
- Ocke MC, Slimani N, Brants H, *et al.* (2011) Potential and requirements for a standardized pan-European food consumption survey using the EPIC-Soft software. *Eur J Clin Nutr* 65, Suppl. 1, S48–S57.
- Crispim SP, de Vries JH, Geelen A, *et al.* (2011) Two nonconsecutive 24h recalls using EPIC-Soft software are sufficiently valid for comparing protein and potassium intake between five European centres – results from the European Food Consumption Validation (EFCOVAL) study. *Br J Nutr* **105**, 447–458.
- Crispim SP, Geelen A, de Vries J, *et al.* (2012) Bias in protein and potassium intake collected with 24-h recalls (EPIC-Soft) is rather comparable across European populations. *Eur J Nutr* **51**, 997–1010.
- 11. de Boer EJ, Slimani N, van't Veer P, *et al.* (2011) The European Food Consumption Validation Project: conclusions and recommendations. *Eur J Clin Nutr* **65**, Suppl. 1, S102–S107.
- Illner AK, Freisling H, Boeing H, et al. (2012) Review and evaluation of innovative technologies for measuring diet in nutritional epidemiology. Int J Epidemiol 41, 1187–1203.
- Slimani N, Kaaks R, Ferrari P, *et al.* (2002) European Prospective Investigation into Cancer and Nutrition (EPIC) calibration study: rationale, design and population characteristics. *Public Health Nutr* 5, 1125–1145.
- 14. Westat (1992) *NHANES-III Dietary Interviewer's Manual*. Rockville, MD: Westat, Inc.
- Feskanich D, Sielaff BH, Chong K, *et al.* (1989) Computerized collection and analysis of dietary intake information. *Comput Methods Programs Biomed* **30**, 47–57.
- Schofield WN (1985) Predicting basal metabolic rate, new standards and review of previous work. *Hum Nutr Clin Nutr* 39, Suppl. 1, 5–41.
- Black AE (2000) Critical evaluation of energy intake using the Goldberg cut-off for energy intake:basal metabolic rate. A practical guide to its calculation, use and limitations. *Int J Obes Relat Metab Disord* 24, 1119–1130.

- Goldberg GR, Black AE, Jebb SA, *et al.* (1991) Critical evaluation of energy intake data using fundamental principles of energy physiology: 1. Derivation of cut-off limits to identify under-recording. *Eur J Clin Nutr* 45, 569–581.
- Subar AF, Kipnis V, Troiano RP, *et al.* (2003) Using intake biomarkers to evaluate the extent of dietary misreporting in a large sample of adults: the OPEN study. *Am J Epidemiol* **158**, 1–13.
- Kahn HA, Whelton PK, Appel LJ, *et al.* (1995) Validity of 24-hour dietary recall interviews conducted among volunteers in an adult working community. *Ann Epidemiol* 5, 484–489.
- Freedman LS, Midthune D, Carroll RJ, et al. (2004) Adjustments to improve the estimation of usual dietary intake distributions in the population. J Nutr 134, 1836–1843.
- Heerstrass DW, Ocke MC, Bueno-de-Mesquita HB, et al. (1998) Underreporting of energy, protein and potassium intake in relation to body mass index. Int J Epidemiol 27, 186–193.
- Bingham SA & Day NE (1997) Using biochemical markers to assess the validity of prospective dietary assessment methods and the effect of energy adjustment. *Am J Clin Nutr* 65, Suppl. 4, 1130S–1137S.
- Suchman L & Jordan B (1990) Interactional troubles in face-to-face survey interviews. J Am Stat Assoc 85, 232–241.
- 25. Conrad FG & Schober MF (2000) Clarifying question meaning in a household telephone survey. *Public Opin Q* 64, 1–28.
- Schober MF & Conrad FG (1997) Does conversational interviewing reduce survey measurement error? *Public Opin Q* 61, 576–602.
- Moshfegh AJ, Rhodes DG, Baer DJ, *et al.* (2008) The US Department of Agriculture Automated Multiple-Pass Method reduces bias in the collection of energy intakes. *Am J Clin Nutr* 88, 324–332.
- Raper N, Perloff B, Ingwersen L, *et al.* (2004) An overview of USDA's dietary intake data system. *J Food Compos Anal* 17, 545–555.
- Vereecken CA, Covents M, Sichert-Hellert W, *et al.* (2008) Development and evaluation of a self-administered computerized 24-h dietary recall method for adolescents in Europe. *Int J Obes (Lond)* 32, Suppl. 5, S26–S34.
- Bornhorst C, Bel-Serrat S, Pigeot I, *et al.* (2013) Validity of 24-h recalls in (pre-)school aged children: comparison of proxy-reported energy intakes with measured energy expenditure. *Clin Nutr* (Epublication ahead of print version 6 April 2013).