

English Language and Linguistics, 27.1: 67–92. © The Authors, 2022. Published by Cambridge University Press. This is an Open Access article, distributed under the terms of the Creative Commons Attribution licence (http://creativecommons.org/licenses/by/4.0/), which permits unrestricted re-use, distribution and reproduction, provided the original article is properly cited. doi:10.1017/S1360674322000223

Is morphosyntactic agreement reflected in acoustic detail? The *s* duration of English regular plural nouns¹

MARCEL SCHLECHTWEG *Carl von Ossietzky University Oldenburg*

and

GREVILLE G. CORBETT University of Surrey (Received 11 June 2021; revised 20 May 2022)

Studies have challenged the assumption that different types of word-final *s* in English are homophonous. On the one hand, affixal (e.g. *laps*) and non-affixal *s* (e.g. *lapse*) differ in their duration; on the other hand, variation exists across several types of affixal *s* (e.g. between the plural (*cars*) and genitive plural (*cars'*)). This line of research was recently expanded in a study in which an interesting side effect appeared: the *s* was longer if followed by a past tense verb (e.g. *The pods/odds eventually dropped*), in comparison to a following present tense verb (e.g. *The old screens/jeans obviously need replacing.*). Put differently, the *s* became longer in the absence of overt morphosyntactic agreement, where it was mostly the sole plurality marker in the sentence. The objective of the present article is to examine whether this effect can be replicated in a more controlled setting. Having considered a large number of potential confounding variables in a reading experiment, we found an effect in the expected direction, one that is compatible with the literature on the impact that predictability has on duration. We interpret this finding against the background of the role of fine acoustic detail in language.

Keywords: English, plural, s, agreement, duration, acoustics

1 Introduction

The role of acoustic detail in phonologically identical forms is rather limited according to some well-established psycholinguistic and linguistic models, and semantic, syntactic, or morphological information is not expected to be reflected in the acoustics. For instance, the difference in morphological complexity between the English word *laps*, which is complex, and *lapse*, which is simplex, should not be expressed in the acoustic output, since the level between morphology and the acoustic output, namely phonology, produces the same form for both *laps* and *lapse*. As one case in point, psycholinguistic feed-forward models of speech production (see, e.g., Fromkin 1971/1973; Harley 1984; Levelt 1989, 1995; Roelofs 1997; Levelt, Roelofs & Meyer 1999) do not leave

¹ Schlechtweg is the principal author.

room for acoustic variation in the presence of phonological identity. Once the discrete symbolic representations are specified at the phonological level, and are alike for two words like *laps* and *lapse*, acoustic differences are excluded as long as everything else, such as the context, is held constant. We find a similar prediction in linguistic models describing the interaction of morphology and phonology (e.g. Chomsky & Halle 1968; Kiparsky 1982; Bermúdez-Otero 2018). Here again, if laps and lapse are not distinct on the abstract and underlying level of lexical phonology, post-lexical phonology and phonetics should not cause acoustic variation. Although these psycholinguistic and linguistic models represent (or represented) the standard view, they have been challenged by many empirical studies showing that the role of acoustic detail in the language system is greater than previously assumed. These findings are more compatible with exemplar-based accounts, which offer more flexibility in the speech production process and in which the acoustic realization of items can be directly affected by activated information in, say, the semantic, syntactic or morphological domain (see, e.g., Dell 1986; Pierrehumbert 2001, 2002).²

The present article connects to all the previous research which asks whether acoustic detail plays a more significant role in language than well-known psycholinguistic and linguistic models presume. Specifically, we investigate whether morphosyntactic agreement in English is reflected in the acoustics, namely in the duration of the word-final *s* of regular plural nouns. Both noun–determiner and noun–verb agreement are in focus: while the determiner *these* agrees overtly with the subsequent plural noun with respect to the number value (e.g. *these cabs*), *the* does not do so (e.g. *the cabs*); similarly, while a present tense verb agrees overtly with the noun (e.g. *cabs break down*), a past tense form does not (e.g. *cabs broke down*). Such an effect would be remarkable, and so we proceed cautiously. However, a previous experiment (Schlechtweg & Corbett 2021) gave a tantalizing hint that there might be such an effect, and we therefore decided to investigate further. For this purpose, we conducted a well-controlled reading experiment in which native speakers of English participated.

Before presenting the details of this study in section 3, we provide the theoretical foundation of our analysis in section 2. This includes, first of all, a general overview of variables that seem to affect the acoustic realization of items. In a second step, we concentrate on one particular case, namely the duration of the word-final s in English, which has been measured in several contributions already and which is also the response variable in our own study. In the third component of section 2, we reflect upon why morphosyntactic agreement might be potentially mirrored in acoustic detail by considering previous research on how the concepts of informativeness and, crucially, predictability can influence the duration of linguistic material. Having presented our study in section 3, we discuss our findings in connection to previous research in section 5.

² See also, for instance, Plag, Homann & Kunter (2017); Schlechtweg & Corbett (2021).

2 Theoretical background

2.1 Phonological identity but acoustic variation: overview

In the last decades, a great number of studies have revealed that phonologically identical forms can differ acoustically, in their duration for instance. The decisive question in this research area is which particular variables are the origin of the acoustic variation. Four examples of such variables are frequency, syntactic category, morphosyntactic number and morphological status. Forms of higher frequency, such as the English noun time, are typically produced with a shorter duration than forms of lower frequency, like the phonologically identical word *thyme* (see, e.g., Whalen 1991; Gahl 2008; Drager 2011; Conwell 2018; Lohmann 2018a, 2018b; but see also, for conflicting results, Jurafsky, Bell & Girand 2002; Cohn et al. 2005). Moreover, Sereno & Jongman's (1995) data suggest that the syntactic category of an item affects the acoustics of this item; they detected variation between words like answer (verb) and the respective nominal equivalent (answer). Crucially, however, Lohmann (2020) did not replicate the effect. A further variable that seems to be reflected in acoustic detail is morphosyntactic number, since Schlechtweg & Heinrichs (2022) and Schlechtweg, Heinrichs & Linnenkohl (2020) found that German plural nouns (e.g. Schatten 'shadows') are longer than the phonologically identical singular forms (e.g. Schatten 'shadow'). A fourth example of a variable is the morphological status. Elements of morphologically complex words, like the *dis* prefix of the English verb *discolor*, differ in their acoustic properties from structures that are phonologically alike but lack a morphological function, such as dis in discover (see, e.g., Kemps et al. 2005a; Kemps et al. 2005b; Sugahara & Turk 2009; Smith, Baker & Hawkins 2012). The variable morphological status connects to several studies examining the duration of the word-final s in English. Since we also measured the s duration in our own study, we consider this aspect in more detail in the next section.

2.2 Word-final s in English

After the general overview of variables potentially affecting the acoustics of phonologically identical forms, we focus on research on the duration of the English word-final *s* here. A central comparison in former investigations was the duration of affixal and non-affixal *s*. On the one hand, there is evidence that affixal *s*, as in *laps*, is longer than non-affixal *s*, as in *lapse* (Walsh & Parker 1983; Schwarzlose & Bradlow 2001; Song *et al.* 2013; Seyfarth *et al.* 2018). Interestingly, the opposite effect, longer non-affixal *s*, was found in quite a few other studies (Zimmermann 2016; Plag *et al.* 2017; Schmitz, Baer-Henney & Plag 2021; Tomaschek *et al.* 2021). These conflicting findings are surprising in the first instance, but there are several aspects that must be taken into account. First of all, some of the studies are limited and caution is needed when interpreting the respective data. As argued in Plag *et al.* (2017: 185), it is difficult to evaluate Schwarzlose & Bradlow (2001) and Walsh & Parker (1983), owing to a small sample size and since many decisive details, including statistical details, are

not presented. Second, at closer inspection, the results are not necessarily incompatible. Tomaschek *et al.* (2021: 128) point to the fact that Seyfarth *et al.* (2018) predominantly looked at the voiced *s*; this specific group was not only longer for affixal than for non-affixal *s* in Seyfarth *et al.* (2018) but also in Plag *et al.* (2017).

Apart from the comparison of affixal and non-affixal s, different types of affixal s have also been examined. Hsieh, Leonard & Swanson (1999), but not Song et al. (2013), found longer plural (e.g. *laps*) than third-person singular s (e.g. *plays*), but they admit that sentence position is a potential confound: the fact that plural forms occur more often than third-person singular forms at the end of a sentence might also be responsible for the effect. Plag et al.'s (2020) experiment revealed that plural-genitive s (e.g. colleagues') is longer than plural s (e.g. colleagues). The authors consider the lower frequency of the plural-genitive to be a possible reason for this result. In a recent study, Schlechtweg & Corbett (2021) concentrated on two other types of affixal s, namely the word-final s in regular plural (e.g. toggles) and pluralia tantum nouns (e.g. goggles). In a reading study, they tested 40 native speakers of English and nine pairs like toggles/ goggles. The s was manually segmented and no difference in duration was detected between the groups of interest. The null effect was attributed to the fact that both regular plural and pluralia tantum nouns control morphosyntactic agreement regularly (since both take a plural verb form). However, the statistical analysis, including linear mixed-effects models, showed an interesting side effect. Before discussing the effect, let us look at the test sentences used in the experiment (see table 1).

In the study presented in Schlechtweg & Corbett (2021), it was essential to control for potentially confounding variables across the two conditions regular plural and pluralia tantum nouns. One way to achieve this was by relying on the same sentences in the two conditions so that, say, *toggles* and *goggles* were read out in exactly the same environment. For the present purpose, however, we need to consider a type of variation between the different test sentences: while four were in the present tense, a past tense verb occurred in five others. VerbTense was included in the mixed effects model as a

| Present tense verb | Past tense verb |
|---|--|
| His yearnings/earnings appear to worry his therapist more and more. | The pods/odds eventually dropped. |
| These old screens/jeans obviously need replacing. | These new browsers/trousers unexpectedly caused a stir. |
| These small freezers/tweezers always cause problems. | The extra beers/shears ended up in the shed. |
| The toggles/goggles appear to be broken and they're useless. | Our brass gongs/tongs amazingly sold for several pounds at auction. The fires/pliers eased the job of getting rid of the rubbish. |

 Table 1. Test sentences used in Schlechtweg & Corbett (2021)

| Table 2. Persiense in me mixed effects model of Semeenineg & Corben (2021) | | | | | |
|--|-----------|----------|-----------|---------|-------------|
| | Estimate | SE | df | t value | Pr(> t) |
| VerbTense (present) | -0.067431 | 0.014370 | 17.720595 | -4.693 | 0.000189*** |

 Table 2. VerbTense in the mixed-effects model of Schlechtweg & Corbett (2021)

fixed effect and three criteria, outlined in Plag *et al.* (2017: 194), showed that VerbTense played a crucial role in the study. First, after the elimination of non-significant fixed effects, VerbTense remained in the final model as a significant fixed effect with *t* statistics smaller than -2. Second, it turned out that VerbTense improved the fit of the model, since the model with this fixed effect was significantly different from the model without VerbTense. Third, the Akaike Information Criterion (AIC) was smaller if VerbTense was in the model, in comparison to the model without it. The robustness of the effect was indicated by the fact that different models confirmed the finding. Table 2 presents the details of one model, in which the effect of VerbTense on the *s* duration becomes clear.³ The descriptive statistics showed mean values of 0.062 seconds for the sentences with present tense verbs (standard deviation (SD)=0.016) and 0.070 seconds for those in the past (SD=0.017).

In sum, we observe two aspects in Schlechtweg & Corbett (2021), which are relevant to the current article. First, the s of the respective nouns was shorter if the sentence contained a present tense verb, in comparison to sentences with a past tense verb. That is, the s duration was reduced in the presence of overt morphosyntactic agreement, with the verb form functioning as another plurality marker. It could be that the longer s duration in sentences with a past tense verb compensates for the lack of another plurality marker. Second, as can be seen in table 1, we have to take into consideration that the groups, present tense (overt agreement) and past tense (no overt agreement), included totally different test sentences. The effect must therefore be treated with caution, and a controlled experiment needs to be designed and conducted to evaluate whether the effect is indeed real. This is the objective of the current work. Apart from the cases of noun-verb agreement just referred to, we intend to examine a second type of agreement in English, namely noundeterminer agreement, by contrasting the sentences with *these*, which reflects overt plural agreement between noun and determiner, to those with *the*, which might precede both a singular and a plural noun and hence does not signal overt number agreement. In table 1, we see that there was overt noun-determiner agreement in some (the sentences with *these*) but not in other sentences (the sentences with *the*, *his*, *our*). Although no effect of DeterminerAgreement was detected in the above-named study, we investigate this in a controlled experiment, too. Hence, in the controlled experiment, both noun-verb (present versus past tense verb) and noun-determiner agreement (these versus the) are examined.

³ Statistical outliers (*s* durations) were excluded and the *s* durations were then log transformed (to the base 10).

2.3 No overt versus overt agreement: why the s might differ in duration

Before presenting and discussing the controlled experiment, this section reflects upon why distinct s durations might be theoretically plausible. On the basis of the data presented in the experiment described above and on the basis of two further reasons the informative value and the syntagmatic probability of the s in the respective sentences – we hypothesize that overt morphosyntactic agreement leads to a reduced s. The first reason is that reduction in speech production is common for less informative, or relevant, material (see, e.g., Krasheninnikova 1979: 75; Demuth 2011). Engelhardt & Ferreira (2014) present evidence for this idea. They contrasted the acoustic realization of necessary and unnecessary modifiers. That is, while *blue* in the phrase the blue triangle is necessary if triangles of different colors exist in the same context, it is unnecessary if only a single triangle is present in a given situation. It was shown that unnecessary modifiers, which do not provide an essential piece of information for the unique identification of the object (e.g. a triangle), were shorter in duration than necessary ones, which are, in turn, informative and decisive for the specification of the target object (e.g. the blue but not the purple triangle). Transferring these findings to the present project, we suggest that the s is most informative in sentences without overt plural agreement and hypothesize that its duration is longer here.

The second reason why agreement might affect the duration of the *s* is the concept of syntagmatic probability or predictability. A well-known idea in psycholinguistics, which has good empirical support, is that speakers tend to reduce elements in speech if they are predictable, since less articulatory effort is needed for reduced speech and since successful communication is still likely in reduced structures due to the high predictability of these structures (see, e.g., Jurafsky *et al.* 2001; Bell *et al.* 2003; Gahl & Garnsey 2004; Frank & Jaeger 2008; Bell *et al.* 2009; Moore-Cantwell 2013; Kurumada & Jaeger 2015; Norcliffe & Jaeger 2016; Kurumada & Grimm 2017; for on overview, see also Rose 2017: 3–4). For morphology, paradigmatic and syntagmatic predictability are kept apart (see, e.g., Cohen 2014; Rose 2017). Paradigmatic predictability specifies the probability of occurrence of one particular form of a word paradigm, in contrast to the probability of occurrence of other forms of the same paradigm. Beyond this point, we do not consider paradigmatic predictability in the current paper. Instead, we focus on the concept of syntagmatic predictability, which describes how likely it is that a form occurs in a specific context or environment.

Some studies have analyzed the characteristics of s against the background of syntagmatic predictability. For Spanish, there is some, but overall inconclusive, evidence that the probability of reduction or deletion of s increases if the grammatical information expressed by the s is redundant and, hence, highly predictable (see, e.g., Poplack 1980; Hundley 1987; Erker 2010; Torreira & Ernestus 2012). For instance, in *un par de cervezas* 'a couple of beers', the s attached to the noun is less important for the detection of the plural number value since *un par de* also signals plurality (see Hundley 1987: 893). For English, two studies are relevant in our context. Cohen (2014) found, among other aspects, that the duration of the English word-final verbal s

suffix, indicating singular agreement (e.g. *reads*), becomes shorter when the probability of singular agreement rises.

The key reference in connection to our present investigation is, however, another one. Rose (2017: 12–13, chapter 3) investigated the effect of syntagmatic predictability on the duration of word-final s in New Zealand English. On the basis of corpus data, she found that the s is reduced if it and the plurality of the noun are more predictable in the environment. For instance, the probability of a plural noun containing the s suffix is higher if a word like *various* precedes the plural noun than if a word like *pretty* appears. Rose's (2017) analysis revealed that only the preceding context (e.g. various) but not the following one has an impact on the duration of the plural s. On the one hand, her work supports our hypothesis that the s becomes longer if syntagmatic predictability is lower. On the other hand, since our own study to be presented in section 3 differs from Rose (2017) in several respects, it will contribute further insights into the effects of the environment on the acoustic realization of a suffix. A first, but minor, difference between Rose (2017) and our own analysis is the variety of English examined: while she concentrated on New Zealand English, our participants are speakers of North American English. Having access to data from more than one variety provides us with a broader picture of the subject. Second, while Rose (2017) restricts her analysis to the word immediately preceding or following the target plural noun, our test sentences contain only cases in which the second word before or the second word after the target plural noun represents, or does not represent, an additional plurality marker (e.g. The/These blue cabs always break/broke down). The advantage of our design is that we can exclude the potential influence of the phonetic environment on the target noun. That is, since *blue* is placed between the determiner and *cabs*, the distinct phonetic structure of the and these does not affect the acoustic realization of cabs. Third, while Rose (2017) relies on the automatically extracted s durations of the corpora, our data is segmented manually using a clearly defined protocol. Although her dataset is quite large, manual segmentation is overall more reliable, in particular if one considers conversational speech (see, e.g., Schiel, Draxler & Harrington 2011; Schuppler et al. 2014). Most parts of the corpora used in Rose (2017) were based on interviews, which contain conversational speech. Fourth, Rose (2017) is not interested in the morphosyntactic phenomenon of number agreement, as we are, but collapses a quite diverse set of items that signal plurality to a greater (e.g. various, six) or smaller extent (e.g. *pretty*, of). We are, in contrast, specifically concerned with two types of plurality markers, namely these and present tense verbs. Fifth, Rose (2017) includes both the voiceless and voiced variant of the plural suffix; we, in contrast, concentrate on the voiced one only, since findings regarding the voiced /z/ are generally more homogenous than those for the voiceless /s/ (see section 2.2). Sixth, and crucially, the results from Schlechtweg & Corbett (2021), which form the origin of the present study, are not compatible with those from Rose (2017): while she concludes that the plural sis longer if the plurality can be less predicted on the basis of the preceding word, Schlechtweg & Corbett (2021) did not find an effect for the determiner, that is, the word appearing earlier than the target plural noun. Moreover, while Rose (2017) did

not detect an effect for the word following the plural noun, Schlechtweg & Corbett (2021) found evidence to suggest that the verb tense, with the verb following the noun, plays a role in that the *s* duration increases for past tense verb forms. These conflicting results, together with the more reliable segmentation strategy and the benefits of our less diverse and neatly controlled experiment, explains the need for the novel study presented in the next section.

3 Methodology

We conducted a study in which subjects read sentences containing English plural nouns in four different agreement conditions, created on the basis of the two factors Determiner (*the* versus *these*) and Tense (present versus past). We investigated whether the duration of the word-final *s* depends on overt morphosyntactic agreement.

3.1 Subjects

Thirty-eight native speakers of North American English with a mean age of 29.3 years (SD: 6.6 years) participated in the study (24 female, 14 male). They had an academic background, corrected or corrected-to-normal vision, and declared no speech disorder.

3.2 Materials

Sixteen English nouns formed the center of the materials. They were monosyllabic, regular plurals, singular-dominant (had a higher frequency in the singular than in the plural), inanimate, and contained the voiced /z/ word-finally in the plural. The nouns were embedded in 16 different test sentences, which, in turn, had the four variants given in (1).

- (1) (a) <u>The blue cabs always break down.</u>
 - (b) The blue cabs always broke down.
 - (c) These blue cabs always break down.
 - (d) These blue cabs always broke down.

The four versions of each sentence differed with respect to (i) the determiner at the beginning of the sentence (*the* versus *these*) and (ii) the verb tense (present versus past). All of the 16 test sentences and the respective variants are presented in appendix A. In (1a), the determiner *the* does not specify the number value of the following noun, it could be both a singular and a plural noun form. As opposed to this, the verb form in (1a), a present tense form, clearly signals plurality, since the singular noun would take the verb form *breaks*. In (1b), neither the determiner nor the verb form indicates plurality, and could occur not only with a plural but also with a singular noun. In (1c), both the determiner and the verb tense signal plurality. Finally, in (1d), only the determiner does so. In sum, apart from the *s* suffix on the target noun (e.g. *cabs*), there are two additional plurality markers in (1c), one in (1a) and (1d), and none in (1b).

Each of the 16 sentences contained an irregular verb with the same number of syllables in the present and past tense, resulting in four different test versions with the same length (see (1)). As illustrated in (1), the four sentence variants were only minimally different from each other. With the exception of the determiner and the verb tense, the four variants of each sentence were exactly identical and we therefore controlled our test materials for syntactic, phonological and phonetic aspects. The *s* suffix and the target noun, whose durations were measured in the analysis, were placed in the same sentence type and position, and between the same words. Doing so, we further controlled for bigram frequencies of the sequences 'preceding word + target noun' and 'target noun + following word'.

3.3 Procedure

The experiment was conducted in a silent room. Subjects were seated about 30 centimeters (12 inches) from a large-diaphragm condenser microphone⁴ and 60 centimeters (24 inches) from a computer screen.⁵ The sentences were read silently first and then aloud while the subjects were recorded with Praat (Boersma & Weenink 2020). All sentences were left-aligned, appeared in a single line in the middle of the screen, and were written in the same font type and size.

Participants produced each of the 16 test sentences in the four conditions introduced in (1), reading out a total of 64 test sentences. Subjects therefore served as their own control, and we balanced the study for the issue of inter-subject variation. Moreover, we included 64 filler sentences in order to minimize the influence of one version of a sentence on the same sentence in another condition. A further 31 sentences were placed between one version of a sentence (e.g. (1a)) and the next variant of the same sentence (e.g. (1b)). The order of the four experimental conditions described in (1) was counterbalanced both within and across subjects. Also, the order of the items varied across participants.

3.4 Data analysis

3.4.1 Data preparation and segmentation

A total of 2,432 test cases (38 subjects x 64 test cases per subject) were part of the experiment. The dataset was reduced by 98 files (4%) due to slips of the tongue and technical problems. The remaining 2,334 sound files were phonetically segmented in Praat. All productions of a particular noun (e.g. *cabs*) from the same speaker were analyzed together in order to increase the segmentation consistency. Both the spectrogram and the waveform were used to detect the beginning and end of the word-final [z]. Spectrum settings of 5,000 to 11,000 Hertz (Hz) facilitated the recognition of the fricatives. We relied on the acoustic characteristics of the fricative and segmentation steps from the literature to develop an appropriate segmentation strategy (see, e.g., Ladefoged & Maddieson 1996; Ladefoged 2003; Turk, Nakai &

⁴ Røde NT USB (transmission range: 20 Hz to 20 kHz; limit sound pressure level: 110 dB SPL).

⁵ Acer Aspire (15.6 inch / 39.6 cm).

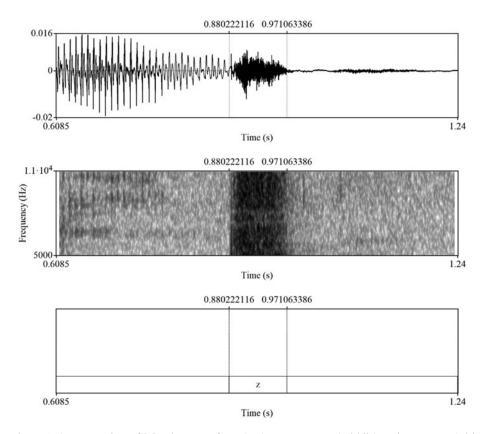


Figure 1. Segmentation of [z] using waveform (top), spectrogram (middle) and Praat TextGrid (bottom). Taken from Schlechtweg & Corbett (2021) (with permission)

Sugahara 2006; Machač & Skarnitzl 2009; Schlechtweg & Härtl 2020), which was the same as the one used in Schlechtweg & Corbett (2021) (see also figure 1). That is, increased energy in the higher frequencies, visible in the spectrogram, functioned as the primary criterion to find the beginning and end of the target fricative. Visible fricative noise in the waveform represented the second criterion. If the two criteria did not coincide, priority was given to the primary one.

3.4.2 Statistical analysis and modeling

Having segmented the sound files, we first considered the simple descriptive statistics of the data. In a neatly controlled study like ours, these values give us a first idea of how the different conditions behave. Further, we relied on the program R (R Core Team 2021), the lme4 package (Bates *et al.* 2015), and the lmerTest package (Kuznetsova *et al.* 2020) to statistically analyze the data using linear mixed effects models (see, e.g., Winter 2020).⁶

⁶ The tidyverse package (Wickham et al. 2019) was also involved in the data analysis.

Models were fitted for the two response variables DurationSuffix (= absolute *s* duration) and RelativeDurationSuffix, the latter being defined as the quotient of the absolute *s* duration and the absolute word duration.⁷ For each of the two response variables, the following steps were implemented.

Statistical outliers in the absolute or relative s durations, defined as values plus and minus 2.5 standard deviations from the mean (see, e.g., Loewen & Plonsky 2016: 134), were discarded from the dataset. The s durations were then log transformed (to the base 10). Determiner (the versus these), Tense (present versus past) and their interaction were entered as the central fixed effects in the models. Log10SpeechRate z, the log-transformed (to the base 10), centered and standardized speech rate, represented a control fixed effect. Speech rate refers to the quotient of the number of syllables of the whole sentence and the duration of the sentence measured in seconds. We further included Log10Frequency z, the log-transformed (to the base 10), centered and standardized frequency of the target nouns as specified in the Google Books Ngram Viewer (https://books.google.com/ ngrams) for American English, and Bigram z, the centered and standardized counts of the sequence 'target noun + following word' (e.g. cabs always) in the Google Books Ngram Viewer, in the initial model. Due to zeroes in the dataset, the bigrams were not log transformed. Note that our experiment had actually been controlled for many aspects prior to the study. Since we used the same nouns and sentences in all conditions (with the exception of *the/these* and the verb tense), the frequencies and bigrams were balanced across the conditions. Nevertheless, we examined whether the two play a role overall in that, for instance, higher frequency triggers shorter s durations. Since we are interested in the duration of the suffix / the end of the word, we consider the bigram 'target noun + following word' only (and not the bigram 'preceding word + target noun').

For each response variable, we started model fitting with a model with the maximal random effects structure, consisting of the intercepts for Subject and Item and the four random slopes for Determiner by Subject, Determiner by Item, Tense by Subject and Tense by Item. Three of these four random slopes did not remain in the model since the maximal and the other random effects structures (i.e., those with the two intercepts and three, two or one random slope(s)) were not appropriate ('Singular fit' issue) and therefore manually and in a step-by-step manner simplified. It is well known from the literature that complex random effects structures can cause problems (see, e.g., Barr *et al.* 2013; Matuschek *et al.* 2017; Cohen & Kang 2018; Martin Schweinberger p.c.), hence we opted for the reduced model. In the analysis of the absolute *s* durations, the only model containing (a) random slope(s) that was appropriate was the one with the slope for Determiner by Item; in the analysis of the relative *s* durations, it was the model with the slope for Determiner by Subject. The two random intercepts were part of these models, too.

⁷ We relied on fit by maximum likelihood during the model fitting process (see, e.g., Field *et al.* 2012: 879).

The models containing the fixed and random effects structure as specified above were then reduced step by step by removing non-significant fixed effects from the model. Non-significant factors were excluded on the basis of the R column 'Pr (>|t|), removing the factor with the highest value and a value greater than 0.05 at each step.⁸ Once we had a model with significant fixed effects only, we additionally verified whether the criteria mentioned in Plag et al. (2017: 194) went in the same direction. Plag et al. (2017: 194) relied on three criteria, or tests, to decide whether a specific factor remained in the model. The first criterion refers to the t-statistics, which had to be greater than 2 or smaller than -2 for a factor to remain in the model. Moreover, a significant improvement of the fit of the model should occur if the factor is part of the model, in comparison to the model without the factor, and this would be indicated by a p value smaller than .05 when contrasting the model with and the model without the respective factor in an ANOVA. Finally, the Akaike Information Criterion (AIC) needed to be smaller if the factor was in the model, in comparison to the model without the factor (see also, e.g., Pinheiro & Bates 2000: 10; Wu 2010: 90).

After completion of the manual reduction of the model, we additionally performed an automatic elimination of the non-significant fixed effects using the step function of the lmerTest package (Kuznetsova *et al.* 2020; see also, e.g., Lohmann 2020: 436) to see whether the result is the same.

3.5 Results

Figures 2 to 7 summarize the descriptive statistics of the datasets without statistical outliers, for the absolute and relative *s* durations, respectively.

Overall, the differences between the mean values of the individual groups are subtle, and in some cases, there is no difference at all. In an additional step of the descriptive analysis, we examine how consistent and stable the results detected so far are by using a method applied in Durvasula & Liter (2020: 197–8) (see also Schlechtweg & Corbett 2021). For this purpose, consider figure 8. We see the cumulative absolute suffix durations of the four conditions for the 38 subjects. That is, '1' on the x-axis refers to the average absolute suffix durations of the four conditions of the four conditions of the first subject only. '6', however, does not simply refer to the sixth subject, but to the cumulative average absolute suffix durations of the four conditions of the first subjects. Looking at this graph, we get an idea of the development of our results with more and more subjects. We see that the development of the four conditions is comparable and homogeneous starting approximately at '21' on the x-axis. Put differently, once 21 subjects had been tested, the curves of the conditions developed in more or less the same way. On the basis of this figure, we have no reason to assume that drastic changes between the

⁸ If Determiner or Tense showed the highest value at a step, the non-significant interaction of the two was removed first.

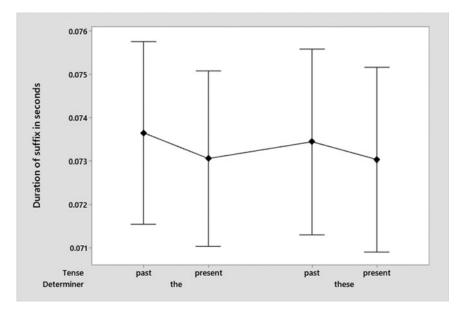


Figure 2. Error bars of absolute *s* durations, 95 percent confidence intervals, the diamond symbols represent the means, reduced dataset without statistical outliers (2,307 values)⁹

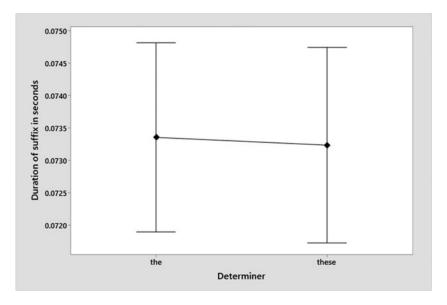


Figure 3. Error bars of absolute *s* durations, 95 percent confidence intervals, the diamond symbols represent the means, reduced dataset without statistical outliers (2,307 values)

⁹ This and all of the following figures were created in Minitab (Minitab 2019).

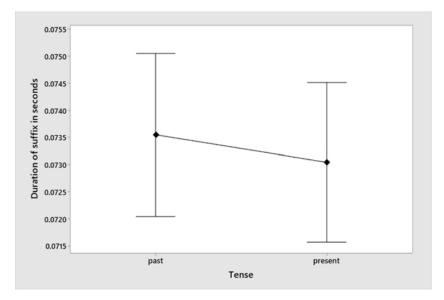


Figure 4. Error bars of absolute *s* durations, 95 percent confidence intervals, the diamond symbols represent the means, reduced dataset without statistical outliers (2,307 values)

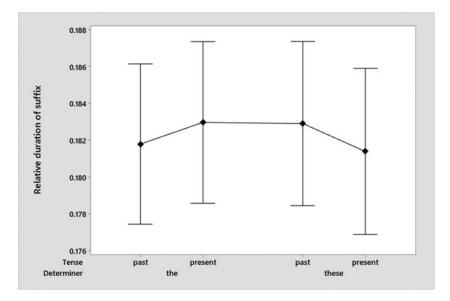


Figure 5. Error bars of relative *s* durations, 95 percent confidence intervals, the diamond symbols represent the means, reduced dataset without statistical outliers (2,314 values)

conditions would arise if more subjects participated in the experiment. Hence, we can say that the picture drawn above is robust, and the differences across the conditions are consistently small.

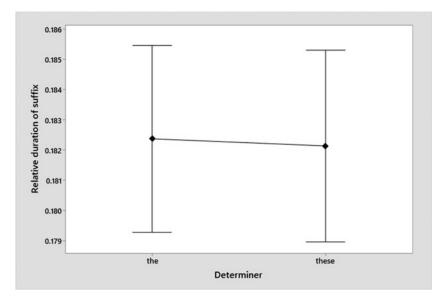


Figure 6. Error bars of relative *s* durations, 95 percent confidence intervals, the diamond symbols represent the means, reduced dataset without statistical outliers (2,314 values)

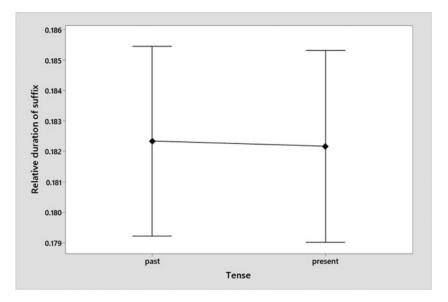


Figure 7. Error bars of relative *s* durations, 95 percent confidence intervals, the diamond symbols represent the means, reduced dataset without statistical outliers (2,314 values)

To sum up our findings so far, we can say that the differences between groups are either small or absent, and this trend is stable and robust. Nevertheless, an inferential statistical analysis is still needed to verify whether the differences are significant, even if they are

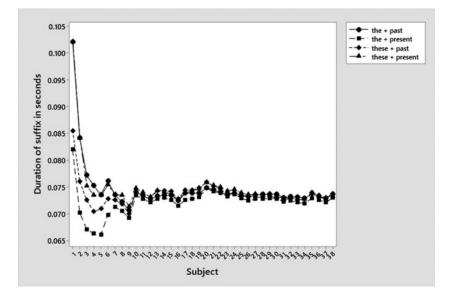


Figure 8. Cumulative mean s durations by subjects in seconds

| Table 3. | <i>Fixed-effects statistics of the mixed-effects model of absolute</i> s <i>durations in</i> | | |
|----------|--|--|--|
| seconds | | | |

| | Estimate | SE | df | t value | Pr(> t) |
|-------------------|------------|-----------|-----------|---------|-------------|
| (Intercept) | -1.151e+00 | 2.397e-02 | 2.425e+01 | -47.997 | <2e-16*** |
| Determinerthese | -2.269e-02 | 4.507e-03 | 1.852e+01 | -5.035 | 7.93e-05*** |
| Log10SpeechRate_z | -6.788e-02 | 4.249e-03 | 2.165e+03 | -15.977 | <2e-16*** |

Table 4. Fixed-effects statistics of the mixed-effects model of relative s durations

| | Estimate | SE | df | t value | Pr(> t) |
|-------------------|------------|-----------|-----------|---------|-----------|
| (Intercept) | -7.602e-01 | 2.508e-02 | 2.008e+01 | -30.307 | <2e-16*** |
| Log10SpeechRate_z | -1.162e-02 | 3.533e-03 | 2.167e+03 | -3.287 | 0.00103** |

small. Further, taking a potential influence of speech rate into account is essential, even in a thoroughly controlled experiment. The results for the fixed effects of our final mixed-effects models, after the exclusion of non-significant fixed effects, are given in tables 3 and 4; the results for the random effects are given in appendices B and C. Note that the same fixed-effects structures were found in the automatic analysis with the step function.

First of all, and unsurprisingly, the *s* duration decreases with increasing speech rate, which is expressed in the negative estimate for Log10SpeechRate_z. This holds for both the analysis of absolute and the analysis of relative durations. Second, and interestingly, we detect an effect of Determiner in the analysis of the absolute *s* durations, that is, *s* durations are longer when *the* appears as the determiner in contrast to when *these* occurs. The difference is expressed by the fact that the estimate of the log transformed *s* duration of Determinerthese is negative and thus smaller than the intercept, which represents the baseline Determinerthe. The difference, if back-transformed from the logarithm, is about 0.0036 seconds. The criteria mentioned in Plag *et al.* (2017: 194) support the findings, both for Determiner and Log10SpeechRate_z. That is, the *t* statistics of the significant fixed effects are smaller than -2, each factor significantly improves the fit of the model, and the AIC is smaller if the factor is part of the model. Hence, we can state that (i) the *s* is longer in absolute terms in combination with *the* in comparison to *these* and (ii) the *s* duration increases with decreasing speech rate.

4 Summary and discussion

Previous research has shown that the duration of the English word-final s depends on both its function and its context. There are two competing factors here. On the one hand, variation exists between different types of s, such as affixal and non-affixal s, or different types of affixal s (see, e.g., Plag et al. 2017). On the other hand, reduction and lengthening of the s is connected to its predictability in a given context (see, e.g., Rose 2017). The current article expanded research of the second type and examined whether overt morphosyntactic agreement affects the duration of affixal s. Two major results emerged in the analyses. First, noun-verb agreement did not affect the s duration. That is, the suffix duration on the noun did not differ when there was a past tense verb form following (hence no overt agreement) as compared to when there was a present tense verb (hence overt agreement). The noun-verb agreement effect was found in Schlechtweg & Corbett (2021) but could not be replicated here. It is possible that the effect detected in this earlier study derived from other differences in the test sentences. Crucially, the current study was carefully controlled for such possible factors and included a much larger dataset, and the effect did not arise. Second, noundeterminer agreement did affect the duration of the s in the expected direction. This effect, a subtle one, occurred in the analysis of the absolute duration. If the preceded a plural noun (no overt noun-determiner agreement present), the s was longer than if these was used (overtly agreeing with the plural noun). In sum, our experiment gives slight evidence in favor of the idea that the s is reduced if the plural noun has an agreeing determiner (these). Noun-verb agreement, in contrast, has no impact on the duration of s.

There are two aspects which force us to interpret the results with caution: first, the differences between the *the* and *these* conditions are small and, second, significance between the two was only reached in the analysis of the absolute durations. Without an effect of relative durations, we do not have evidence that the percentage the suffix takes

within the word increases if *the* precedes the target noun. Nevertheless, we must keep in mind that our results are based on a large dataset (2,307 test cases in the absolute duration analysis and 2,314 test cases in the relative duration analysis), which increases the reliability of the findings. Looking at other comparable studies on the duration of the English *s*, we see that our experiment is far more comprehensive than the investigations conducted by, for instance, Walsh & Parker (1983), Schwarzlose & Bradlow (2001), Plag *et al.* (2017), Seyfarth *et al.* (2018), Schmitz *et al.* (2021) and Schlechtweg & Corbett (2021). Therefore, we believe that the effect we detected for the absolute suffix durations is not irrelevant and is discussed in more detail below.

Several established psycholinguistic and linguistic models with a feed forward spirit (e.g. Levelt 1989) have been criticized on the basis of empirical data over the last two decades. Their theoretical conceptions seem to be too rigid and inflexible when it comes to the interplay of different types of linguistic information and cannot explain, for instance, why the acoustic output is affected by morphological complexity, since no connection between the two domains is assumed in such theories. The effect detected in the present experiment is equally incompatible with models of the above-named character. In a strict feed forward world, the word form of the English plural noun would be created, its discrete phonological units would be specified, and the acoustic sequence would be realized. Since the phonological structure is identical independently of whether the or these precedes the noun in the sentence, no acoustic distinctions are expected. There is some evidence for a contrast in our study, however, and this calls for a more flexible approach, as described in, for instance, Dell (1986) and Pierrehumbert (2001, 2002), allowing the possibility that higher-order domains such as morphosyntax can have a direct connection to phonetics and the concrete realization of a word or word part.

The direction of the determiner effect, with *the* leading to a longer *s*, finds support in the literature. In a phrase containing *the*, the *s* is more informative in that it signals the number value alone, or, more precisely, without an additional plurality indicator on the determiner. In contrast, if *these* precedes a plural noun, it already specifies that the following noun is a plural one and the *s* does not contribute a new piece of information. Previous literature has shown that more informative elements are lengthened (e.g. Engelhardt & Ferreira 2014), and this is what happens in our data, too: if the *s* is preceded by *the* and plays the crucial role in the expression of plurality, it is longer, in comparison to cases with *these* in the determiner position. Considering syntagmatic predictability, there has been evidence that the *s* is enhanced if it is less predictable (e.g. Rose 2017). So, if words like *various* precede a regular plural noun, they tell us that the noun must contain the *s* and the *s* can be reduced. Other words, like *pretty*, are neutral in turn and do not predict the occurrence of *s*, which is therefore likely to be lengthened. Again, our effect fits in nicely here, since the *s* turned out to be longer if the determiner (*the*) did not predict its occurrence.

Thus while the effect that we report is surprising, it has a reassuring regularity. In the current experiment the effect is found with a plural determiner but not with a past tense verb. The reverse would have been truly remarkable: it would imply that the length of affixal *s* is affected by the presence or absence of overt agreement on the verb, which is

still to be pronounced. What is the possible basis for the difference between our result for attributive agreement and predicate agreement? There are two candidates: syntactic structure and linear precedence. In our sentence *these blue cabs always break down*, the determiner *these* is within the same nominal phrase as *cabs*, while *break* is more distant syntactically. Equally, *these* precedes *cabs* while *break* follows. Both syntactic structure and linear precedence are well established as affecting agreement (Corbett 2006: 180, 206–30), and could explain why we detected an effect for Determiner but not for Tense.

5 Conclusion

It is by now well known that fine acoustic detail can mirror different types of linguistic information. A case in point in this research area is the duration of the English word-final *s*, which has been shown to be modulated by speakers on the basis of both its function and context. On the functional side, affixal and non-affixal *s* differ, and even distinct types of affixal *s* are heterogenous. The current experiment adds a further piece of evidence supporting the idea that the *s* duration is also adjusted in specific contexts: overt noun–determiner agreement leads to a reduction of the *s*. The effect is subtle, of course, and needs to be replicated, but is compatible with research arguing for a more significant and flexible role of the acoustic output in language.

Authors' addresses:

Department of English and American Studies Carl von Ossietzky University Oldenburg Ammerländer Heerstraße 114-118 26129 Oldenburg Germany marcelschlechtweg@gmail.com

Surrey Morphology Group University of Surrey Guildford Surrey GU2 7XH United Kingdom g.corbett@surrey.ac.uk

References

Barr, Dale J., Roger Levy, Christoph Scheepers & Harry J. Tily. 2013. Random effects structure for confirmatory hypothesis testing: Keep it maximal. *Journal of Memory and Language* 68(3), 255–78.

Bates, Douglas, Martin Maechler, Ben Bolker & Steve Walker. 2015. Fitting linear mixed-effects models using lme4. Version 1.1.27.1. *Journal of Statistical Software* 67(1), 1–48.

- Bell, Alan, Jason M. Brenier, Michelle Gregory, Cynthia Girand & Daniel Jurafsky. 2009. Predictability effects on durations of content and function words in conversational English. *Journal of Memory and Language* 60, 92–111.
- Bell, Alan, Daniel Jurafsky, Eric Fosler-Lussier, Cynthia Girand, Michelle Gregory & Daniel Gildea. 2003. Effects of disfluencies, predictability, and utterance position on word form variation in English conversation. *Journal of the Acoustical Society of America* 113(2), 1001–24.
- Bermúdez-Otero, Ricardo. 2018. Stratal phonology. In S. J. Hannahs & Anna R. K. Bosch (eds.), *The Routledge handbook of phonological theory*, 100–34. New York: Routledge.
- Boersma, Paul & David Weenink. 2020. *Praat: Doing phonetics by computer* (version 6.1.16). [Computer program]. Retrieved from www.praat.org
- Chomsky, Noam & Morris Halle. 1968. The sound pattern of English. New York: Harper & Row.
- Cohen, Clara. 2014. Probabilistic reduction and probabilistic enhancement: Contextual and paradigmatic effects on morpheme pronunciation. *Morphology* 24, 291–323.
- Cohen, Clara & Shinae Kang. 2018. Flexible perceptual sensitivity to acoustic and distributional cues. *The Mental Lexicon* 13(1), 38–73.
- Cohn, Abigail C., Johanna Brugman, Clifford Crawford & Andrew Joseph. 2005. Lexical frequency effects and phonetic duration of English homophones: An acoustic study. *The Journal of the Acoustical Society of America* 118, 2036.
- Conwell, Erin. 2018. Token frequency effects in homophone production: An elicitation study. *Language and Speech* 61(3), 466–79.
- Corbett, Greville G. 2006. Agreement. Cambridge: Cambridge University Press.
- Dell, Gary S. 1986. A spreading-activation theory of retrieval in sentence production. *Psychological Review* 93(3), 283–321.
- Demuth, Katherine. 2011. The acquisition of phonology. In John Goldsmith, Jason Riggle & Alan C. L. Yu (eds.), *The handbook of phonological theory*, 2nd edn, 571–95. Malden, MA: Wiley Blackwell.
- Drager, Katie K. 2011. Sociophonetic variation and the lemma. Journal of Phonetics 39, 694-707.
- Durvasula, Karthik & Adam Liter. 2020. There is a simplicity bias when generalising from ambiguous data. *Phonology* 37, 177–213.
- Engelhardt, Paul E. & Fernanda Ferreira. 2014. Do speakers articulate over-described modifiers differently from modifiers that are required by context? Implications for models of reference production. *Language, Cognition and Neuroscience* 29(8), 975–85.
- Erker, Daniel. G. 2010. A subsegmental approach to coda /s/ weakening in Dominican Spanish. *International Journal of the Sociology of Language* 203, 9–26.
- Field, Andy, Jeremy Miles & Zoë Field. 2012. Discovering statistics using R. Los Angeles, CA: Sage.
- Frank, Austin F. & T. Florian Jaeger. 2008. Speaking rationally: Uniform information density as an optimal strategy for language production. *Proceedings of the Annual Meeting of the Cognitive Science Society* 30, 939–44.
- Fromkin, Victoria A. 1971/1973. The non-anomalous nature of anomalous utterances. Language 47(1), 27–52. Reprinted in Victoria A. Fromkin (ed.), Speech errors as linguistic evidence (1973; Janua Linguarum 77), 215–42. The Hague: Mouton.
- Gahl, Susanne. 2008. *Time* and *thyme* are not homophones: The effect of lemma frequency on word durations in spontaneous speech. *Language* 84(3), 474–96.
- Gahl, Susanne & Susan M. Garnsey. 2004. Knowledge of grammar, knowledge of usage: Syntactic probabilities affect pronunciation variation. *Language* 80(4), 748–75.
- Harley, Trevor A. 1984. A critique of top-down independent levels models of speech production: Evidence from non-plan-internal speech errors. *Cognitive Science* 8, 191–219.
- Hsieh, Li, Laurence B. Leonard & Lori Swanson. 1999. Some differences between English plural noun inflections and third singular verb inflections in the input: The contributions of frequency, sentence position, and duration. *Journal of Child Language* 26(3), 531–43.

- Hundley, James E. 1987. Functional constraints on plural marker deletion in Peruvian Spanish. *Hispania* 70(4), 891–4.
- Jurafsky, Daniel, Alan Bell & Cynthia Girand. 2002. The role of the lemma in form variation. In Carlos Gussenhoven & Natasha Warner (eds.), *Laboratory phonology* 7 (Phonology and Phonetics 4–1), 3–34. Berlin: Mouton de Gruyter.
- Jurafsky, Daniel, Alan Bell, Michelle Gregory & William D. Raymond. 2001. Probabilistic relations between words: Evidence from reduction in lexical production. In Joan L. Bybee & Paul J. Hopper (eds.), *Frequency and the emergence of linguistic structure* (Typological Studies in Language 45), 229–54. Amsterdam: John Benjamins.
- Kemps, Rachèl J. J. K., Mirjam Ernestus, Robert Schreuder & R. Harald Baayen. 2005a. Prosodic cues for morphological complexity: The case of Dutch plural nouns. *Memory & Cognition* 33(3), 430–46.
- Kemps, Rachèl J. J. K., Lee H. Wurm, Mirjam Ernestus, Robert Schreuder & R. Harald Baayen. 2005b. Prosodic cues for morphological complexity in Dutch and English. *Language and Cognitive Processes* 20(1–2), 43–73.
- Kiparsky, Paul. 1982. From cyclic phonology to lexical phonology (Part 1). In Harry van der Hulst & Norval Smith (eds.), *The structure of phonological representations*, 131–76. Dordrecht: Foris.
- Krasheninnikova, E. A. 1979. Phonetic aspects of lingua-informatics. In Harry Hollien & Patricia Hollien (eds.), *Current issues in the phonetic sciences: Proceedings of the IPS-77 congress, Miami Beach, Florida, 17–19 December 1977* (Current Issues in Linguistic Theory 9), 71–6. Amsterdam: John Benjamins.
- Kurumada, Chigusa & Scott Grimm. 2017. Communicative efficiency in language production and learning: Optional plural marking. *Proceedings of the 39th Annual Meeting of the Cognitive Science Society (CogSci 2017*, London).
- Kurumada, Chigusa & T. Florian Jaeger. 2015. Communicative efficiency in language production: Optional case-marking in Japanese. *Journal of Memory and Language* 83, 152–78.
- Kuznetsova, Alexandra, Per Bruun Brockhoff, Rune Haubo Bojesen Christensen & Sofie Pødenphant Jensen. 2020. *Package lmerTest. Tests in linear mixed effects models*, version 3.1.3. https://github.com/runehaubol/lmerTestR/issues
- Ladefoged, Peter. 2003. *Phonetic data analysis: An introduction to fieldwork and instrumental techniques*. Malden, MA: Blackwell.
- Ladefoged, Peter & Ian Maddieson. 1996. *The sounds of the world's languages*. Malden, MA: Blackwell.
- Levelt, Willem J. M. 1989. Speaking: From intention to articulation. Cambridge, MA: MIT Press.
- Levelt, Willem J. M. 1995. The ability to speak: From intensions to spoken words. *European Review* 3(1), 13–23.
- Levelt, Willem J. M., Ardi Roelofs & Antje S. Meyer. 1999. A theory of lexical access in speech production. *Behavioral and Brain Sciences* 22, 1–75.
- Loewen, Shawn & Luke Plonsky. 2016. *An A–Z of applied linguistics research methods*. London: Palgrave.
- Lohmann, Arne. 2018a. *Cut* (N) and *cut* (V) are not homophones: Lemma frequency affects the duration of noun–verb conversion pairs. *Journal of Linguistics* 54, 753–77.
- Lohmann, Arne. 2018b. *Time* and *thyme* are NOT homophones: A closer look at Gahl's work on the lemma frequency effect, including a reanalysis. *Language* 94(2), e180–e190.
- Lohmann, Arne. 2020. No acoustic correlates of grammatical class: A critical re-examination of Sereno and Jongman (1995). *Phonetica* 77, 429–40.
- Machač, Pavel & Radek Skarnitzl. 2009. *Principles of phonetic segmentation*. Prague: Epocha Publishing House.
- Matuschek, Hannes, Reinhold Kliegl, Shravan Vasishth, Harald Baayen & Douglas Bates. 2017. Balancing type I error and power in linear mixed models. *Journal of Memory and Language* 94, 305–15.

Minitab. 2019. Minitab 19 [Computer program]. www.minitab.com

- Moore-Cantwell, Claire. 2013. Syntactic predictability influences duration. *Proceedings of Meetings on Acoustics* 19, 060206.
- Norcliffe, Elisabeth & T. Florian Jaeger. 2016. Predicted head-marking variability in Yucatan Maya relative clause production. *Language and Cognition* 8, 167–205.

Pierrehumbert, Janet B. 2001. Exemplar dynamics: Word frequency, lenition and contrast. In Joan L. Bybee & Paul J. Hopper (eds.), *Frequency and the emergence of linguistic structure* (Typological Studies in Language 45), 137–57. Amsterdam: John Benjamins.

Pierrehumbert, Janet B. 2002. Word-specific phonetics. In Carlos Gussenhoven & Natasha Warner (eds.), *Laboratory phonology* 7 (Phonology and Phonetics 4–1), 101–40. Berlin: Mouton de Gruyter.

Pinheiro, José C. & Douglas M. Bates. 2000. *Mixed-effects models in S and S-PLUS*. New York: Springer.

Plag, Ingo, Sonia Ben Hedia, Arne Lohmann & Julia Zimmermann. 2020. An <s> is an <s'>, or is it? Plural and genitive-plural are not homophonous. In Livia Körtvélyessy & Pavel Stekauer (eds.), *Complex words: Advances in morphology*, 260–92. Cambridge: Cambridge University Press.

Plag, Ingo, Julia Homann & Gero Kunter. 2017. Homophony and morphology: The acoustics of word-final S in English. *Journal of Linguistics* 53, 181–216.

Poplack, Shana. 1980. Deletion and disambiguation in Puerto Rican Spanish. *Language* 56(2), 371–85.

- R Core Team. 2021. *R: A language and environment for statistical computing*. R version 4.0.5. Vienna: R Foundation for Statistical Computing. www.R-project.org
- Roelofs, Ardi. 1997. The WEAVER model of word-form encoding in speech production. *Cognition* 64, 249–84.
- Rose, Darcy Elizabeth. 2017. Predicting plurality: An examination of the effects of morphological predictability on the learning and realization of bound morphemes. PhD dissertation, University of Canterbury, Christchurch, New Zealand.
- Schiel, Florian, Christoph Draxler & Jonathan Harrington. 2011. Phonemic segmentation and labelling using the MAUS technique. Workshop *New Tools and Methods for Very-Large-Scale Phonetics Research*, University of Pennsylvania, 28–31 January 2011.
- Schlechtweg, Marcel & Greville G. Corbett. 2021. The duration of word-final *s* in English: A comparison of regular-plural and pluralia-tantum nouns. *Morphology* 31(4), 383–407.
- Schlechtweg, Marcel & Holden Härtl. 2020. Do we pronounce quotation? An analysis of name-informing and non-name-informing contexts. *Language and Speech* 63(4), 769–98.
- Schlechtweg, Marcel & Melina Heinrichs. 2022. The acoustics of number: Duration differences in singular-plural syncretism. *Sprachwissenschaft* 47(1), 77–102.
- Schlechtweg, Marcel, Melina Heinrichs & Marcel Linnenkohl. 2020. Differences in acoustic detail: The realization of syncretic nouns in German. In Marcel Schlechtweg (ed.), *The learnability of complex constructions: A cross-linguistic perspective* (Trends in Linguistics. Studies and Monographs 345), 39–62. Berlin: De Gruyter Mouton.
- Schmitz, Dominic, Dinah Baer-Henney & Ingo Plag. 2021. The duration of word-final /s/ differs across morphological categories in English: Evidence from pseudowords. *Phonetica* 78(5–6), 571–616.
- Schuppler, Barbara, Sebastian Grill, André Menrath & Juan A. Morales-Cordovilla. 2014. Automatic phonetic transcription in two steps: Forced alignment and burst deletion. In Laurent Besacier, Adrian-Horia Dediu & Carlos Martín-Vide (eds.), *Statistical language and speech processing: Second International Conference, SLP 2014 Grenoble, France, October* 14-16, 2014 Proceedings, 132–46. Cham: Springer.

- Schwarzlose, Rebecca & Ann R. Bradlow. 2001. What happens to segment durations at the end of a word? *The Journal of the Acoustical Society of America* 109, 2292.
- Sereno, Joan A. & Allard Jongman. 1995. Acoustic correlates of grammatical class. *Language and Speech* 38(1), 57–76.
- Seyfarth, Scott, Marc Garellek, Gwendolyn Gillingham, Farrell Ackerman & Robert Malouf. 2018. Acoustic differences in morphologically-distinct homophones. *Language, Cognition and Neuroscience* 33(1), 32–49.
- Smith, Rachel, Rachel Baker & Sarah Hawkins. 2012. Phonetic detail that distinguishes prefixed from pseudo-prefixed words. *Journal of Phonetics* 40, 689–705.
- Song, Jae Yung, Katherine Demuth, Karen Evans & Stefanie Shattuck-Hufnagel. 2013. Durational cues to fricative codas in 2-year-olds' American English: Voicing and morphemic factors. *The Journal of the Acoustical Society of America* 133, 2931–46.
- Sugahara, Mariko & Alice Turk. 2009. Durational correlates of English sublexical constituent structure. *Phonology* 26(3), 477–524.
- Tomaschek, Fabian, Ingo Plag, Mirjam Ernestus & R. Harald Baayen. 2021. Phonetic effects of morphology and context: Modeling the duration of word-final S in English with naïve discriminative learning. *Journal of Linguistics* 57, 123–61.
- Torreira, Francisco & Mirjam Ernestus. 2012. Weakening of intervocalic /s/ in the Nijmegen Corpus of Casual Spanish. *Phonetica* 69, 124–48.
- Turk, Alice, Satsuki Nakai & Mariko Sugahara. 2006. Acoustic segment durations in prosodic research: A practical guide. In Stefan Sudhoff, Denisa Lenertová, Roland Meyer, Sandra Pappert, Petra Augurzky, Ina Mleinek, Nicole Richter & Johannes Schließer (eds.), *Methods in empirical prosody research* (Language, Context, and Cognition 3), 1–27. Berlin: Walter de Gruyter.
- Walsh, Thomas & Frank Parker. 1983. The duration of morphemic and non-morphemic /s/ in English. *Journal of Phonetics* 11(2), 201–6.
- Whalen, Douglas H. 1991. Infrequent words are longer in duration than frequent words. *The Journal of the Acoustical Society of America* 90, 2311.
- Wickham, Hadley et al. 2019. Welcome to the tidyverse. Version 1.3.1. Journal of Open Source Software 4(43), 1686.
- Winter, Bodo. 2020. Statistics for linguists: An introduction using R. New York: Routledge.
- Wu, Lang. 2010. *Mixed effects models for complex data* (Monographs on Statistics and Applied Probability 113). Boca Raton, FL: CRC Press.
- Zimmermann, Julia. 2016. Morphological status and acoustic realization: Findings from New Zealand English. In Christopher Carignan & Michael D. Tyler (eds.), *Proceedings of the Sixteenth Australasian International Conference on Speech Science and Technology* (SST-2016), *Parramatta, Australia, 6–9 December 2016*, 201–4. Canberra: ASSTA.

Appendix A: Test sentences

The blue cabs always break down.

The blue cabs always broke down.

These blue cabs always break down.

These blue cabs always broke down.

The large tags really make the price clear. The large tags really made the price clear. These large tags really make the price clear. These large tags really made the price clear. The ripe pears usually fall from the tree. The ripe pears usually fell from the tree. These ripe pears usually fall from the tree. These ripe pears usually fell from the tree.

The wide screens eventually become useless. The wide screens eventually become useless. These wide screens eventually become useless. These wide screens eventually became useless.

The old cars unfortunately have mechanical problems. The old cars unfortunately had mechanical problems. These old cars unfortunately have mechanical problems. These old cars unfortunately had mechanical problems.

The thick nails easily hold up the picture on the wall. The thick nails easily held up the picture on the wall. These thick nails easily hold up the picture on the wall. These thick nails easily held up the picture on the wall.

The short rides regularly take an hour. The short rides regularly took an hour. These short rides regularly take an hour. These short rides regularly took an hour.

The cheap creams often sting her skin. The cheap creams often stung her skin. These cheap creams often sting her skin. These cheap creams often stung her skin.

The rough waves regularly shake the beach house. The rough waves regularly shook the beach house. These rough waves regularly shake the beach house. These rough waves regularly shook the beach house.

The soft plums already stink. The soft plums already stank. These soft plums already stink. These soft plums already stank.

The big stones immediately sink in the lake. The big stones immediately sank in the lake. These big stones immediately sink in the lake. These big stones immediately sank in the lake.

The new trains clearly speak for themselves. The new trains clearly spoke for themselves. These new trains clearly speak for themselves. These new trains clearly spoke for themselves.

The deep ponds always freeze during the winter. The deep ponds always froze during the winter. These deep ponds always freeze during the winter. These deep ponds always froze during the winter.

The dried figs amazingly grow sweeter and sweeter. The dried figs amazingly grew sweeter and sweeter. These dried figs amazingly grow sweeter and sweeter. These dried figs amazingly grew sweeter and sweeter.

The small phones unexpectedly ring very loudly. The small phones unexpectedly rang very loudly. These small phones unexpectedly ring very loudly. These small phones unexpectedly rang very loudly.

The thin pads often fall out. The thin pads often fell out. These thin pads often fall out. These thin pads often fell out.

Variance SD Corr Subject (Intercept) 4.415e - 030.066446 Item (Intercept) 7.199e-03 0.084849 Item (Determinerthese) 3.581e-05 0.005984 0.89 Residual 9.501e-03 0.097473

Appendix B: Random effects statistics of the mixed-effects model of absolute *s* durations in seconds

Appendix C: Random effects statistics of the mixed-effects model of relative s durations¹⁰

| | Variance | SD | |
|---------------------|----------|---------|--|
| Subject (Intercept) | 0.002663 | 0.05161 | |
| Item (Intercept) | 0.008894 | 0.09431 | |
| Residual | 0.007244 | 0.08511 | |

¹⁰ Since the fixed effect Determiner was not significant and therefore not part of the final model, the random slope for Determiner by Subject did not remain in the model either.