# CNS SPECTRUMS°

THE INTERNATIONAL JOURNAL OF NEUROPSYCHIATRIC MEDICINE

#### ORIGINAL RESEARCH

Characteristics and Symptomatology of Patients Diagnosed with Unipolar Depression at Risk for Undiagnosed Bipolar Disorder: A Bipolar Survey

S.C. Bolge, T. Thompson, E. Bourne, and K. Nanry

Gender-related Differences in Individuals Seeking Treatment for Kleptomania

J.E. Grant and M.N. Potenza

#### **REVIEW ARTICLE**

Cooling Core Body Temperature May Slow Down Neurodegeneration

A.J. Salerian and N.G. Saleri

#### **CASE REPORTS**

The Spectrum of Recurrent Thoughts and Behaviors in Frontotemporal Dementia

M.F. Mendez and J.S. Shapira

Delirium and Isolated Angiitis of the Central Nervous System:

\*\*A Case Report and Review\*\*

C.G. Carandang and A.L. Grant

Comorbid HIV Encephalopathy and Cocaine Use as a Risk Factor for New-onset Seizure Disorders

C.A. Kenedi, K.E. Joynt, and H.W. Goforth


#### **PEARLS IN CLINICAL NEUROSCIENCE**

Emotional Regulation: Implications for the Psychobiology of Psychotherapy

D.J. Stein

### **COMMUNIQUE**

rTMS in Headache Prophylaxis: When Case Reports Hide Our Ignorance



#### **Important Safety Information**

- Antidepressants increased the risk of suicidal thinking and behavior (suicidality) in short-term studies in children, adolescents, and young adults with major depressive disorder (MDD) and other psychiatric disorders.
- Patients of all ages started on therapy should be monitored appropriately and observed closely for clinical worsening, suicidality, or unusual changes in behavior.
- Cymbalta is not approved for use in pediatric patients.

Cymbalta should not be used concomitantly with monoamine oxidase inhibitors (MAOIs) or in patients with uncontrolled narrow-angle glaucoma.

Clinical worsening and suicide risk: All patients being treated with an antidepressant for any indication should be monitored appropriately

and observed closely for clinical worsening, suicidality, and unusual changes in behavior, especially within the first few months of treatment and when changing the dose. Consider changing the therapeutic regimen if the depression is persistently worse or there are symptoms that are severe, sudden, or were not part of the patient's presentation. If discontinuing treatment, taper the medication. Families and caregivers of patients being treated with antidepressants for any indication should be alerted about the need to monitor patients.

Postmarketing, severe elevations of liver enzymes or liver injury with a hepatocellular, cholestatic, or mixed pattern have been reported.

Cymbalta should ordinarily not be prescribed to patients with substantial alcohol use or evidence of chronic liver disease.

Cases of orthostatic hypotension and/or syncope as well as cases of hyponatremia have been reported.

Development of a potentially life-threatening serotonin syndrome may occur with SNRIs and SSRIs, including Cymbalta treatment, particularly with concomitant use of serotonergic drugs, including triptans. Concomitant use is not recommended.



Manage the diabetic peripheral neuropathic pain (DPNP) symptoms your patients talk about, and those they don't. Many times, patients don't mention some of their symptoms because they don't realize they are related. That's where Cymbalta can help. Cymbalta provides relief from the dominant symptoms of DPNP and may help relieve underlying symptoms allowing you to treat patients more completely. To learn more about treating beyond the obvious, visit www.insidecymbalta.com

In pooled analysis and in individual studies, Cymbalta produced a significant separation (*P*<.05) from placebo on the weekly mean 24-hour average pain score at 12 weeks, the primary outcome of the study.<sup>1</sup>

Reference: 1. Data on file, Lilly Research Laboratories: CYM20051007B.

#### treat beyond the obvious



SSRIs and SNRIs, including Cymbalta, may increase the risk of bleeding events. Patients should be cautioned about the risk of bleeding associated with concomitant use of Cymbalta and NSAIDs, aspirin, warfarin, or other drugs that affect coagulation.

On discontinuation, adverse events, some of which may be serious, have been reported with SSRIs and SNRIs. A gradual reduction in dose rather than abrupt cessation is recommended when possible.

Coadministration of Cymbalta with potent CYP1A2 inhibitors or thioridazine should be avoided.

Caution is advised in using Cymbalta in patients with conditions that may slow gastric emptying (eg, some diabetics).

Cymbalta should ordinarily not be administered to patients with any hepatic insufficiency or patients with end-stage renal disease (requiring dialysis) or severe renal impairment (CrCl <30 mL/min).

As observed in DPNP clinical trials, Cymbalta treatment worsens glycemic control in some patients with diabetes. In the extension phases up to 52 weeks, an increase in HbA $_{\rm lc}$  in both the Cymbalta (0.5%) and routine care groups (0.2%) was noted.

If symptoms of urinary hesitation develop during Cymbalta treatment, this effect may be drug-related. In postmarketing experience, urinary retention has been observed.

The most commonly reported adverse events (≥5% and at least twice placebo) for Cymbalta vs placebo in controlled clinical trials (N=3563 vs 2178) were: nausea, dry mouth, somnolence,\* constipation,\* decreased appetite,\* and increased sweating.

\* Ēvents for which there was a significant dose-dependent relationship in fixed-dose studies, excluding 3 MDD studies which did not have a placebo lead-in period or dose titration.

See Brief Summary of full Prescribing Information, including Boxed Warning, on adjacent page.

DD49976 0208 PRINTED IN USA © 2008, ELI LILLY AND COMPANY. ALL RIGHTS RESERVED. Cymbalta is a registered trademark of Eli Lilly and Company.



#### **CYMBALTA®**

(duloxetine hydrochloride) Delayed-release Capsules

Brief Summary: Consult the package insert for complete prescribing information.

#### **WARNING: SUICIDALITY AND ANTIDEPRESSANT DRUGS**

Antidepressants increased the risk compared to placebo of suicidal thinking and behavior (suicidality) in children, adolescents, and young adults in short-term studies of major depressive disorder (MDD) and other psychiatric disorders. Anyone considering the use of Cymbalta or any other antidepressant in a child, adolescent, or young adult must balance this risk with the clinical need. Short-term studies did not show an increase in the risk of suicidality with antidepressants compared to placebo in adults beyond age 24; there was a reduction in risk with antidepressants compared to placebo in adults aged 65 and older. Depression and certain other psychiatric disorders are themselves associated with increases in the risk of suicide. Patients of all ages who are started on antidepressant therapy should be monitored appropriately and observed closely for clinical worsening, suicidality, or unusual changes in behavior. Families and caregivers should be advised of the need for close observation and communication with the prescriber. Cymbalta is not approved for use in pediatric patients. [See Warnings and Precautions and Use in Specific Populations.]

INDICATIONS AND USAGE: Major Depressive Disorder—Cymbalta is indicated for the acute and maintenance treatment of major depressive disorder (MDD).

Diabetic Peripheral Neuropathic Pain—Cymbalta is indicated for the management of neuropathic pain associated with diabetic peripheral neuropathy.

Generalized Anxiety Disorder—Cymbalta is indicated for the acute treatment of generalized anxiety disorder (GAD).

CONTRAINDICATIONS: Monoamine Oxidase Inhibitors—Concomitant use in patients taking monoamine oxidase inhibitors (MAOIs) is contraindicated due to the risk of serious, sometimes fatal, drug interactions with serotonergic drugs. These interactions may include hyperthermia, rigidity, myoclonus, autonomic instability with possible rapid fluctuations of vital signs, and mental status changes that include extreme agitation progressing to delirium and coma. These reactions have also been reported in patients who have recently discontinued serotonin reuptake inhibitors and are then started on an MAOI. Some cases presented with features resembling neuroleptic malignant syndrome [see Warnings and Precautions]

Uncontrolled Narrow-Angle Glaucoma—In clinical trials, Cymbalta use was associated with an increased risk of mydriasis; therefore, its use should be avoided in patients with uncontrolled narrow-angle glaucoma [see Warnings and Precautions].

WARNINGS AND PRECAUTIONS: Clinical Worsening and Suicide Risk—Patients with major depressive disorder (MDD), both adult and pediatric, may experience worsening of their depression and/or the emergence of suicidal ideation and behavior (suicidality) or unusual changes in behavior, whether or not they are taking antidepressant medications, and this risk may persist until significant remission occurs. Suicide is a known risk of depression and certain other psychiatric disorders, and these disorders themselves are the strongest predictors of suicide. There has been a long-standing concern, however, that antidepressants may have a role in inducing worsening of depression and the emergence of suicidality in certain patients during the early phases of treatment.

retain patients during the early phases of treatment.

Pooled analyses of short-term placebo-controlled trials of antidepressant drugs (SSRIs and others) showed that these drugs increase the risk of suicidal thinking and behavior (suicidality) in children, adolescents, and young adults (ages 18-24) with major depressive disorder (MDD) and other psychiatric disorders. Short-term studies did not show an increase in the risk of suicidality with antidepressants compared to placebo in adults beyond age 24; there was a reduction with antidepressants compared to placebo in adults aged 65 and older.

The pooled analyses of placebo-controlled trials in children and adolescents with MDD, obsessive compulsive disorder (OCD), or other psychiatric disorders included a total of 24 short-term trials of 9 antidepressant drugs in over 4400 patients. The pooled analyses of placebo-controlled trials in adults with MDD or other psychiatric disorders included a total of 295 short-term trials (median duration of 2 months) of 11 antidepressant drugs in over 77,000 patients. There was considerable variation in risk of suicidality among drugs, but a tendency toward an increase in the younger patients for almost all drugs studied. There were differences in absolute risk of suicidality across the different indications, with the highest incidence in MDD. The risk of differences (drug vs placebo), however, were relatively stable within age strata and across indications. These risk differences (drug-placebo difference in the number of cases of suicidality per 1000 patients treated) are provided in Table 1.

Table 1

Age Range	Drug-Placebo Difference in Number of Cases of Suicidality per 1000 Patients Treated
	Increases Compared to Placebo
<18	14 additional cases
18-24	5 additional cases
	Decreases Compared to Placebo
25-64	1 fewer case
≥65	6 fewer cases

No suicides occurred in any of the pediatric trials. There were suicides in the adult trials but the number was not sufficient to reach any conclusion about drug effect on suicide.

It is unknown whether the suicidality risk extends to longer-term use, i.e., beyond several months. However, there is substantial evidence from placebo-controlled maintenance trials in adults with depression that the use of antidepressants can delay the recurrence of depression.

Cymbalta® (duloxetine hydrochloride)

PV 5907 AMP

All patients being treated with antidepressants for any indication should be monitored appropriately and observed closely for clinical worsening, suicidality, and unusual changes in behavior, especially during the initial few months of a course of drug therapy, or at times of dose changes, either increases or decreases.

The following symptoms, anxiety, agitation, panic attacks, insomnia, irritability, hostility, aggressiveness, impulsivity, akathisia (psychomotor restlessness), hypomania, and mania, have been reported in adult and pediatric patients being treated with antidepressants for major depressive disorder as well as for other indications, both psychiatric and nonpsychiatric. Although a causal link between the emergence of such symptoms and either the worsening of depression and/or the emergence of suicidal impulses has not been established, there is concern that such symptoms may represent precursors to emerging suicidality.

Consideration should be given to changing the therapeutic regimen, including possibly discontinuing the medication, in patients whose depression is persistently worse, or who are experiencing emergent suicidality or symptoms that might be precursors to worsening depression or suicidality, especially if these symptoms are severe, abrupt in onset, or warrance that of the continuity proportion symptoms.

were not part of the patient's presenting symptoms.

If the decision has been made to discontinue treatment, medication should be tapered, as rapidly as is feasible, but with recognition that abrupt discontinuation can be associated with certain symptoms [see Warnings and Precautions, Discontinuation of Treatment with Cymbalta].

Families and caregivers of patients being treated with antidepressants for major depressive disorder or other indications, both psychiatric and nonpsychiatric, should be alerted about the need to monitor patients for the emergence of agitation, irritability, unusual changes in behavior, and the other symptoms described above, as well as the emergence of suicidality, and to report such symptoms immediately to health emproviders. Such monitoring should include daily observation by families and caregivers. Prescriptions for Cymbalta should be written for the smallest quantity of capsules consistent with good patient management, in order to reduce the risk of overdose.

Screening Patients for Bipolar Disorder—A major depressive episode may be the initial presentation of bipolar disorder. It is generally believed (though not established in controlled trials) that treating such an episode with an antidepressant alone may increase the likelihood of precipitation of a mixed/manic episode in patients at risk for bipolar disorder. Whether any of the symptoms described above represent such a conversion is unknown. However, prior to initiating treatment with an antidepressant, patients with depressive symptoms should be adequately screened to determine if they are at risk for bipolar disorder; such screening should include a detailed psychiatric history, including a family history of suicide, bipolar disorder, and depression. It should be noted that Cymbalta (dulayetine) is not approved for use in treating bipolar depression.

(duloxetine) is not approved for use in treating bipolar depression. **Hepatotoxicity**—Cymbalta increases the risk of elevation of serum transaminase levels. Liver transaminase elevations resulted in the discontinuation of 0.3% (73/23,983) of Cymbalta-treated patients. In these patients, the median time to detection of the transaminase elevation was about two months. In placebo-controlled trials in discontinuity of Cymbalta-treated patients are the upper limit of normal occurred in 1.1% (75/6871) of Cymbalta-treated patients compared to 0.3% (13/5036) of placebo-treated patients. In placebo-controlled studies using a fixed-dose design, there was evidence of a dose-response relationship for ALT and AST elevation of >3 times the upper limit of normal and >5 times the upper limit of normal, respectively. Postmarketing reports have described cases of hepatitis with abdominal pain, hepatomegaly and elevation of transaminase levels to more than twenty times the upper limit of normal with or without jaundice, reflecting a mixed or hepatocellular pattern of liver injury. Cases of cholestatic jaundice with minimal elevation of transaminase levels have also been reported.

The combination of transaminase elevations and elevated bilirubin, without evidence of obstruction, is generally recognized as an important predictor of severe liver injury. In clinical trials, three Cymbalta patients had elevations of transaminases and bilirubin, but also had elevation of alkaline phosphatase, suggesting an obstructive process; in these patients, there was evidence of heavy alcohol use and this may have contributed to the abnormalities seen. Two placebo-treated patients also had transaminase elevations with elevated bilirubin. Postmarketing reports indicate that elevated transaminases, bilirubin and alkaline phosphatase have occurred in patients with chronic liver disease or cirrhosis. Because it is possible that duloxetine and alcohol may interact to cause liver injury or that duloxetine may aggravate pre-existing liver disease, Cymbalta should ordinarily not be prescribed to patients with substantial alcohol use or evidence of chronic liver disease.

Orthostatic Hypotension and Syncope—Orthostatic hypotension and syncope have been reported with therapeutic doses of duloxetine. Syncope and orthostatic hypotension tend to occur within the first week of therapy but can occur at any time during duloxetine treatment, particularly after dose increases. The risk of blood pressure decreases may be greater in patients taking concomitant medications that induce orthostatic hypotension (such as antihypertensives) or are potent CYP1A2 inhibitors [see Warnings and Precautions] and Drug Interactions] and in patients taking duloxetine at doses above 60 mg daily. Consideration should be given to discontinuing duloxetine in patients who experience symptomatic orthostatic hypotension and/or syncope during duloxetine therapy.

Serotonin Syndrome—The development of a potentially life-threatening serotonin syndrome may occur with SNRIs and SSRIs, including Cymbalta treatment, particularly

Serotonin Syndrome—The development of a potentially life-threatening serotonin syndrome may occur with SNRIs and SSRIs, including Cymbalta treatment, particularly with concomitant use of serotonergic drugs (including triptans) and with drugs which impair metabolism of serotonin (including MAOIs). Serotonin syndrome symptoms may include mental status changes (e.g., agitation, hallucinations, coma), autonomic instability (e.g., tachycardia, labile blood pressure, hyperthermia), neuromuscular aberrations (e.g., hyperreflexia, incoordination) and/or gastrointestinal symptoms (e.g., nausea, vomiting, diarrhea).

The concomitant use of Cymbalta with MAOIs intended to treat depression is contraindicated [see Contraindications].

If concomitant treatment of Cymbalta with a 5-hydroxytryptamine receptor agonist (triptan) is clinically warranted, careful observation of the patient is advised, particularly during treatment initiation and dose increases [see Drug Interactions].

during treatment initiation and dose increases [see Drug Interactions].

The concomitant use of Cymbalta with serotonin precursors (such as tryptophan) is not recommended [see Drug Interactions].

Abnormal Bleeding—SSRIs and SNRIs, including duloxetine, may increase the risk of bleeding events. Concomitant use of aspirin, nonsteroidal anti-inflammatory drugs, warfarin, and other anti-coagulants may add to this risk. Case reports and epidemiological studies (case-control and cohort design) have demonstrated an association between use of drugs that interfere with serotonin reuptake and the occurrence of gastrointestinal bleeding. Bleeding events related to SSRIs and SNRIs use have ranged from ecchymoses, hematomas, epistaxis, and petechiae to life-threatening hemorrhages.

Patients should be cautioned about the risk of bleeding associated with the concomitant

use of duloxetine and NSAIDs, aspirin, or other drugs that affect coagulation.

Discontinuation of Treatment with Cymbalta—Discontinuation symptoms have been systematically evaluated in patients taking duloxetine. Following abrupt or tapered discontinuation in placebo-controlled clinical trials, the following symptoms occurred at a rate greater than or equal to 1% and at a significantly higher rate in duloxetine-treated patients compared to those discontinuing from placebo: dizziness, nausea, headache, fatigue, paresthesia, vomiting, irritability, nightmares, insomnia, diarrhea, anxiety, hyperhidrosis and vertigo.

During marketing of other SSRIs and SNRIs (serotonin and norepinephrine reuptake inhibitors), there have been spontaneous reports of adverse events occurring upon discontinuation of these drugs, particularly when abrupt, including the following: dysphoric mood, irritability, agitation, dizziness, sensory disturbances (e.g., paresthesias such as electric shock sensations), anxiety, confusion, headache, lethargy, emotional lability, insomnia, hypomania, tinnitus, and seizures. Although these events are generally self-limiting, some have been reported to be severe.

Patients should be monitored for these symptoms when discontinuing treatment with Cymbalta. A gradual reduction in the dose rather than abrupt cessation is recommended whenever possible. If intolerable symptoms occur following a decrease in the dose or upon discontinuation of treatment, then resuming the previously prescribed dose may be considered. Subsequently, the physician may continue decreasing the dose but at a more gradual rate.

Activation of Mania/Hypomania---In placebo-controlled trials in patients with major depressive disorder, activation of mania or hypomania was reported in 0.1% (2/2327) of duloxetine-treated patients and 0.1% (1/1460) of placebo-treated patients. No activation of mania or hypomania was reported in DPNP or GAD placebo-controlled trials. Activation of mania or hypomania has been reported in a small proportion of patients with mood disorders who were treated with other marketed drugs effective in the treatment of major depressive disorder. As with these other agents, Cymbalta should be used cautiously in patients with a history of mania.

Seizures—Duloxetine has not been systematically evaluated in patients with a seizure disorder, and such patients were excluded from clinical studies. In placebo-controlled clinical trials, seizures/convulsions occurred in 0.04% (3/8504) of patients treated with duloxetine and 0.02% (1/6123) of patients treated with placebo. Cymbalta should be recently with a bright with a bright with the property of perfect property of the pro prescribed with care in patients with a history of a seizure disorder.

Effect on Blood Pressure—In clinical trials across indications, relative to placebo, duloxetine treatment was associated with mean increases of up to 2.1 mm Hg in systolic blood pressure and up to 2.3 mm Hg in diastolic blood pressure. There was no significant difference in the frequency of sustained (3 consecutive visits) elevated blood pressure. In a clinical pharmacology study designed to evaluate the effects of duloxetine on various parameters, including blood pressure at supratherapeutic doses with an accelerated dose parameters, because a videoco of increases in pusion blood pressure at doses with 200 mg. BID. At the highest 200 mg BID dose, the increase in mean pulse rate was 5.0 to 6.8 beats and increases in mean plood pressure at doses up to 200 mg BID. At the highest 200 mg BID dose, the increase in mean pulse rate was 5.0 to 6.8 beats and increases in mean plood pressure were 4.7 to 6.8 mm Hg (systolic) and 4.5 to 7 mm Hg (diastolic) up to 12 hours after dosing.

Blood pressure should be measured prior to initiating treatment and periodically measured throughout treatment [see Adverse Reactions, Vital Sign Changes].

Clinically Important Drug Interactions—Both CYP1A2 and CYP2D6 are responsible for duloxetine metabolism.

Potential for Other Drugs to Affect Cymbalta—CYP1A2 Inhibitors—Co-administration Cymbalta with potent CYP1A2 inhibitors should be avoided [see Drug Interactions]. CYP2D6 Inhibitors—Because CYP2D6 is involved in duloxetine metabolism, concomitant

use of duloxetine with potent inhibitors of CYP2D6 would be expected to, and does, result in higher concentrations (on average of 60%) of duloxetine [see Drug Interactions]

Potential for Cymbalta to Affect Other Drugs—Drugs Metabolized by CYP2D6—Co-administration of Cymbalta with drugs that are extensively metabolized by CYP2D6 and that have a narrow therapeutic index, including certain antidepressants (tricyclic and that have a harrow interapeutic most, intolling certain antidepressants (thyselessants (thyselessants) thought antidepressants [TCAs], such as nortriptyline, amitriptyline, and impramine), phenothiazines and Type 1C antiarrhythmics (e.g., propafenone, flecainide), should be approached with caution. Plasma TCA concentrations may need to be monitored and the dose of the TCA may need to be reduced if a TCA is co-administered with Cymbalta. Because of the risk of serious ventricular arrhythmias and sudden death potentially associated with elevated plasma levels of thioridazine, Cymbalta and thioridazine should not be co-administered [see

Other Clinically Important Drug Interactions—Alcohol—Use of Cymbalta concomitantly with heavy alcohol intake may be associated with severe liver injury. For this reason, Cymbalta should ordinarily not be prescribed for patients with substantial alcohol use [see

Warnings and Precautions and Drug Interactions].

CNS Acting Drugs—Given the primary CNS effects of Cymbalta, it should be used with caution when it is taken in combination with or substituted for other centrally acting drugs, including those with a similar mechanism of action [see Warnings and Precautions and Drug Interactions)

Hyponatremia—Hyponatremia may occur as a result of treatment with SSRIs and SNRIs, including Cymbalta. In many cases, this hyponatremia appears to be the result of the syndrome of inappropriate antidiuretic hormone secretion (SIADH). Cases with serum sodium lower than 110 mmol/L have been reported and appeared to be reversible when Cymbalta was discontinued. Elderly patients may be at greater risk of developing hyponatremia with SSRIs and SNRIs. Also, patients taking diuretics or who are otherwise volume depleted may be at greater risk [see Use in Specific Populations]. Discontinuation of Cymbalta should be considered in patients with symptomatic hyponatremia and appropriate medical intervention should be instituted.

PV 5907 AMP

Use in Patients with Concomitant Illness—Clinical experience with Cymbalta in patients with concomitant systemic illnesses is limited. There is no information on the effect that alterations in gastric motility may have on the stability of Cymbalta's enteric coating. In extremely acidic conditions, Cymbalta, unprotected by the enteric coating, may undergo hydrolysis to form naphthol. Caution is advised in using Cymbalta in patients with conditions that may slow gastric emptying (e.g., some diabetics).

Cymbalta has not been systematically evaluated in patients with a recent history of propagation infections or unstable consequently active the consequently infections or unstable consequently.

myocardial infarction or unstable coronary artery disease. Patients with these diagnoses were generally excluded from clinical studies during the product's premarketing testing.

Hepatic Insufficiency—Cymbalta should ordinarily not be used in patients with hepatic insufficiency [see Warnings and Precautions and Use in Specific Populations].

Severe Renal Impairment-Cymbalta should ordinarily not be used in patients with end-stage renal disease or severe renal impairment (creatinine clearance <30 mL/min). Increased plasma concentration of duloxetine, and especially of its metabolites, occur in

patients with end-stage renal disease (requiring dialysis) [see Use in Specific Populations].

Controlled Narrow-Angle Glaucoma—In clinical trials, Cymbalta was associated with an increased risk of mydriasis; therefore, it should be used cautiously in patients with

controlled narrow-angle glaucoma [see Contraindications].

Glycemic Control in Patients with Diabetes—As observed in DPNP trials, Cymbalta treatment worsens glycemic control in some patients with diabetes. In three clinical trials of Cymbalta for the management of neuropathic pain associated with diabetic peripheral neuropathy, the mean duration of diabetes was approximately 12 years, the mean baseline fasting blood glucose was 176 mg/dL, and the mean baseline hemoglobin A<sub>1c</sub> (HbA<sub>1c</sub>) was 7.8%. In the 12-week acute treatment phase of these studies, Cymbalta  $A_{15}$  (nDA<sub>15</sub>) was 7.5%. In the 12-week about treatment phase of these studies, symbols was associated with a small increase in mean fasting blood glucose as compared to placebo. In the extension phase of these studies, which lasted up to 52 weeks, mean fasting blood glucose increased by 12 mg/dL in the Cymbalta group and decreased by 11.5 mg/dL in the routine care group. HbA<sub>15</sub> increased by 0.5% in the Cymbalta and by 0.2% in the routine care groups

Urinary Hesitation and Retention—Cymbalta is in a class of drugs known to affect urethral resistance. If symptoms of urinary hesitation develop during treatment with Cymbalta, consideration should be given to the possibility that they might be drug-related.

In post marketing experience, cases of urinary retention have been observed. In some instances of urinary retention associated with duloxetine use, hospitalization and/or catheterization has been needed.

Laboratory Tests—No specific laboratory tests are recommended.

ADVERSE REACTIONS: Clinical Trial Data Sources—The data described below reflect exposure to duloxetine in placebo-controlled trials for MDD (N=2327), DPNP (N=568) and GAD (N=668). The population studied was 17 to 89 years of age; 64.8%, 38.7%, and 64.7% female; and 85.5%, 77.6%, and 84.6% Caucasian for MDD, DPNP, and GAD, respectively. Most patients received doses of a total of 60 to 120 mg per day.

The stated frequencies of adverse reactions represent the proportion of individuals who experienced, at least once, a treatment-emergent adverse reaction of the type listed. A reaction was considered treatment-emergent if it occurred for the first time or worsened while receiving therapy following baseline evaluation. Reactions reported during the studies were not necessarily caused by the therapy, and the frequencies do not reflect investigator impression (assessment) of causality.

Because clinical trials are conducted under widely varying conditions, adverse reaction

rates observed in the clinical trials of a drug cannot be directly compared to rates in the clinical trials of another drug and may not reflect the rates observed in practice.

Adverse Reactions Reported as Reasons for Discontinuation of Treatment in Placebo-Controlled Trials—Major Depressive Disorder—Approximately 9% (209/2327) of the patients who received duloxetine in placebo-controlled trials for MDD discontinued treatment due to an adverse reaction, compared with 4.7% (68/1460) of the patients receiving placebo. Nausea (duloxetine 1.3%, placebo 0.5%) was the only common adverse reaction reported as a reason for discontinuation and considered to be drug-related (i.e., discontinuation occurring in at least 1% of the duloxetine-treated patients and at a rate of at least twice that of placebo).

<u>Diabetic Peripheral Neuropathic Pain</u>—Approximately 14.3% (81/568) of the patients who received duloxetine in placebo-controlled trials for DPNP discontinued treatment due to an adverse reaction, compared with 7.2% (16/223) for placebo. Common adverse reactions reported as a reason for discontinuation and considered to be drug-related (as defined above) were nausea (duloxetine 3.5%, placebo 0.4%), dizziness (duloxetine 1.6%, placebo 0.4%), somnolence (duloxetine 1.6%, placebo 0.0%), and fatigue (duloxetine 1.1%, placeho 0.0%)

Generalized Anxiety Disorder—Approximately 15.3% (102/668) of the patients who received duloxetine in placebo-controlled trials for GAD discontinued treatment due to an adverse reaction, compared with 4.0% (20/495) for placebo. Common adverse reactions reported as a reason for discontinuation and considered to be drug-related (as defined above) included nausea (duloxetine 3.7%, placebo 0.2%), vomiting (duloxetine 1.3%, placebo 0.0%), and dizziness (duloxetine 1.0%, placebo 0.2%).

Adverse Reactions Occurring at an Incidence of 5% or More Among Duloxetine-Adverse Reactions Occurring at an Incidence of 5% or More Among DuloxetineTreated Patients in Placebo-Controlled Trials—The incidence of treatment-emergent 
adverse reactions in placebo-controlled trials (N=3563 Cymbalta; N=2178 placebo) for 
approved indications that occurred in 5% or more of patients treated with duloxetine and 
with an incidence greater than placebo were: nausea, dry mouth, diarrhea, dizziness\*, 
insomnia (includes middle insomnia, early morning awakening, and initial insomnia), fatigue\* 
(includes astheria), somnolence\* (includes hypersomnia and sedation), constipation\*, 
decreased appetite\* (includes anorexia), and hyperhidrosis. \*Events for which there wand 
a significant dose-dependent relationship in fixed-dose studies excluding three MDD a significant dose-dependent relationship in fixed-dose studies, excluding three MDD studies which did not have a placebo lead-in period or dose titration.

The most commonly observed adverse reactions in duloxetine-treated patients (incidence of 5% or greater and at least twice the incidence in placebo patients) were nausea, dry mouth, somnolence, constipation, decreased appetite, and hyperhidrosis.

Adverse Reactions Occurring at an Incidence of 2% or More Among Duloxetine-Treated Patients in Placebo-Controlled Trials—Pooled MDD and GAD Trials full PI gives the incidence of treatment-emergent adverse reactions in MDD and GAD placebo-controlled trials (N=2995 Cymbalta; N=1955 placebo) for approved indications that

occurred in 2% or more of patients treated with duloxetine and with an incidence greater than placebo were: <u>Cardiac Disorders</u>—palpitations; <u>Eye Disorders</u>—vision blurred; <u>Gastrointestinal Disorders</u>—nausea, dry mouth, diarrhea, constipation\*, abdominal pain (includes abdominal pain upper, abdominal pain lower, abdominal tenderness, abdominal discomfort, and gastrointestinal pain), vomiting; General Disorders and Administration Site Conditions—fatigue (includes asthenia); Investigations—weight decreased\* Metabolism and Nutrition Disorders—decreased appetite (includes anorexia); Nervous System Disorders—dizziness, somnolence (includes hypersomnia and sedation), tremor; Psychiatric Disorders—insomnia (includes middle insomnia, early morning awakening and initial insomnia), agitation (includes feeling jittery, nervousness, restlessness, tension, and psychomotor agitation), anxiety, decreased libido (includes loss of libido), orgasm abnormal (includes anorgasmia), abnormal dreams (includes nightmare); Reproductive System and Breast Disorders—erectile dysfunction, ejaculation delayed, ejaculation disorder (includes ejaculation failure and ejaculation dysfunction); Respiratory, Thoracic, and Mediastinal Disorders—yawning; Skin and Subcutaneous Tissue Disorders—hyperhidrosis; Vascular Disorders—hot flush. \*Events for which there was a significant dose-dependent relationship in fixed-dose studies, excluding three MDD studies which did not have a placebo lead-in period or dose titration.

The most commonly observed adverse reactions in duloxetine-treated MDD/GAD patients (incidence of 5% or greater and at least twice the incidence in placebo patients) were nausea, dry mouth, constipation, somnolence, decreased appetite, and hyperhidrosis.

Diabetic Peripheral Neuropathic Pain-Treatment-emergent adverse events that occurred in 2% or more of patients treated with Cymbalta in the premarketing acute phase of DPN placebo-controlled trials (N=225 Cymbalta 60 mg BID; N=228 Cymbalta 60 mg QD; N=115 Cymbalta 20 mg QD; N=223 placebo) with an incidence greater than placebo were: Gastrointestinal Disorders—nausea, constipation, diarrhea, dry mouth, vomiting, dyspepsia, loose stools; General Disorders and Administration Site Conditions—fatigue, asthenia, pyrexia; Infections and Infestations—nasopharyngitis; Metabolism and Nutrition Disorders—decreased appetite, anorexia; Musculoskeletal and Metabolism and Nutrition Disorders—decreased appetite, anorexia, <u>Muscunsarietal and Connective Tissue Disorders</u>—muscle cramp, myalgia; <u>Nervous System Disorders—somnolence</u>, headache, dizziness, tremor; <u>Psychiatric Disorders—insomnia; Renal and Urinary Disorders—pollakiuria; Reproductive System and Breast Disorders—erectile dysfunction; <u>Respiratory. Thoracic and Mediastinal Disorders—cough</u>, pharyngolaryngeal pain; <u>Skin and Subcutaneous Tissue Disorders—hyperhidrosis.</u>

The following events were reported by at least 2% of patients treated with Cymbalta for</u>

The following events were reported by at least 2% of patients treated with Cymbalta for DPN and had an incidence ≤ placebo: edema peripheral, influenza, upper respiratory tract

infection, back pain, arthralgia, pain in extremity, and pruritus.

The most commonly observed adverse events in Cymbalta-treated DPN patients (incidence ≥5% and at least twice the incidence in placebo patients) were: nausea; somnolence; dizziness; constipation; dry mouth; hyperhidrosis; decreased appetite; and asthenia.

Effects on Male and Female Sexual Function—Changes in sexual desire, sexual performance and sexual satisfaction often occur as manifestations of psychiatric disorders or diabetes, but they may also be a consequence of pharmacologic treatment. Because adverse sexual reactions are presumed to be voluntarily underreported, the Arizona Sexual Experience Scale (ASEX), a validated measure designed to identify sexual side effects, was used prospectively in 4 MDD placebo-controlled trials. In these trials, patients treated with Cymbalta experienced significantly more sexual dysfunction, as measured by the total score on the ASEX, than did patients treated with placebo. Gender analysis showed that this difference occurred only in males. Males treated with Cymbalta experienced more difficulty with ability to reach orgasm (ASEX Item 4) than males treated with placebo. Females did not experience more sexual dysfunction on Cymbalta than on placebo as measured by ASEX total score. Physicians should routinely inquire about possible sexual side effects. See Table 5 in full PI for specific ASEX results.

Vital Sign Changes—In clinical trials across indications, relative to placebo, duloxetine treatment was associated with mean increases of up to 2.1 mm Hg in systolic blood pressure and up to 2.3 mm Hg in diastolic blood pressure. There was no significant difference in the frequency of sustained (3 consecutive visits) elevated blood pressure [see Warnings and Precautions].

Duloxetine treatment, for up to 13-weeks in placebo-controlled trials typically caused a small increase in heart rate compared to placebo of up to 3 beats per minute

Weight Changes—In placebo-controlled clinical trials, MDD and GAD patients treated with Cymbalta for up to 10-weeks experienced a mean weight loss of approximately 0.5 kg, compared with a mean weight gain of approximately 0.2 kg in placebo-treated patients. In DPN placebo-controlled clinical trials, patients treated with Cymbalta for up to 13-weeks experienced a mean weight loss of approximately 1.1 kg, compared with a mean weight gain of approximately 0.2 kg in placebo-treated patients.

Laboratory Changes-Cymbalta treatment in placebo-controlled clinical trials, was associated with small mean increases from baseline to endpoint in ALT, AST, CPK, and alkaline phosphatase; infrequent, modest, transient, abnormal values were observed for these analytes in Cymbalta-treated patients when compared with placebo-treated patients

[see Warnings and Precautions].

Electrocardiogram Changes—Electrocardiograms were obtained from duloxetinetreated patients and placebo-treated patients in clinical trials lasting up to 13-weeks. No clinically significant differences were observed for QTc, QT, PR, and QRS intervals between duloxetine-treated and placebo-treated patients. There were no differences in clinically meaningful QTcF elevations between duloxetine and placebo. In a positive-controlled study in healthy volunteers using duloxetine up to 200 mg BID, no prolongation of the corrected QT interval was observed.

Other Adverse Reactions Observed During the Premarketing and Postmarketing Clinical Trial Evaluation of Duloxetine—Following is a list of treatment-emergent adverse reactions reported by patients treated with duloxetine in clinical trials. In clinical trials of all indications, 23,983 patients were treated with duloxetine. Of these, 6,702 took duloxetine for at least 6 months, and 3,006 for at least one year. The following listing is not intended to include reactions (1) already listed in previous tables or elsewhere in labeling, (2) for which a drug cause was remote, (3) which were so general as to be uninformative, (4) which were not considered to have significant clinical implications, or (5) which occurred at a rate equal to or less than placebo.

Reactions are categorized by body system according to the following definitions: frequent adverse reactions are those occurring in at least 1/100 patients; infrequent adverse reactions are those occurring in 1/100 to 1/1000 patients; rare reactions are those occurring in fewer than 1/1000 patients. <u>Cardiac Disorders</u>—<u>Frequent:</u> <u>Applications</u>; <u>Infrequent:</u> myocardial infarction and tachycardia; <u>Ear and Labyrinth Disorders</u>—<u>Frequent:</u> vertigo; <u>Infrequent:</u> ear pain and tinnitus; <u>Endocrine Disorders</u>—<u>Infrequent:</u> Hypothyroidism; <u>Eye Disorders</u>—<u>Frequent:</u> vision blurred; <u>Infrequent:</u> diplopia and visual disturbance; <u>Costs interediated Disorders</u>—<u>Frequent:</u> the literature of the lateral properties of the lateral properties of the lateral properties. Gastrointestinal Disorders-Frequent: flatulence; Infrequent: eructation, gastritis, halitosis, and stomatitis; Rare: gastric ulcer, hematochezia, and melena; General Disorders and Administration Site Conditions-Frequent: chills/rigors; Infrequent: feeling abnormal, feeling hot and/or cold, malaise, and thirst, Rare: gait disturbance; Infections and Infestations—Infrequent: gastroenteritis and laryngitis; Investigations—Frequent: weight increased; Infrequent: blood cholesterol increased; Metabolism and Nutrition Disorders—Infrequent: dehydration and hyperlipidemia; Rare: dyslipidemia; Musculoskeletal and Consortius Tipus Disorders—Frequent: musculoskeletal and properties of the proper Connective Tissue Disorders—Frequent: musculoskeletal pain; Infrequent: muscle tightness and muscle twitching; Nervous System Disorders—Frequent: dysgeusia, lethargy, and parasthesia/hypoesthesia; Infrequent: disturbance in attention, dyskinesia, myoclonus, and poor quality sleep; Rare: dysarthria; Psychiatric Disorders—Frequent: abnormal dreams and sleep disorder; Infrequent: apathy, bruxism, disorientation/confusional state, irritability, mood swings, and suicide attempt; Rare: completed suicide; Renal and Urinary Disorders--Infrequent: dysuria, micturition urgency, nocturia, polyuria, and urine odor abnormal; Reproductive System and Breast Disorders-Frequent: anorgasmia/orgasm abnormal; Infrequent: menopausal symptoms, and sexual dysfunction; Respiratory. <u>Thoracic and Mediastinal Disorders—Frequent:</u> yawning; Infrequent: throat tightness; Skin and Subcutaneous Tissue Disorders—Infrequent: cold sweat, dermatitis contact, erythema, increased tendency to bruise, night sweats, and photosensitivity reaction; Rare: ecchymosis; Vascular Disorders—Frequent: hot flush; Infrequent: flushing, orthostatic hypotension, and peripheral coldness.

Postmarketing Spontaneous Reports—The following adverse reactions have been identified during postapproval use of Cymbalta. Because these reactions are reported voluntarily from a population of uncertain size, it is not always possible to reliably estimate their frequency or establish a causal relationship to drug exposure.

Adverse reactions reported since market introduction that were temporally related to duloxetine therapy and not mentioned elsewhere in labeling include: anaphylactic reaction, aggression and anger (particularly early in treatment or after treatment discontinuation), angioneurotic edema, erythema multiforme, extrapyramidal disorder, glaucoma, hallucinations, hyperglycemia, hypersensitivity, hypertensive crisis, muscle spasm, rash, supraventricular arrhythmia, tinnitus (upon treatment discontinuation), trismus, and urticaria.

Serious skin reactions including Stevens-Johnson Syndrome that have required drug

discontinuation and/or hospitalization have been reported with duloxetine.

DRUG INTERACTIONS: Both CYP1A2 and CYP2D6 are responsible for duloxetine metabolism. Inhibitors of CYP1A2—When duloxetine 60 mg was co-administered with fluvoxamine 100 mg, a potent CYP1A2 inhibitor, to male subjects (n=14) duloxetine AUC was increased approximately 6-fold, the C<sub>max</sub> was increased about 2.5-fold, and duloxetine t<sub>1/2</sub> was increased approximately 3-fold. Other drugs that inhibit CYP1A2 metabolism include cimetidine and quinolone antimicrobials such as ciprofloxacin and enoxacin [see Warnings and Precautions].

Inhibitors of CYP2D6—Concomitant use of duloxetine (40 mg QD) with paroxetine

(20 mg QD) increased the concentration of duloxetine AUC by about 60%, and greater degrees of inhibition are expected with higher doses of paroxetine. Similar effects would be expected with other potent CYP2D6 inhibitors (e.g., fluoxetine, quinidine) [see

Warnings and Precautions

Cymbalta® (duloxetine hydrochloride)

Dual Inhibition of CYP1A2 and CYP2D6—Concomitant administration of duloxetine 40 mg BID with fluvoxamine 100 mg, a potent CYP1A2 inhibitor, to CYP2D6 poor metabolizer subjects (n=14) resulted in a 6-fold increase in duloxetine AUC and C<sub>max</sub>.

Drugs that Interfere with Hemostasis (e.g., NSAIDs, Aspirin, and Warfarin) Serotonin release by platelets plays an important role in hemostasis. Epidemiological studies of the case-control and cohort design that have demonstrated an association between use of psychotropic drugs that interfere with serotonin reuptake and the occurrence of upper gastrointestinal bleeding. These studies have also shown that concurrent use of an NSAID or aspirin may potentiate this risk of bleeding. Altered anticoagulant effects, including increased bleeding, have been reported when SSRIs or SNRIs are coadministered with warfarin. Patients receiving warfarin therapy should be carefully monitored when duloxetine is initiated or discontinued [see Warnings and Precautions]

Lorazepam—Under steady-state conditions for duloxetine (60 mg Q 12 hours) and lorazepam (2 mg Q 12 hours), the pharmacokinetics of duloxetine were not affected by co-administration.

**Temazepam**—Under steady-state conditions for duloxetine (20 mg qhs) and temazepam (30 mg qhs), the pharmacokinetics of duloxetine were not affected by co-administration.

Drugs that Affect Gastric Acidity—Cymbalta has an enteric coating that resists dissolution until reaching a segment of the gastrointestinal tract where the pH exceeds 5.5. In extremely acidic conditions, Cymbalta, unprotected by the enteric coating, may undergo hydrolysis to form naphthol. Caution is advised in using Cymbalta in patients with conditions that may slow gastric emptying (e.g., some diabetics). Drugs that raise the gastrointestinal pH may lead to an earlier release of duloxetine. However, co-administration of Cymbalta with aluminum- and magnesium-containing antacids (51 mEq) or Cymbalta with famotidine, had no significant effect on the rate or extent of duloxetine absorption after administration of a 40-mg oral dose. It is unknown whether the concomitant administration of proton pump inhibitors affects duloxetine absorption [see Warnings and Precautions].

Drugs Metabolized by CYP1A2—In vitro drug interaction studies demonstrate that duloxetine does not induce CYP1A2 activity. Therefore, an increase in the metabolism of CYP1A2 substrates (e.g., theophylline, caffeine) resulting from induction is not anticipated, although clinical studies of induction have not been performed. Duloxetine is an inhibitor of the CYP1A2 isoform in in vitro studies, and in two clinical studies the average (90% confidence interval) increase in theophylline AUC was 7% (1%-15%) and 20% 13%-27%) when co-administered with duloxetine (60 mg BID).

Drugs Metabolized by CYP2D6—Duloxetine is a moderate inhibitor of CYP2D6. When duloxetine was administered (at a dose of 60 mg BID) in conjunction with a single 50-mg dose of desipramine, a CYP2D6 substrate, the AUC of desipramine increased 3-fold [see Warnings and Precautions)

Drugs Metabolized by CYP2C9—Duloxetine does not inhibit the in vitro enzyme activity of CYP2C9. Inhibition of the metabolism of CYP2C9 substrates is therefore not anticipated, although clinical studies have not been performed.

Drugs Metabolized by CYP3A—Results of in vitro studies demonstrate that duloxetine does not inhibit or induce CYP3A activity. Therefore, an increase or decrease in the metabolism of CYP3A substrates (e.g., oral contraceptives and other steroidal agents) resulting from induction or inhibition is not anticipated, although clinical studies have not

**Drugs Metabolized by CYP2C19**—Results of *in vitro* studies demonstrate that duloxetine does not inhibit CYP2C19 activity at therapeutic concentrations. Inhibition of the metabolism of CYP2C19 substrates is therefore not anticipated, although clinical studies have not been performed.

Monoamine Oxidase Inhibitors—Switching Patients to or from a Monoamine Oxidase Inhibitor-At least 14 days should elapse between discontinuation of an MAOI and initiation of therapy with Cymbalta. In addition, at least 5 days should be allowed after stopping Cymbalta before starting an MAOI [see Contraindications and Warnings and Precautions]

Serotonergic Drugs—Based on the mechanism of action of SNRIs and SSRIs, including Cymbalta, and the potential for serotonin syndrome, caution is advised when Cymbalta is co-administered with other drugs that may affect the serotonergic neurotransmitter systems, such as triptans, linezolid (an antibiotic which is a reversible non-selective MAOI), lithium, tramadol, or St. John's Wort. The concomitant use of Cymbalta with other SSRIs, SNRIs or tryptophan is not recommended [see Warnings and Precautions].

Triptans—There have been rare postmarketing reports of serotonin syndrome with use of an SSRI and a triptan. If concomitant treatment of Cymbalta with a triptan is clinically warranted, careful observation of the patient is advised, particularly during treatment initiation and dose increases [see Warnings and Precautions]

Alcohol-When Cymbalta and ethanol were administered several hours apart so that peak concentrations of each would coincide, Cymbalta did not increase the impairment of mental and motor skills caused by alcohol.

In the Cymbalta clinical trials database, three Cymbalta-treated patients had liver injury as manifested by ALT and total bilirubin elevations, with evidence of obstruction. Substantial intercurrent ethanol use was present in each of these cases, and this may have contributed to the abnormalities seen [see Warnings and Precautions].

CNS Drugs—[see Warnings and Precautions].

Drugs Highly Bound to Plasma Protein—Because duloxetine is highly bound to plasma protein, administration of Cymbalta to a patient taking another drug that is highly protein bound may cause increased free concentrations of the other drug, potentially resulting in adverse reactions.

**USE IN SPECIFIC POPULATIONS: Pregnancy**—<u>Teratogenic Effects, Pregnancy Category C</u>—In animal reproduction studies, duloxetine has been shown to have adverse effects on embryo/fetal and postnatal development.

When duloxetine was administered orally to pregnant rats and rabbits during the period of organogenesis, there was no evidence of teratogenicity at doses up to 45 mg/kg/day (7 times the maximum recommended human dose [MRHD, 60 mg/day] and 4 times the human dose of 120 mg/day on a mg/m² basis, in rat; 15 times the MRHD and 7 times the human dose of 120 mg/day on a mg/m<sup>2</sup> basis in rabbit). However, fetal weights were decreased at this dose, with a no-effect dose of 10 mg/kg/day (2 times the MRHD and =1 times the human dose of 120 mg/day on a mg/m² basis in rat; 3 times the MRHD and 2 times the human dose of 120 mg/day on a mg/m² basis in rabbits).

When duloxetine was administered orally to pregnant rats throughout gestation and lactation, the survival of pups to 1 day postpartum and pup body weights at birth and during the lactation period were decreased at a dose of 30 mg/kg/day (5 times the MRHD and 2 times the human dose of 120 mg/day on a mg/m² basis); the no-effect dose was 10 mg/kg/day. Furthermore, behaviors consistent with increased reactivity, such as increased startle response to noise and decreased habituation of locomotor activity, were observed in pups following maternal exposure to 30 mg/kg/day. Post-weaning growth and reproductive performance of the progeny were not affected adversely by maternal duloxetine treatment.

There are no adequate and well-controlled studies in pregnant women; therefore, duloxetine should be used during pregnancy only if the potential benefit justifies the potential risk to the fetus.

Nonteratogenic Effects—Neonates exposed to SSRIs or serotonin and norepinephrine reuptake inhibitors (SNRIs), late in the third trimester have developed complications Nonteratogenic Effectsrequiring prolonged hospitalization, respiratory support, and tube feeding. Such complications can arise immediately upon delivery. Reported clinical findings have included respiratory distress, cyanosis, apnea, seizures, temperature instability, feeding difficulty, vomiting, hypoglycemia, hypotonia, hypertonia, hyperreflexia, tremor, jitteriness, irritability, and constant crying. These features are consistent with either a direct toxic effect of SSRIs and SNRIs or, possibly, a drug discontinuation syndrome. It should be noted that, in some cases, the clinical picture is consistent with serotonin syndrome *[see Warnings*] and Precautions)

When treating pregnant women with Cymbalta during the third trimester, the physician should carefully consider the potential risks and benefits of treatment. The physician may consider tapering Cymbalta in the third trimester.

Labor and Delivery-The effect of duloxetine on labor and delivery in humans is unknown. Duloxetine should be used during labor and delivery only if the potential benefit justifies the potential risk to the fetus.

Nursing Mothers-Duloxetine is excreted into the milk of lactating women. The estimated daily infant dose on a mg/kg basis is approximately 0.14% of the maternal dose. Because the safety of duloxetine in infants is not known, nursing while on Cymbalta is not recommended. However, if the physician determines that the benefit of duloxetine

PV 5907 AMP

therapy for the mother outweighs any potential risk to the infant, no dosage adjustment is required as lactation did not influence duloxetine pharmacokinetics.

Pediatric Use—Safety and effectiveness in the pediatric population have not been established [see Boxed Warning and Warnings and Precautions]. Anyone considering the

use of Cymbalta in a child or adolescent must balance the potential risks with the clinical need.

Geriatric Use—Of the 2418 patients in premarketing clinical studies of Cymbalta for MDD, 5.9% (143) were 65 years of age or over. Of the 1074 patients in the DPNP premarketing studies, 33% (357) were 65 years of age or over. Premarketing clinical studies of GAD did not include sufficient numbers of subjects age 65 or over to determine whether they respond differently from younger subjects. In the MDD and DPNP studies, no overall differences in safety or effectiveness were observed between these subjects and younger subjects, and other reported clinical experience has not identified differences in responses between the elderly and younger patients, but greater sensitivity of some older individuals cannot be ruled out. SSRIs and SNRIs, including Cymbalta have been associated with cases of clinically significant hyponatremia in elderly patients, who may be at greater risk for this adverse event [see Warnings and Precautions].

Gender—Duloxetine's half-life is similar in men and women. Dosage adjustment based

on gender is not necessary.

Smoking Status—Duloxetine bioavailability (AUC) appears to be reduced by about one-third in smokers. Dosage modifications are not recommended for smokers.

Race—No specific pharmacokinetic study was conducted to investigate the effects of race. Hepatic Insufficiency—[see Warnings and Precautions].
Severe Renal Impairment—[see Warnings and Precautions].

DRUG ABUSE AND DEPENDENCE: Abuse-In animal studies, duloxetine did not demonstrate barbiturate-like (depressant) abuse potential.

While Cymbalta has not been systematically studied in humans for its potential for abuse, there was no indication of drug-seeking behavior in the clinical trials. However, it is not possible to predict on the basis of premarketing experience the extent to which a CNS active drug will be misused, diverted, and/or abused once marketed. Consequently, physicians should carefully evaluate patients for a history of drug abuse and follow such patients closely, observing them for signs of misuse or abuse of Cymbalta (e.g., development of tolerance, incrementation of dose, drug-seeking behavior).

Dependence—In drug dependence studies, duloxetine did not demonstrate dependenceproducing potential in rats.

OVERDOSAGE: Signs and Symptoms—In postmarketing experience, fatal outcomes have been reported for acute overdoses, primarily with mixed overdoses, but also with duloxetine only, at doses as low as 1000 mg. Signs and symptoms of overdose (duloxetine alone or with mixed drugs) included somnolence, coma, serotonin syndrome, seizures,

syncope, tachycardia, hypotension, hypertension, and vomiting.

Management of Overdose—There is no specific antidote to Cymbalta, but if serotonin syndrome ensues, specific treatment (such as with cyproheptadine and/or temperature control) may be considered. In case of acute overdose, treatment should consist of those general measures employed in the management of overdose with any drug.

NONCLINICAL TOXICOLOGY: Carcinogenesis, Mutagenesis, and Impairment of Fertility— Carcinogenesis—Duloxetine was administered in the diet to mice and rats for 2 years.

In female mice receiving duloxetine at 140 mg/kg/day (11 times the maximum recommended human dose [MRHD, 60 mg/day] and 6 times the human dose of 120 mg/day on a mg/m² basis), there was an increased incidence of hepatocellular adenomas and carcinomas. The no-effect dose was 50 mg/kg/day (4 times the MRHD and 2 times the human dose of 120 mg/day on a mg/m² basis). Tumor incidence was not increased in male mice receiving duloxetine at doses up to 100 mg/kg/day (8 times the MRHD and 4 times the human dose of 120 mg/day on a mg/m² basis). In rats, dietary doses of duloxetine up to 27 mg/kg/day in females (4 times the MRHD and 4 ti

and 2 times the human dose of 120 mg/day on a mg/m<sup>2</sup> basis) and up to 36 mg/kg/day in males (6 times the MRHD and 3 times the human dose of 120 mg/day on a mg/m<sup>2</sup> basis) did not increase the incidence of tumors.

Mutagenesis—Duloxetine was not mutagenic in the in vitro bacterial reverse mutation assay (Ames test) and was not clastogenic in an in vivo chromosomal aberration test in mouse bone marrow cells. Additionally, duloxetine was not genotoxic in an *in vitro* mammalian forward gene mutation assay in mouse lymphoma cells or in an *in vitro* unscheduled DNA synthesis (UDS) assay in primary rat hepatocytes, and did not induce sister chromatid exchange in Chinese hamster bone marrow in vivo.

Impairment of Fertility—Duloxetine administered orally to either male or female rats prior to and throughout mating at doses up to 45 mg/kg/day (7 times the maximum recommended human dose of 60 mg/day and 4 times the human dose of 120 mg/day on a mg/m2 basis) did not alter mating or fertility.

PATIENT COUNSELING INFORMATION: See FDA-approved Medication Guide and Patient Counseling Information section of full PL

Literature revised December 13, 2007 PV 5907 AMP

PRINTED IN USA

Eli Lilly and Company Indianapolis, IN 46285, USA

www.Cymbalta.com

Copyright @ 2007, Eli Lilly and Company. All rights reserved.

Cymbalta® (duloxetine hydrochloride)

## REDEFINING 24/7 ACCESS TO CLINICAL CONTENT

Revisit CNS Spectrums' Enhanced Web Portal...

www.cnsspectrums.com





#### \*Click on the PsychCast™ button at www.cnsspectrums.com

CNS-Based Podcast Programming from the Publishers of Primary Psychiatry, CNS Spectrums, and Psychiatry Weekly

CNS Spectrums' Web portal is now better than ever — a one-stop source providing the following integrated services based on input from you... our readers:

- Most-Read Articles automatically tabulated
- Quick Links to Clinical Review Articles, Columns, News, & Educational Reviews
- New Dynamic Pop-Up Article Images
- Keyword or Disease State-Based **Article Search**
- eSubmissions & eReprints
- Integrated Customer-Service Tools

- eLearning via Enduring Materials & Monthly CME Section
- And a host of additional services and features... including simple hyperlink access to MBL's other CNS sources: www.primarypsychiatry.com and www.psychiatryweekly.com

To learn more, please visit www.cnsspectrums.com or www.mblcommunications.com





A Global Commitment to Advancing CNS Science, Clinical Practice, and Evidence-Based Medicine

#### **EDITORS**

Eric Hollander, MD Mount Sinai School of Medicine New York, NY

#### INTERNATIONAL EDITOR

Joseph Zohar, MD Chaim Sheba Medical Center Tel-Hashomer, Israel

### **ASSOCIATE INTERNATIONAL EDITORS**

Donatella Marazziti, MD University of Pisa Pisa, Italy

#### MID-ATLANTIC

Dan J. Stein, MD, PhD University of Cape Town Cape Town, South Africa

#### ASIA

Shigeto Yamawaki, MD, PhD Hiroshima University School of Medicine Hiroshima, Japan

#### CONTRIBUTING WRITERS

Susan C. Bolge, PhD Carlo G. Carandang, MD Jon E. Grant, MD, JD Christopher A. Kenedi, MD Mario F. Mendez, MD, PhD Alen J. Salerian, MD

#### FIELD EDITOR

Michael Trimble, MD, FRCP, FRPsych

#### **COLUMNISTS**

Stephen M. Stahl, MD, PhD Dan J. Stein, MD, PhD

#### MEDICAL REVIEWER

David L. Ginsberg, MD

#### **CME COURSE DIRECTOR**

Eric Hollander, MD

#### SUPPLEMENT EDITOR

#### **NEUROLOGISTS**

Mitchell F. Brin, MD University of California, Irvine Irvine, CÁ

Jeffrey L. Cummings, MD University of California, Los Angeles Los Angeles, CA

**EDITORIAL ADVISORY BOARD** 

Jerome Engel, Jr., MD, PhD University of California, Los Angeles Los Angeles, CA

Mark S. George, MD Medical University of South Carolina Charleston, SC

Richard B. Lipton, MD Albert Einstein College of Medicine Bronx, NY

C. Warren Olanow, MD, FRCPC Mount Sinai School of Medicine New York, NY

Steven George Pavlakis, MD Maimonides Medical Center Brooklyn, NY

Stephen D. Silberstein, MD, FACP Thomas Jefferson University Philadelphia, PA

Michael Trimble, MD, FRCP, FRPsych National Hospital for Neurology and Neurosurgery London, United Kingdom

#### **PSYCHIATRISTS**

Dennis S. Charney, MD Mount Sinai School of Medicine New York, NY

Dwight L. Evans, MD University of Pennsylvania Philadelphia, PA

Siegfried Kasper, MD University of Vienna Vienna, Austria

Martin B. Keller, MD Brown Medical School Providence, RI

Lorrin M. Koran, MD Stanford University School of Medicine Stanford, CA

Yves Lecrubier, MD Hôpital de la Salpêtrière Paris, France

Herbert Y. Meltzer, MD Vanderbilt University Medical Center

Nashville, TN

Stuart A. Montgomery, MD St. Mary's Hospital Medical School London, United Kingdom

Charles B. Nemeroff, MD, PhD Emory University School of Medicine Atlanta, GA

Humberto Nicolini, MD, PhD National Mexican Institute of Psychiatry

Mexico City, Mexico Stefano Pallanti, MD, PhD University of Florence Florence, Italy

Katharine Phillips, MD Brown Medical School Providence, RI

Harold A. Pincus, MD Columbia University New York, NY

Scott L. Rauch, MD Massachusetts General Hospital Charlestown, MA

Alan F. Schatzberg, MD Stanford University School of Medicine Stanford, CA

Thomas E. Schlaepfer, MD University of Bonn Bonn, Germany

Stephen M. Stahl, MD, PhD University of California, San Diego La Jolla, CA

Norman Sussman, MD New York University Medical School New York, NY

Michael E. Thase, MD University of Pennsylvania School of Medicine Philadelphia, PA

Madhukar H. Trivedi, MD University of Texas Southwestern Medical Center Dallas, TX

Karen Dineen Wagner, MD, PhD The University of Texas Medical Branch Galveston, TX

Herman G.M. Westenberg, MD University Hospital Utrecht Utrecht, The Netherlands Stuart C. Yudofsky, MD Baylor College of Medicine

#### **PUBLICATION STAFF**

#### **CEO & PUBLISHER**

Darren L. Brodeur

#### VP, MANAGING EDITOR

Christopher Naccari

#### VP, SENIOR EDITOR

Deborah Hughes

#### VP, BUSINESS DEVELOPMENT

Michael J. Stevinson

#### VP, HUMAN RESOURCES

Kimberly A. Brodeur

#### SENIOR GLOBAL ACCOUNT DIRECTOR Richard Ehrlich

#### SENIOR ACCOUNT DIRECTOR

Michelle Rushi

#### **ACCOUNT MANAGER**

#### SENIOR EDITORS

Peter Cook—Psychiatry Weekly José Ralat—CNS Spectrums

#### SENIOR ASSOCIATE EDITOR

Dena Croog—Primary Psychiatry

#### **ASSOCIATE EDITOR**

Lonnie Stoltzfoos—Psychiatry Weekly

#### **ASSISTANT EDITORS**

Carlos Perkins, Jr Rebecca Zerzan

#### SENIOR ACQUISITIONS EDITOR

Lisa Arrington

#### **ACQUISITIONS EDITOR**

#### Virginia Jackson

**EDITORIAL INTERNS** Jaime Cunningham

#### Michelisa Lanche

#### **CME DEVELOPMENT MANAGER** Shelley Wond

ASSISTANT—ENDURING MATERIALS

#### Sonny Santana ART DIRECTOR

Derek Oscarson

#### GRAPHIC DESIGNER

Michael J. Vodilko

Houston, TX

#### **CHIEF FINANCIAL OFFICER** John Spano

#### **STAFF ACCOUNTANT**

#### **ACCOUNTING INTERN**

Stephanie Spano

#### **SALES & EVENT COORDINATOR**

Kimberly Schneide

#### OFFICE MANAGER

Ronald Means

#### **RECEPTIONISTS**

Lauren Webb

#### INFORMATION TECHNOLOGY

Clint Bagwell Consulting Leah Kozak

**WEB INTERN** 

#### **CORPORATION COUNSEL**

Lawrence Ross, Esq. Bressler, Amery, and Ross



Publishers of



**CNS SPECTRUMS** 







# DID SHE TELL YOU ABOUT HER POOR METABOLISM?

### **AmpliChip CYP450 Test**

The first FDA-cleared test that reliably detects variations in the CYP2D6 and CYP2C19 genes with greater than 99% accuracy for detection and genotype call rate.<sup>1</sup>

With the AmpliChip CYP450 Test results, you may achieve improved patient outcomes by using your patients' metabolic profiles as a guide to medication and dosing.

For more information, visit www.amplichip.us.

1. AmpliChip CYP450 Test Package Insert as of 03/20/2007

AMPLICHIP is a trademark of Roche. ©2007 Roche Diagnostics.
All rights reserved. 472-39211-0108

AMPLI@HIP

# CNS SPECTRUMS°

The International Journal of Neuropsychiatric Medicine

#### **EDITOR'S LETTER**

# 183 "Functional" and "Organic": It is Getting Harder to Tell the Difference

Eric Hollander, MD, *Mount Sinai* School of *Medicine* 

#### **ORIGINAL RESEARCH**

# 216 Characteristics and Symptomatology of Patients Diagnosed with Unipolar Depression at Risk for Undiagnosed Bipolar Disorder: A Bipolar Survey

Susan C. Bolge, PhD, Consumer Health Sciences; Thomas Thompson, MD, Eric Bourne, MS, and Kevin Nanry, BS, GlaxoSmithKline

# 235 Gender-related Differences in Individuals Seeking Treatment for Kleptomania

Jon E. Grant, MD, JD, *University of Minnesota Medical School*; and Marc N. Potenza, MD, PhD, *Yale University School of Medicine* 

#### **REVIEW ARTICLE**

# 227 Cooling Core Body Temperature May Slow Down Neurodegeneration

Alen J. Salerian, MD, Washington Center for Psychiatry; and Nansen G. Saleri, PhD, Quantum Reservoir Impact

#### **CASE REPORTS**

#### 202 The Spectrum of Recurrent Thoughts and Behaviors in Frontotemporal Dementia

Mario F. Mendez, MD, PhD, and Jill S. Shapira, RN, PhD, *University of California–Los Angeles* 

# 209 Delirium and Isolated Angiitis of the Central Nervous System: A Case Report and Review

Carlo G. Carandang, MD, and Allison L. Grant, MSc, *Dalhousie University Faculty of Medicine* 

# 230 Comorbid HIV Encephalopathy and Cocaine Use as a Risk Factor for New-onset Seizure Disorders

Christopher A. Kenedi, MD, MPH, Karen E. Joynt, MD, and Harold W. Goforth, MD, *Duke University Medical Center* 

CNS Spectrums (ISSN 1092-8529) is published monthly by MBL Communications. Inc. 333 Hudson Street. 7th Floor, New York, NY 10013.

One-year subscription rates: domestic \$120; foreign \$195; in-training \$85. For subscriptions: Tel: 212-328-0800; Fax: 212-328-0600; Web: www.cns-spectrums.com. Single issues: \$15 – e-mail ks@mblcommunications.com

Subscribers: send address changes to CNS Spectrums c/o MMS, Inc., 185 Hansen Court, Suite 110, Wood Dale, IL 60191-1150.

Opinions and views expressed by authors are their own and do not necessarily reflect the views of the publisher, MBL Communications, Inc., CNS Spectrums, LLC, or the editorial advisory board.

Advertisements in CNS Spectrums are accepted on the basis of adherence to ethical medical standards, but acceptance does not imply endorsement by CNS Spectrums or the publisher.

CNS Spectrums is a registered trademark of CNS Spectrums, LLC, New York, NY. Permission to reproduce articles in whole or part must be obtained in writing from the publisher.

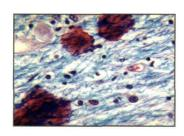


BPA member.

Copyright © 2008 by MBL Communications, Inc. All rights reserved. Printed in the United States.

## Alzheimer's Disease Summit

Translating Research Advances Into Clinical Practice





### SAVE THE DATE:

Saturday, May 3, 2008 • The Park Hyatt • Washington, DC 8:00 a.m. - 7:00 p.m.

### PROGRAM CHAIRS:

JEFFREY L. CUMMINGS, MD, AND PIERRE N. TARIOT, MD

#### **EDUCATIONAL SESSIONS INCLUDE:**

- ADVANCES IN CLINICAL ASSESSMENT
- Advances in Neuroimaging AND BIOMARKERS
- CURRENT ALZHEIMER THERAPY: BEST PRACTICES
- The Future of Alzheimer THERAPEUTICS
- Panel Discussion including Russell Katz, MD, Director of NEUROLOGY PRODUCTS, FDA



6.5 CME AMA PRA Category 1 Credits<sup>TM</sup> Available



Jointly sponsored by Mount Sinai School of Medicine and MBL Communications

For complete ADS program and registration information, please visit www.adsummit2008.com

For questions regarding the ADS, please e-mail sw@mblcommunications.com





A GLOBAL COMMITMENT TO ADVANCING CNS SCIENCE, CLINICAL PRACTICE, AND EVIDENCE-BASED MEDICINE

The International Journal of Neuropsychiatric Medicine

#### COMMUNIQUE

185 rTMS in Headache Prophylaxis: When Case Reports Hide Our Ignorance

## CLINICAL UPDATES IN NEUROPSYCHIATRY

# 190 News From the Field of Neuroscience

- Childhood Infections Associated with Risk of Schizophrenia
- FDA Warns Antiepileptic Drugs May Increase Risk of Suicide
- Decreased Folate Levels in Blood May Help Determine Incident Dementia in Geriatric Patients
- Activin Found to be a Key Regulator in Anxiety-like Behavior

# PEARLS IN CLINICAL NEUROSCIENCE

195 Emotional Regulation: Implications for the Psychobiology of Psychotherapy

Dan J. Stein, MD, PhD, University of Cape Town

## CONTINUING MEDICAL EDUCATION

Read the three CME-designated articles and complete the CME posttest to receive a maximum of 3 AMA PRA Category 1 Credits<sup>TM</sup>. Also available online: www.cnsspectrums.com.

## EXPERT PANEL SUPPLEMENT


Next Steps in Alzheimer's Disease: Improvements in Diagnosis and Treatment

Stephen Salloway, MD, MS, Howard Feldman, MD, Nagaendran Kandiah, MBBS, and Steven DeKosky, MD

Founded in 1996, CNS Spectrums is indexed in the Index Medicus database and is available on MEDLINE under the citation CNS Spectr. CNS Spectrums is also the largest peer-reviewed, indexed neuropsychiatric journal in the United States.

For editorial inquiries, please fax us at 212-328-0600 or e-mail José Ralat at jrr@mblcommunications.com. For bulk reprint purchases, please contact Christopher Naccari at cdn@mblcommunications.com.

This month's issue of CNS Spectrums, as well as a host of educational resources, enduring materials, and archived issues, is available at **www.cnsspectrums.com**.



# We can't wait.

# Because I don't want to lose my son to the voices again.

The voices in his head are back. I can't bear to see him like this.

He was doing so well on his own. This will ruin everything. It could send him back to the hospital.

We're fighting to get things back under control. But we need help now.



For resources to help you help your patients with schizophrenia, visit www.ToolsForTheFight.com





## Increased Mortality in Elderly Patients with Dementia-Related Psychosis

Elderly patients with dementia-related psychosis treated with atypical antipsychotic drugs are at an increased risk of death compared to placebo. Analyses of seventeen placebo-controlled trials (modal duration of 10 weeks) in these patients revealed a risk of death in the drug-treated patients of between 1.6 to 1.7 times that seen in placebo-treated patients. Over the course of a typical 10-week controlled trial, the rate of death in drug-treated patients was about 4.5%, compared to a rate of about 2.6% in the placebo group. Although the causes of death were varied, most of the deaths appeared to be either cardiovascular (eg, heart failure, sudden death) or infectious (eg, pneumonia) in nature. ZYPREXA is not approved for the treatment of elderly patients with dementia-related psychosis.

Cerebrovascular adverse events (CVAE), including stroke, in elderly patients with dementia—Cerebrovascular adverse events (eg, stroke, transient ischemic attack), including fatalities, were reported in patients in trials of ZYPREXA in elderly patients with dementia-related psychosis. In placebo-controlled trials, there was a significantly higher incidence of CVAE in patients treated with ZYPREXA compared to patients treated with placebo. ZYPREXA is not approved for the treatment of patients with dementia-related psychosis.

Hyperglycemia—Hyperglycemia, in some cases associated with ketoacidosis, coma, or death, has been reported in patients treated with atypical antipsychotics including olanzapine. While relative risk estimates are inconsistent, the association between atypical antipsychotics and increases in glucose levels appears to fall on a continuum and olanzapine appears to have a greater association than some other atypical antipsychotics. Physicians should consider the risks and benefits when prescribing olanzapine to patients with an established diagnosis of diabetes mellitus, or having borderline increased blood glucose level. Patients taking olanzapine should be monitored regularly for worsening of glucose control. Persons with risk factors for diabetes who are starting on atypical antipsychotics should undergo baseline and periodic fasting blood glucose testing. Patients who develop symptoms of hyperglycemia during treatment should undergo fasting blood glucose testing.

**Hyperlipidemia**—Undesirable alterations in lipids have been observed with olanzapine use. Clinical monitoring, including baseline and follow-up lipid evaluations in patients using olanzapine, is advised. Significant, and sometimes very high, elevations in triglyceride levels have been observed with olanzapine use. Modest mean increases in total cholesterol have also been seen with olanzapine use.

**Weight gain**—Potential consequences of weight gain should be considered prior to starting olanzapine. Patients receiving olanzapine should receive regular monitoring of weight.

Neuroleptic malignant syndrome (NMS)—As with all antipsychotic medications, a rare and potentially fatal condition known as NMS has been reported with olanzapine. If signs and symptoms appear, immediate discontinuation is recommended. Clinical manifestations of NMS are hyperpyrexia, muscle rigidity, altered mental status and evidence of autonomic instability (irregular pulse or blood pressure, tachycardia, diaphoresis and cardiac dysrhythmia). Additional signs may include elevated creatinine phosphokinase, myoglobinuria (rhabdomyolysis), and acute renal failure.

**Tardive dyskinesia (TD)**—As with all antipsychotic medications, prescribing should be consistent with the need to minimize the risk of TD. The risk of developing TD and the likelihood that it will become irreversible are believed to increase as the duration of treatment and the total cumulative dose of antipsychotic increase. The syndrome may remit, partially or completely, if antipsychotic treatment is withdrawn.

**Other potentially serious adverse events** include orthostatic hypotension, seizures, hyperprolactinemia, transaminase elevations, and dysphagia.

**The safety and efficacy** of ZYPREXA have not been established in patients under the age of 18 years.

**Medication dispensing and prescribing errors** have occurred between ZYPREXA® (olanzapine) and Zyrtec® (cetirizine HCl). These errors could result in unnecessary adverse events or potential relapse in patients suffering from schizophrenia or bipolar disorder. To reduce the potential for dispensing errors, please write ZYPREXA clearly.

The most common treatment-emergent adverse event associated with ZYPREXA (vs placebo) in 6-week acute-phase schizophrenia trials was somnolence (26% vs 15%). Other common events were dizziness (11% vs 4%), weight gain (6% vs 1%), personality disorder (COSTART term for nonaggressive objectionable behavior; 8% vs 4%), constipation (9% vs 3%), akathisia (5% vs 1%), and postural hypotension (5% vs 2%).

The most common treatment-emergent adverse event associated with ZYPREXA (vs placebo) in 3- and 4-week bipolar mania trials was somnolence (35% vs 13%). Other common events were dry mouth (22% vs 7%), dizziness (18% vs 6%), asthenia (15% vs 6%), constipation (11% vs 5%), dyspepsia (11% vs 5%), increased appetite (6% vs 3%), and tremor (6% vs 3%).

#### For complete safety profile, see the full Prescribing Information.

ZYPREXA is a registered trademark of Eli Lilly and Company. Zyrtec is a registered trademark of UCB, SA.

OL49244 1207 @2007, ELI LILLY AND COMPANY. ALL RIGHTS RESERVED.



#### **ZYPREXA®** (Olanzapine Tablets) ZYPREXA® ZYDIS® (Olanzapine Orally Disintegrating Tablets) ZYPREXA® IntraMuscular (Olanzapine for Injection)

Brief Summary: Please consult package insert for complete prescribing information.

WARNING
Increased Mortality in Elderly Patients with Dementia-Related Psychosis —Elderly patients with dementia-related psychosis treated with atypical antipsychotic drugs are at an increased risk of death compared to placebo. Analyses of seventeen placebo-controlled trials (modal duration of 10 weeks) in these patients revealed a risk of death in the drug-treated patients of between 1.6 to 1.7 times that seen in placebo-treated patients. Over the course of a typical 10-week controlled trial, the rate of death in drug-treated patients was about 4.5%, compared to a rate of about 2.6% in the placebo group. Although the causes of death were varied, most of the deaths appeared to be either cardiovascular (e.g., heart failure, sudden death) or infectious (e.g., pneumonia) in nature. ZYPREXA is not approved for the treatment of patients with dementia-related psychosis.

INDICATIONS AND USAGE: ZYPREXA and ZYPREXA Zydis are indicated for short- and long-term treatment of schizophrenia, for acute manic and mixed episodes of bipolar I disorder, and for maintenance treatment in bipolar disorder. The use of ZYPREXA for extended periods should be periodically re-evaluated as to the long-term usefulness of the drug for the individual patient. ZYPREXA IntraMuscular is indicated for treatment of agitation associated with schizophrenia and bipolar I mania.

CONTRAINDICATIONS: Known hypersensitivity to olanzapine.

WARNINGS: [ncreased Mortality in Elderly Patients with Dementia-Related Psychosis—Elderly patients with dementia-related psychosis treated with atypical antipsychotic drugs are at an increased risk of death compared to placebo. ZYPREXA is not approved for the treatment of patients with dementia-related psychosis (see BOX WARNING).

In placebo-controlled clinical trials of elderly patients with dementia-related psychosis, the incidence of death in olanzapine-treated patients (3.5%) was significantly greater than placebo-treated patients (1.5%). Cerebrovascular Adverse Events. Including Stroke, in Elderly Patients with Dementia—Cerebrovascular adverse events (e.g., stroke, transient ischemic attack), including fatalities, were reported in patients in trials of olanzapine in elderly patients with dementia-related psychosis. In placebo-controlled trials, there was a significantly tigher incidence of cerebrovascular adverse events in patients treated with olanzapine compared to patients treated with placebo. Olanzapine is not approved for the treatment of patients with dementia-related psychosis. Hyperglycemia—Hyperglycemia, in some cases associated with ketoacidosis, coma, or death, has been reported in patients treated with altypical antipsychotics including olanzapine. Assessment of the relationship

Hyperglycemia—Hyperglycemia, in some cases associated with ketoacidosis, coma, or death, has been reported in patients treated with atypical antipsychotics including olanzapine. Assessment of the relationship between atypical antipsychotic use and glucose abnormalities is complicated by the possibility of an increased background risk of diabetes in patients with schizophrenia and the increasing incidence of diabetes mellitus in the general population. While relative risk estimates are inconsistent, the association between atypical antipsychotics and increases in glucose levels appears to fall on a continuum and olanzapine appears to have a greater association than some other atypical antipsychotics. See the package insert for information on glycemic changes in adult and adolescent populations.

Physicians should consider the risks and benefits when prescribing olanzapine to patients with an established diagnosis of diabetes mellitus or having horderline increased blood plucose level (fasting 190-126 mg/d).

Physicians should consider the risks and benefits when prescribing olanzapine to patients with an established diagnosis of diabetes mellitus or having borderline increased blood glucose level (fasting 100-126 mg/dL, non-fasting 140-200 mg/dL). Patients taking olanzapine should be monitored regularly for worsening of glucose control. Patients with risk factors for diabetes who are starting treatment with atypicals should have fasting blood glucose (FBG) testing at baseline and periodically during treatment. Any patient treated with atypicals should be monitored for symptoms of hyperglycemia. Patients who develop symptoms of hyperglycemia during treatment with atypicals should undergo FBG testing.

Hyperlipidemia—Undesirable alterations in lipids have been observed with olanzapine use. Clinical monitoring, including baseline and follow-up lipid evaluations in patients using olanzapine, is advised. Significant, and sometimes very high (>500 mg/dL), elevations in triglyceride levels have been observed with olanzapine use. See the package insert for information on lipid changes in adult and adolescent populations.

Weight Gain—Potential consequences of weight gain should be considered prior to starting olanzapine. Patients receiving olanzapine should receive regular monitoring of weight. See the package insert for information

Weight Gain—Potential consequences of weight gain should be considered prior to starting olanzapine. Patients receiving olanzapine should receive regular monitoring of weight. See the package insert for information on weight change in adult and adolescent populations.

Neuroleptic Malignant Syndrome (NMS)—Potentially fatal NMS has been reported in association with administration of antipsychotic drugs, including olanzapine. See the package insert for information on management of NMS. Patients requiring antipsychotic drug treatment after recovery from NMS should be carefully monitored since recurrences have been reported.

Tardive Dyskinesia (TID—Potentially irreversible TD may develop in patients treated with antipsychotic drugs. Although the prevalence of TD appears to be highest among the elderly, especially elderly women, it is impossible to predict which patients are more likely to develop the syndrome. If signs and symptoms of TD appear, consider drug discontinuation.

PRECAUTIONS: Hemodynamic Effects—Olanzapine may induce orthostatic hypotension associated with dizziness; tachycardia; and in some patients, syncope. Hypotension, bradycardia with/without hypotension, tachycardia, and syncope were also reported during the clinical trials with intramuscular olanzapine for injection. Incidence of syncope was 0.6%, 1572500 with oral olanzapine in phase 2-3 trials and 0.3%, 27722 with himmuscular olanzapine for injection in clinical trials. Three normal volunteers in phase 1 studies with intramuscular olanzapine dependence of the phypotension, bradycardia, and sinus pauses of up to 6 seconds that spontaneously esolved (in 2 cases the events occurred on intramuscular olanzapine, and in 1 case, on oral olanzapine). The risk for this content is the properties of the 2 cases the events occurred on intramuscular olanzapine, and in 1 case, on oral olanzapine). The risk for this sequence of events may be greater in nonpsychiatric patients compared to psychiatric patients who are possibly more adapted to certain effects of psychotropic drugs. Patients should remain recumbent if drows yor dizzy after injection with intramuscular olanzapine for injection until examination has indicated they are not experiencing postural hypotension, bradycardia, and/or hypoventiation. Olanzapine should be used with particular caution in patients with known cardiovascular disease (history of myocardial infarction or ischemia, heart failure, or conduction abnormalities), cerebrovascular disease, and conditions which would prelispose patients to hypotension (dehydration, hypovolemia, and treatment with antihypertensive medications) where the occurrence of syncope, or hypotension and/or bradycardia might put them at increased medical risk. Caution is necessary in patients receiving treatment with other drugs having effects that can induce hypotension, bradycardia, respiratory or CNS depression (see Drug Interactions). Concomitant administration of intramuscular olanzapine and parenteral benzodiazepine has not been studied and is not recommended. If such combination treatment is considered careful evaluation of clinical status for excessive sedation and cardiorespiratory depression is recommended. Seizures—During premarketing testing, seizures occurred in 0.9% (22/2500) of olanzapine-treated patients, regardless of causality. Use cautiously in patients with a history of seizures or with conditions that potentially lower the seizure threshold.

Seizures—During premarketing testing, seizures occurred in 0.9% (22/2500) of olanzapine-treated patients, regardless of causality. Use cautiously in patients with a history of seizures or with conditions that potentially lower the seizure threshold.

Hyperprolactinemia—Like other drugs that antagonize dopamine D<sub>2</sub> receptors, olanzapine elevates prolactin levels: a modest elevation persists during chronic administration. Tissue culture experiments indicate that approximately one-third of human breast cancers are prolactin dependent in vitro. However, neither clinical nor epidemiologic studies have shown an association between chronic administration of this class of drugs and tumorigenesis in humans; the available evidence is inconclusive.

Transaminase Elevations—In placebo-controlled studies, clinically significant ALT (SGPT) elevations (28 times the upper limit of normal) were observed in 2% (67/243) of patients exposed to olanzapine compared to no (0/115) placebo patients. None of these patients experienced jaundice. Among about 2400 patients with baseline SGPT ≤90 IU/L, 2% (50/2381) had asymptomatic SGPT elevations to >200 IU/L. Most were transient changes that tended to normalize while olanzapine treatment was continued. Among 2500 patients in oral olanzapine trials, about 1% (23/2500) discontinued treatment was continued. Among 2500 patients in oral olanzapine trials, about 1% (23/2500) discontinued treatment was continued. Among 2500 patients in oral olanzapine trials, about 1% (23/2500) discontinued treatment due to transaminase increases. Rare postmarketing reports of hepatitis have been received. Very rare cases of cholestatic or mixed liver injury have also been reported in the postmarketing period. Exercise caution in patients who have signs and symptoms of hepatic impairment; preexisting conditions associated with limited hepatic functional reserve; or concomitant treatment with potentially hepatotoxic drugs (see Laboratory Tests, below).

Potential for Cognitive and Motor Impairment—Somnolence was

ZYPREXA\* (Olanzapine Tablets) ZYPREXA\* ZYDIS\* (Olanzapine Orally Disintegrating Tablets) ZYPREXA\* IntraMuscular (Olanzapine for Injection)

PV 5199 AME

Suicide—The possibility of a suicide attempt is inherent in schizophrenia and in bipolar disorder, and close

Suicide—The possibility of a suicide attempt is inherent in schizophrenia and in bipolar disorder, and close supervision of high-risk patients should accompany drug therapy. Prescriptions for olanzapine should be written for the smallest quantity of tablets consistent with good patient management.

<u>Use in Patients with Concomitant llinesses</u>—Olanzapine should be used with caution in patients with clinically significant prostatic hypertrophy, narrow angle glaucoma, or a history of paralytic lieus. In 5 placebo-controlled studies in elderly patients with dementia-related psychosis (n=1184), these treatment-emergent adverse events were reported with olanzapine at an incidence of ≥2% and significantly greater than with placebo: falls, somnolence, peripheral edema, abnormal gait, urinary incontinence, lethargy, increased weight, asthenia, pyrexia, pneumonia, dry mouth, visual hallucinations. Discontinuation due to adverse events was significantly greater with olanzapine tan placebo (13% vs 7%). Elderly patients with dementia-related psychosis treated with olanzapine are at an increased risk of death compared to placebo. Olanzapine is not approved for treatment of patients with dementia-related psychosis. If the prescriber elects to treat this patient population, vigilance should be exercised (see BOX WARNING and WARNINGS).

Because of the risk of orthostatic hypotension with olanzapine, use caution in cardiac patients (see Hermodynamic Effects).

Because of the ISBN DISTRIBUTION WITH Commandation, and Commandation and Commandation of Patients—Patients should be advised of the potential risk of hyperglycemia-related adverse events and monitored regularly for worsening of glucose control. Patients should be counseled that olanzapine is associated with weight gain and should have their weight monitored regularly. See the package insert for additional information to discuss with patients taking olanzapine.

Laboratory Tests—Periodic assessment of transaminases is recommended in patients with significant henatic disease

**Drug Interactions**—Use caution when ofanzapine is taken in combination with other centrally acting drugs

Drug Interactions—Use caution when ofanzapine is taken in combination with other centrally acting drugs and alcohol. Olanzapine may enhance the effects of certain antihypertensive agents. Olanzapine may antagonite the effects of levodopa and dopamine agonists. Agents that induce CYP1A2 or glucuronyl transferase enzymes (e.g., omeprazole, rifampin) may cause an increase in olanzapine clearance. Inhibitors of CYP1A2 could potentially inhibit olanzapine clearance. Although olanzapine is metabolized by multiple enzyme systems, induction or inhibition of a single enzyme may appreciably alter olanzapine clearance. A dosage adjustment may need to be considered with specific drugs.

Activated charcoal (1 p) reduced the Cmax and AUC of oral olanzapine by about 66%. Single doses of cimetidine (800 mg) or aluminum- and magnesium-containing antacids did not affect the oral bioavailability of olanzapine. Carbamazepine (200 mg bid) causes an approximately 50% increase in the clearance of olanzapine ethanol (45 mg/70 kg single dose) nor warfarin (20 mg single dose) had an effect on olanzapine pharmacokinetics. Fluoxetine at 60 mg (single or multiple doses) causes a small increase in the charance of olanzapine and a small decrease in olanzapine clearance; however, the impact of this factor is small in companison to the overall variability between individuals, and dose modification is not routinely recommended fluoxoamine decreases the clearance of olanzapine clearance; however, the impact of this factor is small in companison to the overall variability between individuals, and dose modification is not routinely recommended fluoxoamine decreases the clearance of olanzapine should be considered in patients receiving fluoxoamine concomitantly. In vitro data suggest that a clinically significant pharmacokinetic interaction between clanzapine and valproate is unlikely.

Olanzapine is unlikely to cause clinically important drug interactions mediated by the enzymes CYP1A2,

interaction between olarizapine and valproate is unlikely.

Olarizapine is unlikely to cause clinically important drug interactions mediated by the enzymes CPYP1C, CYP2C9, CYP2C19, CYP2C9, and CYP3A. Single doses of olarizapine did not affect the pharmacokinetics of impramine/designamine or warfarin. Multiple doses of olarizapine did not influence the kinetics of diazepam/ N-desmethyldiazepam, lithium, ethanol, or biperiden. However, coadministration of either diazepam or ethanol obtentiated the orthostatic hypotension observed with olarizapine. Multiple doses of olarizapine did not affect the pharmacokinetics of theophylline or its metabolites. Co-administration of intramuscular lorazepam and intramuscular olarizapine for injection added to the somnolence observed with either drug alone (see Hemodynamic Effects).

Carcinogenesis, Mutagenesis, Impairment of Fertility—The incidence of liver hemangiomas and hemangiosarcomas in temale mice was significantly increased in one carcinogenicity study at 2 times the maximum human daily oral dose (MHDOD) but not in another study at 2-5 times the MHDOD (mg/m² basis). In this study there was a high incidence of early mortalities in males in the 30/20 mg/kg/d group. The incidence of mammary gland adenomas and adenocarcinomas was significantly increased in temale mice and rats given olarizapine at 0.5 and 2 times the MHDOD respectively (mg/m² basis). In other studies, serum prolactic studies. The relevance for human risk of the finding of prolactin mediated endocrine tumors in rodents is unknown. No evidence of mutagenic potential for olarizapine has been found.

In rats, fertility (temales) and mating performance (males and females) were affected at doses 1.5-11 times

unknown. No evidence of mutagenic potential for olanzapine has been found.

In rats, lertility (females) and mating performance (males and females) were affected at doses 1.5-11 times the MHDOD (mg/m² basis). Diestrous was prolonged and estrous delayed at 0.6 times the MHDOD (mg/m² basis); therefore, clanzapine may produce a delay in ovulation.

<u>Pregnancy Category C</u>—There are no adequate and well-controlled studies in pregnant women. Olanzapine should be used in pregnancy only if the potential benefit justifies the potential risk to the fetus. **Labor and Delivery, Nursing Mothers**—Parturition in rats was not affected by clanzapine; its effect on labor and delivery in humans is unknown. In a study in lactating, healthy women, clanzapine was excreted in breast milk. Mean infant dose at steady state was estimated to be 1.8% of the maternal dose. It is recommended that women presigned calorapine should not breast-faed.

milk. Mean infant dose at steady state was estimated to be 1.8% of the maternal dose. It is recommended that women receiving olanzapine should not breast-feed.

Use in Pediatric and Geriatric Patients—The safety and efficacy of olanzapine have not been established in patients under the age of 18 years. In premarketing clinical trials in patients with schizophrenia, there was no indication of any different tolerability of olanzapine in the elderly compared to younger adult patients. Studies in elderly patients with dementia-related psychosis have suggested there may be a different tolerability profile in these patients. Eiderly patients with dementia-related psychosis treated with olanzapine are at an increased risk of death compared to placebo. Olanzapine is not approved for treatment of patients with dementia-related psychosis. If the prescriber elects to treat these patients, vigilance should be exercised. Consider a lower starting dose for any geriatric patient in the presence of factors that might decrease pharmacokinetic clearance or increase the pharmacodynamic response to olanzapine (see BOX WARNING, WARNINGS, and PRECAUTIONS).

ADVERSE REACTIONS: The following findings are based on a clinical trial database consisting of 8661 patients with approximately 4165 patient-years of exposure to oral olanzapine and 722 patients with exposure to intramuscular olanzapine for Injection, including patients with schizophrenia, bipolar mania, or Alzheimer's disease (oral olanzapine trials) and patients with aplatiation associated with schizophrenia, bipolar I disorder (manic or mixed episodes), or dementia (intramuscular olanzapine for injection trials). See the package insert for details on these trials. Certain portions of the discussion below relating to dose-dependent adverse events, vital sign changes weight gain, laboratory changes, and ECG changes are derived from studies in patients with schizophrenia and have not been duplicated for bipolar mania or agitation; however, this information is also generally applicable to bipolar mania and aditation.

not been duplicated for bipolar mania or agitation, however, this information is also generally applicable to bipolar mania and agitation.

Associated with Discontinuation—Overall there was no difference in discontinuations due to adverse events in placebo-controlled oral olanzapine trials (olanzapine vs placebo: schizophrenia, 5% vs 6%; bipolar mania monotherapy, 2% vs 2%; bipolar mania cotherapy, 11% [olanzapine plus lithium or valproate] vs 2% [lithium or valproate] vs 2% placebo-controlled intramuscular olanzapine for injection trials (olanzapine for injection, 0.4%; placebo 0%). Discontinuations in oral schizophrenia trials due to increases in SGPT were considered to be drug related (olanzapine 2% vs placebo 0%; see PRECAUTIONS).

Commonly Observed Adverse Events—In 6-week, placebo-controlled, premarketing schizophrenia trials, the most common treatment-emergent adverse events associated with oral olanzapine (incidence ≥5% and olanzapine incidence at least twice that for placebo) were: postural hypotension, constipation, weight gain, dizziness, personality disorder (COSTART term for nonaggressive objectionable behavior), and akathisia. 3- and 4-week placebo-controlled bipolar mania monotherapy trials, the most common treatment-emergent adverse events associated with oral olanzapine were: asthenia, dry mouth, constipation, dyspepsia, increased appetite, somnolence, dizziness, and tremor. In short-term bipolar mania combination therapy trials, the most common treatment-emergent adverse events observed with olanzapine plus lithium or valproate were dry

appettle, somolence, dizziness, and tremor. In short-term bipolar mania combination therapy trials, the most common treatment-emergent adverse events observed with olanzapine plus lithium or valproate were divount, weight gain, increased appettle, Guizines, back pain, constipation, speech disorder, increased salivation, amnesia, and paresthesia. In 24-hour placebo-controlled trials of intramuscular olanzapine for injection for agitation associated with schizophrenia or bipolar mania, somnolence was the one adverse event observed at an incidence of ≥5% and at least twice that for placebo (olanzapine for injection 6%, placebo 3%).

Adverse Events with an Incidence ≥2% in Oral Monotherapy Trials—The following treatment-emergent events were reported at an incidence ≥2% with oral olanzapine (obses ≥2.5 mg/d), and at a greater incidence with olanzapine than with placebo in short-term placebo-controlled trials (olanzapine N=532, placebo N=294): Body as a Whole—accidental injury, asthenia, fever, back pain, chest pain, Cardiovascular—postund pypotension, tachycardia, hypertension; Digestive—dry mouth, constipation, dyspepsia, vomitting, increased appetite; Hemic and Lymphatic—ecchymosis; Metabolic and Nutritional—weight gain, peripheral edema; Musculoskelatal—extremity pain (other than joint), joint pain, Hervous System—somnolenci, insomnia, dizziness, abnormal gait, tremor, akathisia, hypertonia, articulation impairment; Respiratory—rhinitis, cough increased, pharyngitis; Special Senses—amblyopia; Urugenital—urinary incontinence, urinary tract infection.

Adverse Events with an Incidence ≥2% with oral olanzapine (doses ≥5 mg/d) plus lithium or valproate (N=29), and at a greater incidence than with placebo plus lithium or valproate (N=115) in short-term placebo-controlled

trials: Body as a Whole—asthenia, back pain, accidental injury, chest pain; Cardiovascular—hypertension; Digestive—dry mouth, increased appetite, thirst, constipation, increased salivation; Metabolic and Nutritional—weight gain, peripheral edema, edema; Nervous System—somnolence, tremor, depression, dizziness, speech disorder, amnesia, paresthesia, apathy, confusion, euphonia, incoordination; Respiratory—pharyngitis, dyspnea; Skin and Appendages—sweating, acne, dry skin; Special Senses—amblyopia, abnormal vision; "Urgential—dysmenorrhea, vaginitis."
Adverse Events with a Incidence ≥ 1% in Intramuscular Trials—The following treatment-emergent adverse events were reported at an incidence of ≥1% with intramuscular olanzapine for injection 2.5-10 mg/injection) and at incidence presert than placebe, in short-term placebe-controlled trials in

adverse events were reported at an incidence of ≥1% with immanuscular olarizapine for injection (2.5-10 mg/injection) and at incidence greater than placebo in short-term, placebo-controlled trials in agitated patients with schizophrenia or bipolar mania: Body as a Whole—asthenia; Cardiovascular— hypotension, postural hypotension; Nervous System—somnolence, dizziness, tremor. Dose Dependency of Adverse Events in Short-Term, Placebo-Controlled Trials—Extrapyramidal Symptoms—In an acute-phase controlled clinical trial in schizophrenia, there was no significant difference in ratings scales incidence between any dose of oral olarazapine (5±2.5, 10±2.5, or 15±2.5 mg/d) and placebo for previseoperation (Singeo-Anne Scale table scene. 3) or exteribinic (Parea Antible) difference in ratings scales incidence between any dose of oral olarazinis (52.5, 10±2.5, or 15±2.5 mg/d) and placebo for parkinsonism (Simpson-Angus Scale total score >3) or akathisia (Barnes Akathisia global score ≥2). In the same trial, only akathisia events (spontaneously reported COSTART terms atathisia and hyperkinesia) showed a statistically significantly greater adverse events incidence with the 2 higher doses of olanzapine than with placebo. The incidence of patients reporting any extrapyramidal event was significantly greater than placebo only with the highest dose of oral olanzapine (15±2.5 mg/d). In controlled clinical trials of intramuscular olanzapine for injection, there were no statistically significant differences from placebo in occurrence of any treatment-emergent extrapyramidal symptoms, assessed by either rating scales incidence or spontaneously reported adverse events.

Other Adverse Events—Dose-relatedness of adverse events was assessed using data from this same clinical trial involving 3 fixed oral dosage ranges (5±2.5, 10±2.5, or 15±2.5 mg/d) compared with placebo. The following treatment-emergent events showed a statistically significant trend: asthenia, dry mouth, nausea, somnolence, tremor.

In an 8-week, randomized, double-blind study in patients with schizophrenia, schizophreniform disorder, or schizoaffective disorder comparing fixed doses of 10.20 and 40 model extensions.

asthenia, dry moutn, nausea, somnolence, tremor. In an 8-week, randomized, double-blind study in patients with schizophrenia, schizophreniform disorder, or schizoaffective disorder comparing fixed doses of 10, 20, and 40 mg/d, statistically significant differences were seen between doses for the following: baseline to endpoint weight gain, 10 vs 40 mg/d; incidence of treatment-emergent prolation elevations >24.2 ng/mL (female) or >18.77 ng/mL (male), 10 vs 40 mg/d and 20 vs 40 mg/d; fatigue, 10 vs 40 mg/d and 20 vs 40 mg/d; and dizziness, 20 vs 40 mg/d.

significant differences were seen between doses for the following: baseline to endpoint weight gain. Ov s 40 mg/d: incidence of treatment-emergent prolaction felevations - 24.2 g/ml. (female) or s18.77 ng/ml. (male). 10 vs 40 mg/d and 20 vs 40 mg/d; fatigue, 10 vs 40 mg/d and 20 vs 40 mg/d; and dizziness 20 vs 40 mg/d.

Mital Sign Changes—Oral olanzapine was associated with orthostatic hypotension and tachycardia in clinical trials. Intramuscular olanzapine for injection was associated with bradycardia, hypotension, and tachycardia in clinical trials (see PRECAUTIONS).

Laborator. Changes—Oranzapine is associated with asymptomatic increases in SGPT, SGOT, and GST and with increases in serum profactin and CPK (see PRECAUTIONS). Asymptomatic elevation of eosinophils was reported in 0.3% of olanzapine patients in premarketing trials. There was no indication of a risk of clinically significant neutropenia associated with olanzapine in the premarketing database.

EGG Changes—Analyses of pooled placebo-controlled trials revealed no statistically significant olanzapine/placebo differences in incidence of potentially important changes in EGG parameters, including 0T, OTc, and PR intervals. Olanzapine was associated with a mean increase in heart rate of 24 BPM compared to no changapine and placebo patients.

Other Adverse Events Observed During Clinical Trials—The following treatment-emergent events were reported with oral olanzapine at multiple doses 21 mg/d in clinical trials (8661 patients, 4165 patient-years of exposure). This list may not include events previously listed elsewhere in probability of being acutely life-threatening. Frequent events adornment and the probability of being acutely life-threatening. Frequent events adornment and probability of being acutely life-threatening. Frequent events adornment was abordant abscess, rectal hemorrhage, stomatitis, torgue edema, tooth caries, fare: dabetic acidosis, postionational injury, maiase, moniliasis, neck pain, neck rigidity, pelvic pain, photosensitivity reac

The following treatment-emergent events were reported with intramuscular olanzapine for injection at one or more doses ≥2.5 mg/injection in clinical trials (722 patients). This list may not include events previously listed elsewhere in labeling, those events for which a drug cause was remote, those terms which were so general as to be uninformative, and those events reported only once or twice which did not have a substantial probability of being acutely life-threatening. Body as a Whole—Frequent: injection site pain; Intrequent: abdominal pain, fever. Cardiovascular—Intrequent: AV block, heart block, syncope. Digestive—Infrequent: diarrhea, nausea. Hemic and Lymphatic—Infrequent: anemia. Metabolic and Nutritional—Intrequent: creatine phosphokinase increased, dehydration, hyperkalemia. Musculoskeleta—Infrequent: twitching. Nervous System—Intrequent: abnormal gait, akathisia, articulation impairment, contusion, emotional lability. Skin and Appendages—Infrequent sweating.

Postintroduction Reports—Reported since market introduction and temporally (not necessarily causally) related to olanzapine therapy: altergic reaction (e.g., anaphylactoid reaction, angioedema, puritus or uriciaria), diabetic coma, jaundice, neutropenia, pancreatitis, priapism, rhabdomyolysis, and venous thromboembolic events (including pulmonary embolism and deep venous thrombosis). Random cholesterol levels of ≥240 mg/dL and random triglyceride levels of ≥1000 mg/dL have been reported.

DRUG ABUSE AND DEPENDENCE: Olanzapine is not a controlled substance.

ZYPREXA is a registered trademark of Eli Lilty and Company. ZYDIS is a registered trademark of Catalent Pharma Solutions.

Literature revised October 1, 2007 PV 5199 AMP

PRINTED IN LISA

Lilly and Company Indianapolis, IN 46285, USA

www.ZYPREXA.com

Copyright @ 1997, 2007, Eli Lilly and Company. All rights reserved