Diversifying to Reduce Conservation Outcome Uncertainty in Multiple Environmental Objectives

Amy Ando, Aparna Howlader, and Mindy Mallory

In this paper we develop tools and intuition for portfolio optimization for multiple conservation objectives. We show it is more efficient to optimize a conservation portfolio for multiple goods jointly, allowing planners to exploit information about multiple dimensions of correlations between goods. We identified a new type of correlation that is important for optimal conservation planning of multiple objectives under uncertainty: scenario correlation between objectives in a given part of the landscape. The conservation planner faces a different kind of problem if the objectives at hand respond similarly rather than differently to climate shocks in subregions of the planning area.

Key Words: climate change, multiple objectives, portfolio optimization, uncertainty

Introduction

Climate change is happening. Scientific consensus tells us that some change is unavoidable (Pielke et al. 2007), and likely scenarios will induce irreversible detrimental changes such as frequent droughts and sea level rise (Solomon et al. 2009). Plausible changes threaten 15–35 percent of all species with extinction (Thomas et al. 2004). Forecasts of climate change are uncertain for many reasons (Moss et al. 2010), and thus the effects of climate change on habitat quality and species' ranges are also uncertain. How can we best invest the resources we have to protect species diversity and environments that provide many ecosystem services when we do not know where any of the features we seek to protect will be in the future?

This paper provides an overview of lessons about conservation planning learned from previous research (displayed schematically in Figure 1). Rich bodies of work have provided insights into conservation planning without

Agricultural and Resource Economics Review 47/2 (August 2018) 220-238

© The Author(s) 2018. This is an Open Access article, distributed under the terms of the Creative Commons Attribution licence (http://creativecommons.org/licenses/by/4.0/), which permits unrestricted re-use, distribution, and reproduction in any medium, provided the original work is properly cited.

Ando is a professor, Howlader is a graduate research assistant, and Mallory is an associate professor in the Department of Agricultural and Consumer Economics at the University of Illinois. *Correspondence: Mindy Mallory* = Department of Agricultural and Consumer Economics at the University of Illinois = 1301 W. Gregory Dr., 419 Mumford Hall = Urbana, Illinois 61801 = USA = Email: mallorym@illinois.edu

The authors are grateful to three anonymous reviewers, participants of the 2017 NAREA postconference workshop, and Sahan Dissanayake for helpful comments on an earlier version of this paper. The authors are also grateful to Jill Caviglia-Harris for inspiration on our figures. This work was supported by the National Science Foundation (NSF) under research grant 1339944, and by the USDA-NIFA Hatch under projects ILLU-470-316 and ILLU-470-363.

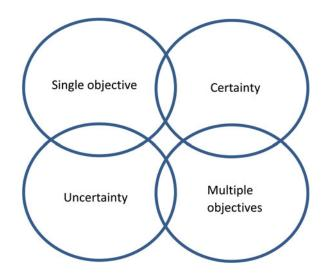


Figure 1. Research on Conservation Planning and Uncertainty

considering uncertainty, in cases of single and multiple conservation objectives. Some research has begun to inform how to plan conservation networks for a single objective in the face of uncertainty. However, while technical literature in finance has studied algorithms for multiple objective optimization that minimizes uncertainty, little has been done to provide guidance for that endeavor in the world of natural resource conservation.

After we survey research that has already been done on conservation planning, we introduce a new framework for multiple-objective conservation planning under uncertainty. We demonstrate some features of this approach in a stylized example. Finally, we outline a typology of correlations among conservation objectives that can help shape intuition about this complex optimization problem in conservation planning.

Conservation Planning Lessons Learned from Previous Research

Single Objective with Certainty

Research on conservation reserve site selection began with efforts to choose sites to accomplish a single conservation objective. In this early work, uncertainty was implicitly assumed away, and conservation sites were chosen by applying algorithms to current or historic data on ecological and economic features of the landscape.

Several reviews have already been written about this area of research. Newbold and Siikamaki (2015) give an excellent overview of the actual programs used for single-objective conservation planning and how they have evolved over time, and Boyd, Epanchin-Niell, and Siikamäki (2015)

thoroughly review the body of research on return on investment conservation site-selection research. Our purpose here is not to replicate those reviews in detail. Instead, we highlight a few particularly notable pieces of intuition about conservation planning that have emerged from that body of work and provide just a few examples of papers that developed those ideas.

Early research in conservation planning was dominated by biologists and ecologists and showed that optimal conservation frameworks choose lands to protect that had large value of the conservation goal at hand. Myers et al. (2000), for example, demonstrated that conservation networks can do well by protecting "hotspots" with many different species. Researchers such as Kati et al. (2004) showed how planners could exploit complementarity in the species located on different sites to enhance the total value of the network. The research community struggled with solutions to the problem of executing conservation planning with limited data on species and habitat worldwide, though relying on data of surrogates for total conservation value such as flagship species can be of limited use (Andelman and Fagan 2000).

Economists joined this research, making the fundamental point that costeffective conservation planning must consider the costs of different potential sites in a reserve network as well as the benefits (Naidoo et al. 2006). For example, Ando et al. (1998) showed that the cost of a stylized network to protect all the listed endangered species in the country could be 30 percent lower if the algorithm chooses sites to protect the species at minimum total cost rather than with minimum number of sites.

Work continued to add factors that should be considered in order to most cost-effectively conserve resources. It makes sense to prioritize sites that are actually at risk for development, rather than protecting lands that will not be compromised even if left outside of protected area networks (Costello and Polasky 2004). However, the nature of development threat can change over time, and one must account for the fact that protecting one area today may increase the development threat to areas nearby, as developers are drawn to the amenity value of conservation (Armsworth et al. 2006; Dissanayake and Önal 2011). If the species or ecosystems to be protected are sensitive to fragmentation, techniques can be used to improve the spatial configuration of networks of reserves (Briers 2002; Önal and Briers 2005; Lewis and Wu 2015). Finally, if one seeks to maximize the benefits of conservation to people and not just the continued existence of species in the landscape, reserve site selection should consider proximity of reserves to populations of people who would gain benefit from them, because many elements of the value of conservation diminish with distance (Ando and Shah 2010).

Multiple Objectives with Certainty

Conservation planners often need to make investment decisions that involve multiple species or multiple ecosystem benefits (Pukkala 1998; Williams et al. 2008; Bennett, Peterson, and Gordon 2009; Nelson et al. 2009;

Goldstein et al. 2012; Schwenk et al. 2012; Seppelt, Lautenbach, and Volk 2013; Chadés et al. 2015; Vogler et al. 2015). Thus, research on conservation planning moved rapidly into the study of how best to choose investments to make in natural capital, such as protected areas, to promote multiple ecosystem services (Kareiva et al. 2011).

Polasky et al. (2005) show how multiple objective ecosystem-service optimization can usefully be deployed at many different scales. Di Fonzo et al. (2016) incorporated multiple characteristics of biodiversity protection in the conservation planner's objective function. Similar approaches exist in landscape planning, including multiobjective forest planning (Mendoza, Bare, and Campbell 1987; Pukkala 1998; Uhde et al. 2015) and multiobjective land-use planning (Krcmar, van Kooten, and Vertinsky 2005). Environmental economists have studied tradeoffs between multiple economic and environmental objectives (Nijkamp 1975; Rodríguez et al. 2006; Mantoglou and Kourakos 2007; Kennedy et al. 2008; Maringanti, Chaubey, and Popp 2009; White, Halpern, and Kappel 2012; Gramig et al. 2013; Lester et al. 2013; Lahtinen, Hämäläinen, and Liesiö 2017).

This research has collectively produced some basic intuitive insights. Selection of protected areas (or other environmental investments) can accomplish Pareto efficient combinations of outcomes if, but only if, that selection jointly optimizes all the objectives and successfully exploits complementarities among the objectives. Two objectives can be what we will call "spatial correlates," such that they tend to co-occur in the landscape, and an action that benefits one will benefit the other. Indeed, the whole concept in conservation biology of using data on surrogate species to plan conservation for a less well-documented species depends on those things being spatial correlates (Caro and O'Doherty 1999). Alternatively, they can be what we call "spatial anticorrelates," and the conservation planner will face a production possibilities frontier (PPF) over the two objectives with stark tradeoffs between them. For example, lands that are best for carbon sequestration often do not harbor the most biodiversity (Siikamäki and Newbold 2012), and Lester et al. (2013) give a taxonomy for different types of tradeoffs that might exist between ecosystem service in marine settings. The landscape patterns and PPFs for the two cases are illustrated in Figure 2 for hypothetical objectives of birds and frogs.

Recent multidisciplinary work has also produced insight about conservation with multiple objectives and complex human behavior. Protected area selection can yield inefficient combinations of biodiversity and human welfare if human behavioral responses to protected areas are not accounted for in the site selection process (Bode et al. 2015). Additionally, optimal multiple-objective plans are difficult to put in place if actual conservation is carried out by multiple organizations that focus on subsets of objectives and do not fully coordinate their actions (Bode et al. 2011).

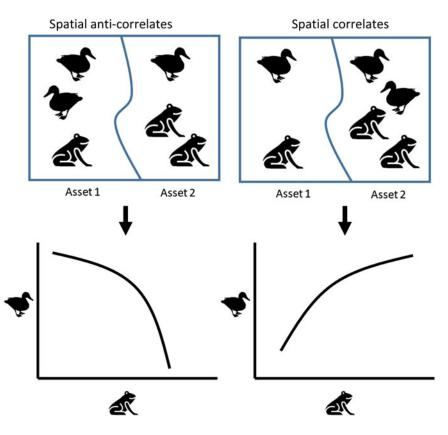


Figure 2. Multiobjective Spatial Correlation and Production Possibility Frontiers

Icon Source: The Noun Project https://thenounproject.com.

Note: In the context of conservation portfolio design, an asset is a sub-region into which conservation could be allocated. Goods that are spatial correlates (anti-correlates) have outcomes that are positively (negatively) correlated across assets.

Single Objective with Uncertainty

In recent years, climate change went from being an abstract potential threat to a phenomenon that was almost certain to threaten the biodiversity that conservationists were working to protect (Araújo et al. 2011). Scientists started incorporating climate change uncertainty into single-objective conservation planning research, finding methods to reduce uncertainty in the success of the networks of lands we protect (Carvalho et al. 2011; Dawson et al. 2011; Schuetz et al. 2015; Tulloch et al. 2015; Wright et al. 2015; Dittrich, Wreford, and Moran 2016; Jones et al. 2016).

Research by ecologists produced intuitive insights infused with their knowledge of and concern for details about species and ecosystems (Mawdsley, O'Malley, and Ojima 2009). Some research calls for protection of land that can serve as corridors between where species are and where they are likely to be in a future climate (Williams et al. 2005; Alagador, Cerdeira, and Araújo 2016). In general, a more connected landscape of natural areas will be more permeable to species that are migrating in response to climate changes (Theobald et al. 2012). Conservation planners can prioritize climate refugia—places where the climate is not likely to change much, or where the species present will be robust to any changes that occur (Groves et al. 2012).

Economists tackled spatial conservation planning under climate risk by adapting a portfolio optimization tool from the finance literature (Markowitz 1952, 1968), modern portfolio theory (MPT), to analysis of portfolios of conservation land investments (Ando and Mallory 2012; Convertino and Valverde 2013; Mallory and Ando 2014; Anderson et al. 2015; Shah and Ando 2015; Ando et al. 2018a). Spatial conservation portfolio analysis divides a landscape into subregions, among which the planner is choosing to divide total conservation investment. The planner gathers data from ecologists on how well the conservation objective (say, a species population) does in each subregion in a wide range of possible climate scenarios, and uses those data to calculate the expected value of the objective in each subregion, how much that value varies with scenarios (the standard deviation of each subregion), and how outcomes are correlated across different parts of the landscape (the covariances between each pair of subregions.) With that information, the MPT algorithm can choose what fraction of the total conservation investment to put in each of the subregions to minimize total outcome uncertainty for a given level of expected value for the outcome. Details are given in Ando and Mallory (2012).

Some general intuition can be gleaned from that set of papers. First, the probabilities of different climate outcomes affect what are the best choices to make for current conservation investments. It is difficult to estimate the likelihood of climate scenarios, but some effort in this area could produce useful tools (Dessai and Hulme 2004; Beaumont, Hughes, and Pitman 2008). Second, low-cost risk reduction is possible for a wider range of objectives for which one might do conservation planning. Furthermore, the outcomes derived from MPT recommendations can be much better than the results of simple diversification (Ando et al. 2018a).

Third, MPT works most effectively in certain types of cases (Ando et al. 2018a). One factor that facilitates reduction of uncertainty without sacrificing much expected value is if several spatial sub-regions have future outcomes that are negatively correlated with each other. We say that two subregions display negative single-objective asset correlation if outcomes for a given conservation good are negatively correlated in a pair of assets. Figure 3 shows a case on the left that has negative asset correlation, and a case on the right with positive asset correlation. This concept has been a driving analytical and numerical feature of financial portfolio analysis for decades, as investors intuitively and numerically choose combinations of assets such as stocks and

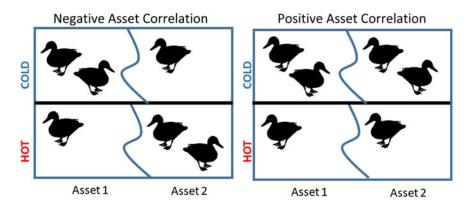


Figure 3. Single-Objective Asset Correlation

Icon Source: The Noun Project https://thenounproject.com.

Note: In the context of conservation portfolio design, an asset is a subregion into which conservation could be allocated. With negative(positive) asset correlation, the outcome for a single good is negatively (positively) correlated between assets across climate scenarios.

bonds that are negatively correlated with each other to diversify risk in overall returns of their portfolio. Conservation planners can use knowledge about such correlations between different parts of a landscape to develop intuition about how to diversify conservation risk.

Multiple Objectives with Uncertainty

In finance and engineering, much research has been done on multiple-objective portfolio optimization to reduce uncertainty in outcomes. That research produces no intuition that is helpful for the conservation planning community, but we outline what has been done as a guide for interested readers who might benefit from technical innovations in that research.

Research in finance and engineering on MPT with multiple objectives has used evolutionary algorithms (Coello, Van Veldhuizen, and Lamont 2002; Jin and Branke 2005; Ruzika and Wiecek 2005; Branke et al. 2009; Anagnostopoulos and Mamanis 2011; Metaxiotis and Liagkouras 2012; Lwin, Qu, and Kendall 2014), genetic algorithms (Ulungu and Teghem 1994; Deb 2001; Sardou et al. 2015), and lexicographic multiobjective programming (Sherali 1982). Piecewise-hyperbolic and hyperboloidic Pareto spaces were introduced by Steuer, Qi, and Hirschberger (2005, 2006) to study how to incorporate multiple attributes in a portfolio selection model including dividends, liquidity, turnover, number of securities in the portfolio. Other studies incorporated new dimensions in the mean-variance optimization problem including features such as skewness and kurtosis (Lai 1991; Anson, Ho, and Silberstein 2007; Ballestero et al. 2007; Jana, Roy, and Mazumder 2007; Aouni 2009; Clemen and Smith 2009; Anagnostopoulos and Mamanis 2010; Usta and Kantar 2011; Bhattacharyya, Chatterjee and Kar 2013; Utz et al. 2014; Kourtis 2015). Babaei, Sepehri, and Babaei (2015) describes a multiobjective mixed integer programming algorithm to implement portfolio optimization based on information about the dependence structure among the financial returns and presence of fat-tailed return distributions.

A few papers in the conservation planning literature have tackled the problem of systematically diversifying against risk when optimizing conservation investments to produce multiple distinct objectives. Knoke et al. (2016) study the problem of multiple forest conservation objective optimization under uncertainty, but their methodological approach assigns fixed weights on the objectives. Cabral et al. (2017) more flexibly model fishery management choices with multiple ecosystem service objectives, but their model only permits uncertainty in one of the objectives. There is much work left to be done in this area of research.

Conservation Planning for Multiple Objectives with Uncertainty

We develop a new approach to multiobjective portfolio optimization, as follows. For expository purposes, we build a conceptual model in which a planner is choosing a network of conservation sites to support two conservation objectives: waterfowl habitat, or "birds" (B), and amphibian habitat, or "frogs" (F). The conservation planner is choosing quantities of lands to protect in each of the subregions of a landscape so that future levels of B and F are high, but the planner does not know what the future climate (and thus future levels of B and F on any given portfolio of lands) will be.

In conservation portfolio theory models, a portfolio defines the fractions (known technically as weights) of the total investment that are put into each of the sub-regions in which the planner could conserve lands. Since the fractions add up to one, there is no explicit budget constraint; the weights in a portfolio dictate how the available budget is divided among the subregions. For a given portfolio of lands, the outcomes of *B* and *F* are random variables that are jointly distributed with means μ_B and μ_F , standard deviations σ_B and σ_F , and covariance σ_{BF} .

The conservation planner values both objectives and gains total conservation value *V* from them according to a function $V = V(B, F|\alpha)$.

We assume that the value *V* is increasing in both *B* and *F*, the two goods are somewhat (though not completely) substitutable, and α is a preference parameter that determines how much *B* is preferred to *F* in the objective; α lies between zero and one.

Suppose the decision maker obtains utility U from realized conservation production value V according to an expected utility function that displays risk aversion such that utility diminishes with the variance of V. Then as Markowitz (1952) showed, the conservation investor will want to choose weights on the subregions to define a portfolio that minimizes the variance of V for a given level of expected value, or maximizes the expected value of V for a given level of variance.

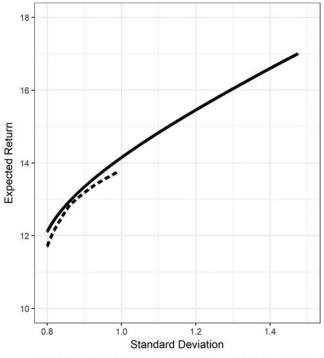
For a set of technical assumptions¹, we can show that the planner will want to choose weights for portfolios of lands that yield high values of μ_B and μ_F , low values of σ_B and σ_F , and negative values for the covariance between *B* and *F*. This is intuitively sensible because the planner seeks a portfolio with high expected value of *V*, which increases with the expected values of the two goods that contribute to *V*. Similarly, the planner seeks a portfolio with low variance of V. Clearly the variance of *V* is lower if the variance of the outcomes of each of its components is low. Less obviously, the variance of *V* is also lower if the covariance between the outcomes in the portfolio for the two objectives is negative. A conservation portfolio is internally buffered against having high variance in *V* if when birds do badly at least frogs do well (and vice versa).

To find efficient portfolios of protected lands for multiple objectives, the planner can take the following steps (Ando et al. 2018b). First, choose preference parameters on the objectives in the conservation value function. Second, calculate values of V for all the sub-regions in all the climate scenarios for which data are available. Third, carry out a standard MPT analysis as in Ando and Mallory (2012) to find portfolios that maximize the expected value of V for a given variance. This yields an efficient frontier in terms of V. Fourth, use the weights associated with each of the efficient portfolios on the frontier to calculate the resulting expected values and standard deviations for each of the separate conservation objectives. These can be graphed to view the tradeoffs between uncertainty and expected values embedded in the efficient frontier. Fifth, the first four steps can be repeated for different values of the preference parameters to explore how outcomes for the different goods vary depending on that choice.

We illustrate this method with simulated data. Birds and frogs provide uncertain conservation value in four sub-regions, so that [B, F]' is an eight by one vector of random variables distributed jointly normal according to $[B, F]' \sim N([\mu_B, \mu_F]', \Sigma)$, where $[\mu_B, \mu_F]'$ is an eight by one vector of means for values of birds and frogs in each region, and Σ is the covariance matrix. We generated 100 draws of *B* and *F*, representing 100 possible future climate scenarios. Then we performed the multiobjective portfolio analysis described in the five steps in the preceding paragraph.² In our simulation we set $[\mu_B, \mu_F]' = [12, 4, 20, 5, 3, 30, 1, 12]$, which reflects a case where on average, subregions that are good for frogs are bad for birds, and vice versa. The resulting jointly optimized multiobjective efficient frontier is shown in a solid line in Figure 4. As expected, the curve is upward sloping, displaying the usual tradeoff between risk and expected return for the aggregate conservation value *V*.

¹ In a more technical working paper (Ando et al. 2018b), we show this result formally for *B* and *F* distributed jointly normal, and $V = \alpha B + (1 - \alpha)F$.

We used the function genPositiveDefMat in the clusterGeneration R package to generate Σ .



linetype - Multiobjective Frontier - Separate Objectives Frontier

Figure 4. Efficient Multiobjective Portfolio Frontier

Notes: (1) The portfolios represented by the solid efficient frontier labeled "Multiobjective Frontier" come from carrying out MPT for *V* assuming $\alpha = 0.5$. (2) The portfolios represented by the dashed frontier labeled "Separate Objectives Frontier" come from the following steps: (a) Carry out MPT separately for *Birds* and for *Frogs* (b) Combine the *Bird* and *Frog* portfolios by calculating ER[*V*] and SD [*V*] for a hypothetical portfolio that has $w_i = \frac{1}{2} w_{iB} + \frac{1}{2} w_{iF}$. (d) Graph the results.

Theory tells us that the planner does well to analyze the objectives together so that choices can be made to account for the value of having negative covariance between the outcomes of the different objectives. How valuable is that coordination? To understand the importance of analyzing both objectives simultaneously in a portfolio analysis, we carry out the following thought experiment. We calculate the weights of the portfolios that would result if we separated MPT analyses for each of the objectives and then allocated α of our investment according to the weights in the efficient portfolios for *B* and $(1-\alpha)$ of our investment according to the weights in the efficient portfolios for *F*.

The expected returns and standard deviations for V that result from that strategy are shown in Figure 4 in the separately optimized multiobjective frontier (the dashed line that lies below the solid line), which achieves 13 percent lower expected returns on average than the fully efficient frontier.

Portfolios on the jointly optimized multiobjective efficient frontier for a given value of α have values for the expected returns and standard deviations for each of the separate objectives. By calculating and plotting those values in PPFs, the planner can see the qualitative nature of those tradeoffs and how they change as you alter the value of α .

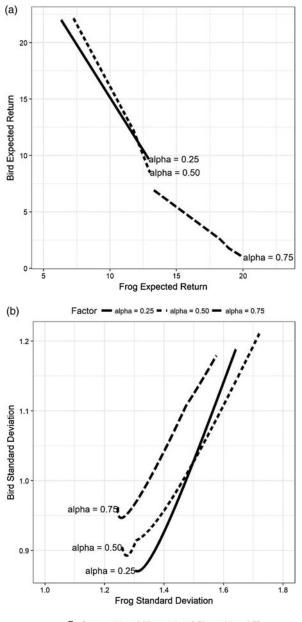
Panel (a) of Figure 5 shows that among portfolios for a given value of α (such as 0.5, the value used in Figure 4 as well), the expected return on *Birds* is decreasing with the expected return on *Frogs*. This is because in the particular simulation example we chose, regions that are good for birds are not good for frogs on average. Points on the jointly optimized multiobjective efficient frontier in Figure 4 that happen to correspond to portfolio weights that favor high average returns in *Birds* will deliver relatively low returns on *Frogs* on average. This natural hedge between *Bird* and *Frog* returns is fully exploited in the jointly optimized portfolios, allowing the jointly optimized multiobjective efficient frontier in Figure 4 to lie above and to the left of the separately optimized frontier.

Panel (a) shows that when $\alpha = 0.25$, and the planner favors *Birds* in *V*, this is reflected in the solid line that is relatively high in the *Bird* dimension and low in the *Frog* dimension. Similarly, when $\alpha = 0.75$, the planner favors *Frogs* in *V*, and this is reflected in the long-dashed line being high in the *Frog* dimension and low in the *Bird* dimension. Panel (b) shows a similar pattern in standard deviations for the two goods; the fully optimized portfolios produce PPFs with relatively low standard deviations for the good that is more highly valued. If a planner is not exactly sure what their implicit value weights are, they could produce multiple PPFs like these for inspection to decide what kinds of tradeoffs between the two conservation goods they would like to accept.

Panel (b) shows that among portfolios for a given value of α , the standard deviation on *Birds* is increasing as the standard deviation of *Frogs* increases. This is also an artifact of the particular simulation we did, and could have different features in other simulations or real applications. In this case, it comes about because although the covariance matrix on bird returns and frog returns were generated at random, the outcome turned out to be such that asset variances are correlated for birds and frogs. For example, portfolios that have much of the portfolio allocated to asset 4 will be high variance because for both bird and frog expected returns, this is a high-variance asset. Conversely, in this particular simulation the third asset was a low variance asset for both birds and frogs. This was enough to drive an upward slope in the standard deviation PPF depicted in panel (b).

Intuition on Factors in Covariance Between Multiple Objectives

Scholars of financial portfolio theory have long had an intuitive sense of the value of exploiting negative correlations between assets for a single objective— in that case, monetary returns. That same intuition is relevant to the study



Factor - alpha = 0.25 - alpha = 0.50 - alpha = 0.75

Figure 5. Impact of Preference Parameters on Bundles of Goods Achieved

Note: These figures are created by carrying out MPT for *V* assuming three different values of the preference parameter for frogs (α). The expected returns for each separate conservation objective are calculated for each efficient portfolio; see panel (a). The standard deviations for each separate conservation objective are calculated for each efficient portfolio; see panel (b).

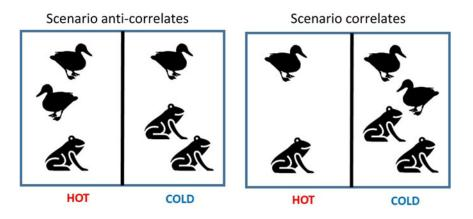


Figure 6. Multiobjective Scenario Correlation

Icon Source: The Noun Project https://thenounproject.com.

Note: Goods that are scenario correlates (anticorrelates) have outcomes that are positively (negatively) correlated across climate scenarios.

of spatial conservation portfolios in the case of a single conservation objective. Three kinds of correlations are important for the study of multiple conservation objective portfolios.

Two of those correlations were important in earlier strains of conservation planning research and have already been discussed in this paper. Spatial correlations between objectives (Figure 2) affect the tradeoffs between objectives for a given climate scenario. Asset correlation for a given objective (Figure 3) affects how well diversification can work to reduce outcome uncertainty with minimal reduction in the expected value of that objective.

The third type correlation has, to our knowledge, not been extensively discussed in the conservation planning literature; we refer to it as multiobjective scenario correlation. Consider that in a given subregion, some species will do better when climate outcomes are hot, while others may do better when climate outcomes are cold. If outcomes for two goods within a subregion are negatively correlated, as on the left side of Figure 6, we say they are scenario anticorrelates. If outcomes for two good are positively correlated across climate outcomes (in this example, they both like it cold), we say they are scenario correlates. Negative scenario correlation provides a sort of internal buffering—regardless of the climate outcome, at least one of the conservation outcomes that provides value will do well.

Conclusions

Each new wave of research on conservation planning has provided new intuition for strategies for allocating scarce resources across a planning

landscape to achieve the greatest benefits possible. As climate change emerges as an inevitable threat to biodiversity and other ecosystem services, researchers develop new tools to try to reduce the uncertainty created by climate change in the outcomes of the networks of protected areas we put in place.

Research on the economics of reducing outcome uncertainty in a single conservation objective has already yielded some key insights. The probabilities attached to different climate outcomes are likely to influence the best places in which to locate conservation reserves. Exploiting information about correlations between subregions of the planning landscape can help the planner to reduce the cost of risk reduction.

In this paper we started the process of developing tools and intuition for portfolio optimization for multiple conservation objectives. We showed it is more efficient to optimize a conservation portfolio for multiple goods jointly; that process allows the planner to exploit information about multiple dimensions of the correlations between goods.

Previous research on multiple-objective optimization under certainty showed that optimal actions depend on the spatial correlation between objectives in the landscape. Previous research on single-objective optimization under uncertainty showed that optimal actions depend on the correlation between sub-regions of the landscape in future outcomes for that objective. This paper identified a third correlation that is important for optimal conservation planning of multiple objectives under uncertainty: scenario correlation between objectives in a given part of the landscape. The conservation planner faces a different kind of problem if the objectives at hand respond similarly rather than differently to climate shocks in subregions of the planning area. Future research would do well to explore qualitative patterns in the nature of multiple-objective portfolio optimization solutions for different correlation typologies.

References

- Alagador, D., J.O. Cerdeira, and M.B. Araújo. 2016. "Climate Change, Species Range Shifts and Dispersal Corridors: An Evaluation of Spatial Conservation Models." *Methods in Ecology* and Evolution 7(7): 853–866.
- Anagnostopoulos, K.P., and G. Mamanis. 2010. "A Portfolio Optimization Model with Three Objectives and Discrete Variables." *Computers and Operations Research* 37(7): 1285– 1297.
 - —. 2011. "The Mean–Variance Cardinality Constrained Portfolio Optimization Problem: An Experimental Evaluation of Five Multiobjective Evolutionary Algorithms." *Expert Systems with Applications* 38(11): 14208–14217.
- Andelman, S.J., and W.F. Fagan. 2000. "Umbrellas and Flagships: Efficient Conservation Surrogates or Expensive Mistakes?" Proceedings of the National Academy of Sciences 97 (11): 5954–5959.
- Anderson, S.C., J.W. Moore, M.M. McClure, N.K. Dulvy, and A.B. Cooper. 2015. "Portfolio Conservation of Metapopulations Under Climate Change." *Ecological Applications* 25 (2): 559–572.

- Ando, A., J. Camm, S. Polasky, and A. Solow. 1998. "Species Distributions, Land Values, and Efficient Conservation." *Science* 279(5359): 2126–2128.
- Ando, A.W., J. Fraterrigo, G. Guntenspergen, A. Howlader, M. Mallory, J. Olker, and S. Stickley. 2018a. "When Portfolio Theory Can Help Environmental Investment Planning to Reduce Climate Risk to Future Environmental Outcomes—and When it Cannot." In review.

— 2018b. "Multiple Objective Conservation Portfolio Optimization for Varied Objective Correlation Types" University of Illinois working paper.

- Ando, A.W., and M.L. Mallory. 2012. "Optimal Portfolio Design to Reduce Climate-Related Conservation Uncertainty in the Prairie Pothole Region." *Proceedings of the National Academy of Sciences* 109(17): 6484–6489.
- Ando, A.W., and P. Shah. 2010. "Demand-side Factors in Optimal Land Conservation Choice." Resource and Energy Economics 32(2): 203–221.
- Anson, M.J., H. Ho, and K. Silberstein. 2007. "Building A Hedge Fund Portfolio with Kurtosis and Skewness." *The Journal of Alternative Investments*, 10(1): 25–34.
- Aouni, B. 2009. "Multi-attribute Portfolio Selection: New Perspectives." *INFOR: Information Systems and Operational Research* 47(1): 1–4.
- Araújo, M.B., D. Alagador, M. Cabeza, D. Nogués-Bravo, and W. Thuiller. 2011. "Climate Change Threatens European Conservation Areas." *Ecology Letters* 14(5): 484–492.
- Armsworth, P.R., G.C. Daily, P. Kareiva, and J.N. Sanchirico. 2006. "Land Market Feedbacks can Undermine Biodiversity Conservation." *Proceedings of the National Academy of Sciences* 103(14): 5403–5408.
- Babaei, S., M.M. Sepehri, and E. Babaei. 2015. "Multi-objective Portfolio Optimization Considering the Dependence Structure of Asset Returns." *European Journal of Operational Research* 244(2): 525–539.
- Ballestero, E., M. Günther, D. Pla-Santamaria, and C. Stummer. 2007. "Portfolio Selection Under Strict Uncertainty: A Multi-Criteria Methodology and Its Application to the Frankfurt and Vienna Stock Exchanges." *European Journal of Operational Research* 181 (3): 1476–1487.
- Beaumont, L.J., L. Hughes, and A.J. Pitman. 2008. "Why is the Choice of Future Climate Scenarios for Species Distribution Modelling Important?" *Ecology Letters* 11(11): 1135–1146.
- Bennett, E.M., G.D. Peterson, and L.J. Gordon. 2009. "Understanding Relationships among Multiple Ecosystem Services." *Ecology Letters* 12(12): 1394–1404.
- Bhattacharyya, R., A. Chatterjee, and S. Kar. 2013. "Uncertainty Theory Based Multiple Objective Mean-Entropy-Skewness Stock Portfolio Selection Model with Transaction Costs." *Journal of Uncertainty Analysis and Applications* 1(1): 1–16.
- Bode, M., A. Tulloch, M. Mills, O. Venter, and A.W. Ando. 2015. "A Conservation Planning Approach to Mitigating the Impacts of Leakage From Protected Area Networks." *Conservation Biology* 29(3): 765–774.
- Bode, M., W. Probert, W.R. Turner, K.A. Wilson, and O. Venter. 2011. "Conservation Planning with Multiple Organizations and Objectives." *Conservation Biology* 25(2): 295–304.
- Boyd, J., R. Epanchin-Niell, and J. Siikamäki. 2015. "Conservation Planning: A Review of Return on Investment Analysis. *Review of Environmental Economics and Policy* 9(1): 23–42.
- Branke, J., B. Scheckenbach, M. Stein, K. Deb, and H. Schmeck. 2009. "Portfolio Optimization with an Envelope-Based Multi-Objective Evolutionary Algorithm." *European Journal of Operational Research* 199(3): 684–693.
- Briers, R.A. 2002. "Incorporating Connectivity Into Reserve Selection Procedures." Biological Conservation 103(1): 77–83.
- Cabral, R.B., B.S. Halpern, C. Costello, and S.D. Gaines. 2017. "Unexpected Management Choices When Accounting for Uncertainty in Ecosystem Service Tradeoff Analyses." *Conservation Letters* 10(4): 422–430.

- Caro, T.M., and G. O'Doherty. 1999. "On the Use of Surrogate Species in Conservation Biology." Conservation Biology 13(4): 805–814.
- Carvalho, S.B., J.C. Brito, E.G. Crespo, M.E. Watts, and H.P. Possingham. 2011. "Conservation Planning Under Climate Change: Toward Accounting for Uncertainty in Predicted Species Distributions to Increase Confidence in Conservation Investments in Space and Time." *Biological Conservation* 144(7): 2020–2030.
- Chadés, I., S. Nicol, S. van Leeuwen, B. Walters, J. Firn, A. Reeson, T.G. Martin, and J. Carwardine. 2015. "Benefits of Integrating Complementarity Into Priority Threat Management." *Conservation Biology* 29(2): 525–536.
- Clemen, R.T., and J.E. Smith. 2009. "On the Choice of Baselines in Multiattribute Portfolio Analysis: A Cautionary Note." *Decision Analysis* 6(4): 256–262.
- Coello, C.A.C., D.A. Van Veldhuizen, and G.B. Lamont. 2002. *Evolutionary Algorithms for Solving Multi-Objective Problems* (vol. 242). New York: Kluwer Academic Publishers.
- Convertino, M., and L.J. Valverde Jr. 2013. "Portfolio Decision Analysis Framework for Value-Focused Ecosystem Management." *PLoS ONE* 8(6): e65056.
- Costello, C., and S. Polasky. 2004. "Dynamic Reserve Site Selection." *Resource and Energy Economics* 26(2): 157–174.
- Dawson, T.P., S.T. Jackson, J.I. House, I.C. Prentice, and G.M. Mace. 2011. "Beyond Predictions: Biodiversity Conservation in A Changing Climate." *Science* 332(6025): 53–58.
- Deb, K. 2001. *Multi-objective Optimization Using Evolutionary Algorithms* (Vol. 16). New York: John Wiley and Sons.
- Dessai, S., and M. Hulme. 2004. "Does Climate Adaptation Policy Need Probabilities?" *Climate Policy* 4(2): 107–128.
- Di Fonzo, M.M., H.P. Possingham, W.J. Probert, J.R. Bennett, L.N. Joseph, A.I. Tulloch, S. O'Connor, J. Densem, and R.F. Maloney. 2016. "Evaluating Trade-Offs Between Target Persistence Levels and Numbers of Species Conserved." *Conservation Letters*, 9(1): 51–57.
- Dissanayake, S.T.M., and H. Önal. 2011. "Amenity Driven Price Effects and Conservation Reserve Site Selection: A Dynamic Linear Integer Programming Approach." *Ecological Economics* 70(12): 2225–2235.
- Dittrich, R., A. Wreford, and D. Moran. 2016. "A Survey of Decision-Making Approaches for Climate Change Adaptation: Are Robust Methods the Way Forward?" *Ecological Economics* 122: 79–89.
- Goldstein, J.H., G. Caldarone, Y.K. Duarte, D. Ennaanay, N. Hannahs, G. Mendoza, S. Polasky, S. Wolny, and G.C. Daily. 2012. "Integrating Ecosystem-Service Tradeoffs Into Land-use Decisions." *Proceedings of the National Academy of Sciences* 109(19): 7565–7570.
- Gramig, B.M., C.J. Reeling, R. Cibin, and I. Chaubey. 2013. "Environmental and Economic Trade-Offs in A Watershed When Using Corn Stover for Bioenergy." *Environmental Science and Technology* 47(4): 1784–1791.
- Groves, C.R., E.T. Game, M.G. Anderson, M. Cross, C. Enquist, Z. Ferdaña, E. Girvetz, A. Gondor, K.R. Hall, J. Higgins, R. Marshall, K. Popper, S. Schill, and S.L. Shafer. 2012. "Incorporating Climate Change Into Systematic Conservation Planning." *Biodiversity and Conservation* 21 (7): 1651–1671.
- Jana, P., T.K. Roy, and S.K. Mazumder. 2007. "Multi-objective Mean-Variance-Skewness Model for Portfolio Optimization." *Advanced Modeling and Optimization* 9(1): 181–193.
- Jin, Y., and J. Branke. 2005. "Evolutionary Optimization in Uncertain Environments—A Survey." *IEEE Transactions on Evolutionary Computation* 9(3): 303–317.
- Jones, K.R., J.E. Watson, H.P. Possingham, and C.J. Klein. 2016. "Incorporating Climate Change Into Spatial Conservation Prioritisation: A Review." *Biological Conservation*, 194: 121– 130.
- Kareiva, P., H. Tallis, T.H. Ricketts, G.C. Daily, and S. Polasky, eds. 2011. *Natural Capital: Theory* and Practice of Mapping Ecosystem Services. Oxford: Oxford University Press.

- Kati, V., P. Devillers, M. Dufrêne, A. Legakis, D. Vokou, and P. Lebrun. 2004. "Hotspots, Complementarity or Representativeness? Designing Optimal Small-Scale Reserves for Biodiversity Conservation." *Biological Conservation* 120(4): 471–480.
- Kennedy, M.C., E.D. Ford, P. Singleton, M. Finney, and J.K. Agee. 2008. "Informed Multi Objective Decision Making in Environmental Management Using Pareto Optimality." *Journal of Applied Ecology* 45(1): 181–192.
- Knoke, T., C. Paul, P. Hildebrandt, B. Calvas, L.M. Castro, F. Härtl, M. Döllerer, U. Hamer, D. Windhorst, Y.F. Wiersma, G.F. Curatola Fernández, W.A. Obermeier, J. Adams, L. Breuer, R. Mosandl, E. Beck, M. Weber, B. Stimm, W. Haber, C. Fürst, and J. Bendix. 2016. "Compositional Diversity of Rehabilitated Tropical Lands Supports Multiple Ecosystem Services and Buffers Uncertainties." *Nature Communications* 7: 11877. doi: 10.1038/ncomms11877.
- Kourtis, A. 2015. "A Stability Approach to Mean-Variance Optimization." *Financial Review*, 50 (3): 301–330.
- Krcmar, E., G.C. van Kooten, and I. Vertinsky. 2005. "Managing Forest and Marginal Agricultural Land for Multiple Tradeoffs: Compromising on Economic, Carbon and Structural Diversity Objectives." *Ecological Modelling* 185(2): 451–468.
- Lahtinen, T.J., R.P. Hämäläinen, and J. Liesiö. 2017. "Portfolio Decision Analysis Methods in Environmental Decision Making." *Environmental Modelling and Software* 94:73–86.
- Lai, T.Y. 1991. "Portfolio Selection with Skewness: A Multiple-Objective Approach." *Review of Quantitative Finance and Accounting* 1(3): 293–305.
- Lester, S.E., C. Costello, B.S. Halpern, S.D. Gaines, C. White, and J.A. Barth. 2013. "Evaluating Tradeoffs among Ecosystem Services to Inform Marine Spatial Planning." *Marine Policy* 38: 80–89.
- Lewis, D.J., and J. Wu. 2015. "Land-use Patterns and Spatially Dependent Ecosystem Services: Some Microeconomic Foundations." *International Review of Environmental and Resource Economics* 8(2): 191–223.
- Lwin, K., R. Qu, and G. Kendall. 2014. "A Learning-Guided Multi-Objective Evolutionary Algorithm for Constrained Portfolio Optimization." *Applied Soft Computing* 24: 757–772.
- Mallory, M.L., and A.W. Ando. 2014. "Implementing Efficient Conservation Portfolio Design." *Resource and Energy Economics* 38: 1–18.
- Mantoglou, A., and G. Kourakos. 2007. "Optimal Groundwater Remediation Under Uncertainty Using Multi-Objective Optimization." Water Resources Management 21(5): 835–847.
- Maringanti, C., I. Chaubey, and J. Popp. 2009. "Development of A Multiobjective Optimization Tool for the Selection and Placement of Best Management Practices for Nonpoint Source Pollution Control." *Water Resources Research* 45(6): W06406, doi: 10.1029/ 2008WR007094.
- Markowitz, H.M. 1952. "Portfolio Selection." The Journal of Finance 7(1): 77–91.
 1968. Portfolio Selection: Efficient Diversification of Investments. New Haven, CT: Yale University Press.
- Mawdsley, J.R., R. O'Malley, and D.S. Ojima. 2009. "A Review of Climate-Change Adaptation Strategies for Wildlife Management and Biodiversity Conservation." Conservation Biology 23(5): 1080–1089.
- Mendoza, G.A., B.B. Bare, and G.E. Campbell. 1987. "Multiobjective Programming for Generating Alternatives: A Multiple-use Planning Example." *Forest Science* 33(2): 458– 468.
- Metaxiotis, K., and K. Liagkouras. 2012. "Multiobjective Evolutionary Algorithms for Portfolio Management: A Comprehensive Literature Review." *Expert Systems with Applications* 39 (14): 11685–11698.
- Moss, R.H., J.A. Edmonds, K.A. Hibbard, M.R. Manning, S.K. Rose, D.P. Van Vuuren, T.R. Carter, S. Emori, M. Kainuma, T. Kram, G.A. Meehl, J.F.B. Mitchell, N. Nakicenovic, K. Riahi, S.J. Smith, R.J. Stouffer, A.M. Thomson, J.P. Weyant, and T.J. Wilbanks. 2010. "The Next

Generation of Scenarios for Climate Change Research and Assessment." *Nature* 463 (7282): 747.

- Myers, N., R.A. Mittermeier, C.G. Mittermeier, G.A.B. Da Fonseca, and J. Kent. 2000. "Biodiversity Hotspots for Conservation Priorities." *Nature* 403(6772): 853.
- Naidoo, R., A. Balmford, P.J. Ferraro, S. Polasky, T.H. Ricketts, and M. Rouget. 2006. "Integrating Economic Costs Into Conservation Planning." *Trends in Ecology and Evolution* 21(12): 681–687.
- Nelson, E., G. Mendoza, J. Regetz, S. Polasky, H. Tallis, D. Cameron, K.M.A. Chan, G.C. Daily, J. Goldstein, P.M. Kareiva, E. Lonsdorf, R. Naidoo, T.H. Ricketts, and M.R. Shaw. 2009. "Modeling Multiple Ecosystem Services, Biodiversity Conservation, Commodity Production, and Tradeoffs at Landscape Scales." *Frontiers in Ecology and the Environment* 7(1): 4–11.
- Newbold, S.C., and J. Siikamaki. 2015. "Conservation Prioritization Using Reserve Site Selection Methods." In Halvorsen, R., and Layton, D.F., eds., *Chapter 13 in Handbook on the Economics of Natural Resources*. Northampton, MA: Edward Elgar.
- Nijkamp, P. 1975. A Multicriteria Analysis for Project Evaluation: Economic-Ecological Evaluation of A Land Reclamation Project. *Papers in Regional Science* 35(1): 87–111.
- Önal, H., and R.A. Briers. 2005. "Designing A Conservation Reserve Network with Minimal Fragmentation: A Linear Integer Programming Approach." *Environmental Modeling and Assessment* 10(3): 193–202.
- Pielke, R., G. Prins, S. Rayner, and D. Sarewitz. 2007. "Climate Change 2007: Lifting the Taboo on Adaptation." *Nature* 445(7128): 597–598.
- Polasky, S., E. Nelson, E. Lonsdorf, P. Fackler, and A. Starfield. 2005. "Conserving Species in A Working Landscape: Land Use with Biological and Economic Objectives." *Ecological Applications* 15(4): 1387–1401.
- Pukkala, T. 1998. "Multiple Risks in Multi-Objective Forest Planning: Integration and Importance." *Forest Ecology and Management* 111(2): 265–284.
- Rodríguez, J., T.D. Beard Jr., E. Bennett, G. Cumming, S. Cork, J. Agard, A. Dobson, and G. Peterson. 2006. "Trade-offs Across Space, Time, and Ecosystem Services." *Ecology* and Society 11(1): 28.
- Ruzika, S., and M.M. Wiecek. 2005. "Approximation Methods in Multiobjective Programming." Journal of Optimization Theory and Applications 126(3): 473–501.
- Sardou, I.G., A. Nazari, E. Ghodsi, and E. Bagherzadeh. 2015. "Optimal Portfolio Selection Using Multi-Objective Fuzzy-Genetic Method." International Journal of Econometrics and Financial Management 3(2): 99–103.
- Schuetz, J.G., G.M. Langham, C.U. Soykan, C.B. Wilsey, T. Auer, and C.C. Sanchez. 2015. "Making Spatial Prioritizations Robust to Climate Change Uncertainties: A Case Study with North American Birds." *Ecological Applications* 25(7): 1819–1831.
- Schwenk, W.S., T.M. Donovan, W.S. Keeton, and J.S. Nunery 2012. "Carbon Storage, Timber Production, and Biodiversity: Comparing Ecosystem Services with Multi-Criteria Decision Analysis. *Ecological Applications* 22(5): 1612–1627.
- Seppelt, R., S. Lautenbach, and M. Volk. 2013. "Identifying Trade-Offs Between Ecosystem Services, Land Use, and Biodiversity: A Plea for Combining Scenario Analysis and Optimization on Different Spatial Scales." *Current Opinion in Environmental Sustainability* 5(5): 458–463.
- Shah, P., and A.W. Ando. 2015. "Downside Versus Symmetric Measures of Uncertainty in Natural Resource Portfolio Design to Manage Climate Change Uncertainty." Land Economics 91(4): 664–687.
- Sherali, H.D. 1982. "Equivalent Weights for Lexicographic Multi-Objective Programs: Characterizations and Computations." *European Journal of Operational Research* 11(4): 367–379.
- Siikamäki, J., and S.C. Newbold. 2012. "Potential Biodiversity Benefits From International Programs to Reduce Carbon Emissions From Deforestation." *Ambio* 41(1): 78–89.

- Solomon, S., G.-K. Plattner, R. Knutti, and P. Friedlingstein. 2009. "Irreversible Climate Change Due to Carbon Dioxide Emissions." *Proceedings of the National Academy of Sciences* 106 (6): 1704–1709.
- Steuer, R.E., Y. Qi, and M. Hirschberger. 2005. "Multiple Objectives in Portfolio Selection." Journal of Financial Decision Making 1(1): 5–20.
- 2006. Developments in Multi-Attribute Portfolio Selection. In T. Trzaskalik (Eds.), *Multiple Criteria Decision Making* (pp. 251–262) Katowice, Poland: Karol Adamiecki University of Economics in Katowice.
- Theobald, D.M., S.E. Reed, K. Fields, and M. Soulé. 2012. "Connecting Natural Landscapes Using A Landscape Permeability Model to Prioritize Conservation Activities in the United States." *Conservation Letters* 5(2): 123–133.
- Thomas, C.D., A. Cameron, R.E. Green, M. Bakkenes, L.J. Beaumont, Y.C. Collingham, B.F.N. Erasmus, M. Ferreira de Siqueira, A. Granger, L. Hannah, L. Hughes, B. Huntley, A. S. van Jaarsveld, G.F. Midgley, L. Miles, M.A. Ortega-Huera, A.T. Peterson, O.L. Phillips, and S.E. Williams. 2004. "Extinction Risk From Climate Change." *Nature* 427(6970): 145–148.
- Tulloch, A.I., R.F. Maloney, L.N. Joseph, J.R. Bennett, M.M. Fonzo, W.J. Probert, S.M. O'Conor, J.P. Densem, and H.P. Possingham. 2015. "Effect of Risk Aversion on Prioritizing Conservation Projects." *Conservation Biology* 29(2): 513–524.
- Uhde, B., W.A. Hahn, V.C. Griess, and T. Knoke. 2015. "Hybrid MCDA Methods to Integrate Multiple Ecosystem Services in Forest Management Planning: A Critical Review." *Environmental Management* 56(2): 373–388.
- Ulungu, E.L., and J. Teghem. 1994. "Multi-Objective Combinatorial Optimization Problems: A Survey." Journal of Multi-Criteria Decision Analysis 3(2): 83–104.
- Usta, I., and Y.M. Kantar. 2011. "Mean-variance-skewness-entropy Measures: A Multi-Objective Approach for Portfolio Selection." *Entropy* 13(1): 117–133.
- Utz, S., M. Wimmer, M. Hirschberger, and R.E. Steuer. 2014. "Tri-criterion Inverse Portfolio Optimization with Application to Socially Responsible Mutual Funds." *European Journal of Operational Research* 234(2): 491–498.
- Vogler, K.C., A.A. Ager, M.A. Day, M. Jennings, and J.D. Bailey. 2015. "Prioritization of Forest Restoration Projects: Tradeoffs Between Wildfire Protection, Ecological Restoration and Economic Objectives." *Forests* 6(12): 4403–4420.
- White, C., B.S. Halpern, and C.V. Kappel. 2012. "Ecosystem Service Tradeoff Analysis Reveals the Value of Marine Spatial Planning for Multiple Ocean Uses." *Proceedings of the National Academy of Sciences* 109(12): 4696–4701.
- Williams, P., L.E. Hannah, S. Andelman, G. Midgley, M. Araújo, G. Hughes, L. Manne, E. Martinez-Meyer, and R. Pearson. 2005. "Planning for Climate Change: Identifying Minimum-Dispersal Corridors for the Cape Proteaceae." *Conservation Biology* 19(4): 1063–1074.
- Williams, S.E., L.P. Shoo, J.L. Isaac, A.A. Hoffmann, and G. Langham. 2008. "Towards an Integrated Framework for Assessing the Vulnerability of Species to Climate Change." *PLoS Biology* 6(12): e325.
- Wright, A.N., R.J. Hijmans, M.W. Schwartz, and H.B. Shaffer. 2015. "Multiple Sources of Uncertainty Affect Metrics for Ranking Conservation Risk Under Climate Change." *Diversity and Distributions* 21(1): 111–122.