ELSEVIER

Contents lists available at ScienceDirect

# **European Psychiatry**

journal homepage: http://www.europsy-journal.com



#### Review

# Problem-solving therapy for adult depression: An updated metaanalysis

Pim Cuijpers <sup>a,\*</sup>, Leonore de Wit <sup>a</sup>, Annet Kleiboer <sup>a</sup>, Eirini Karyotaki <sup>a</sup>, David D. Ebert <sup>b</sup>

#### ARTICLE INFO

Article history: Received 3 July 2017 Received in revised form 8 November 2017 Accepted 9 November 2017 Available online 10 January 2018

Keywords: Problem-solving therapy Depression Meta-analysis Comparative outcomes

#### ABSTRACT

*Background:* Problem-solving therapy (PST) is one of the best examined types of psychotherapy for adult depression. No recent meta-analysis has examined the effects of PST compared to control groups or to other treatments. We wanted to verify whether PST is effective, whether effects are comparable to those of other treatments, and whether we could identify the possible sources of high heterogeneity that was found in earlier meta-analyses.

Methods: We conducted systematic searches in bibliographical databases, including PubMed, PsycInfo, Embase and the Cochrane database of randomized trials.

Results: We included 30 randomized controlled trials on PST (with 3530 patients), in which PST was compared to control conditions, with other therapies, and with pharmacotherapy. We could compare these 30 trials on PST also with 259 trials on other psychotherapies for adult depression. The effect size of PST versus control groups was g = 0.79 (0.57-1.01) with very high heterogeneity ( $I^2 = 84$ ; 95% CI: 77–88). The effect size from the 9 studies with low risk of bias was g = 0.34 (95% CI: 0.22-0.46) with low heterogeneity ( $I^2 = 32$ ; 95% CI: 0–68), which is comparable to the effects of other psychotherapies. PST was a little more effective than other therapies in direct comparisons, but that may be explained by the considerable number of studies with researcher allegiance towards PST. In meta-regression analyses of all controlled studies, no significant difference between PST and other therapies was found.

Conclusion: PST is probably an effective treatment for depression, with effect sizes that are small, but

comparable to those found for other psychological treatments of depression.

© 2017 Elsevier Masson SAS. All rights reserved.

# 1. Introduction

In the past decades dozens of psychological interventions for the treatment of depression have been developed. However, only a relatively small number of these treatments have been tested in ten or more randomized trials. The therapies that have been well-examined include cognitive behavior therapy [1,2], interpersonal psychotherapy [3,4], behavioral activation [5,6], brief psychodynamic therapy [7,8] and non-directive counseling [9]. When considering the several hundreds of randomized controlled and comparative trials that have examined psychotherapies for

https://doi.org/10.1016/j.eurpsy.2017.11.006 0924-9338/© 2017 Elsevier Masson SAS. All rights reserved. depression, it has become clear that these therapies have modest but clinically relevant effects [10]. Furthermore, this area of research has shown that there are no major differences between the effects of these treatments [11], that these treatments can be delivered effectively in individual, group, guided self-help and internet-delivered format [12–14], and that they are effective in several different target groups, such as older adults [15,16], children and adolescents [17], postpartum depression [18], college students [19], and patients with comorbid general medical disorders [20].

One of the interventions that has been tested as a treatment of adult depression in a considerable number of randomized trials is problem-solving therapy (PST). PST was developed in the 1970s as one of the first treatments of depression [21], and was first tested in the 1980s [22,23]. PST focuses on training in adaptive problem-solving attitudes and skills and is aimed at reducing and preventing psychopathology, and at enhancing positive well-being

<sup>&</sup>lt;sup>a</sup> Department of Clinical, Neuro and Developmental Psychology, Amsterdam Public Health Research Institute, Vrije Universiteit Amsterdam, The Netherlands

<sup>&</sup>lt;sup>b</sup> Clinical Psychology and Psychotherapy, Institute for Psychology, Friedrich-Alexander University Erlangen-Nuremberg, Erlangen, Germany

<sup>\*</sup> Corresponding author at: Department of Clinical, Neuro and Developmental Psychology, Amsterdam Public Health Research Institute, Vrije Universiteit Amsterdam, Van der Boechorststraat 1, 1081 BT Amsterdam, The Netherlands. E-mail address: p.cuijpers@vu.nl (P. Cuijpers).

by helping individuals cope more effectively with stressful problems in daily life [24].

A decade ago we conducted a meta-analysis of trials testing the effects of PST for adult depression [25]. The 13 trials that were included in this meta-analysis pointed at a large effect of PST versus control groups (d = 0.83), and some indications were found that PST was more effective than other therapies, although that was based on a small set of studies. Since this meta-analysis, several other meta-analyses have been published [24,26,27]. However, the last comprehensive meta-analysis aimed at including all trials on PST for depression was published in 2009 [24]. One meta-analysis was published later [27], but that was only aimed at studies among older adults. Because the number of trials on PST has more than doubled since then, a new meta-analysis is much needed. Furthermore, none of the comprehensive meta-analyses examined the effects of the quality of the included trials on the outcomes, nor was publication bias well examined.

Another reason why a new meta-analysis of PST is useful, is that in our first meta-analysis a very high level of heterogeneity was found, indicating that the effect sizes varied strongly across studies [25]. It was not possible to identify possible causes of this heterogeneity in subgroup and meta-regression analyses. It is important, however, to know under which conditions PST has large or small effects. Because the number of trials is now considerably larger than 10 years ago, it may be possible to better identify possible causes of heterogeneity.

We conducted a new meta-analysis of PST for adult depression. We wanted to examine the overall effects of PST, the level of heterogeneity and to conduct subgroup and meta-regression analyses to examine potential causes of this heterogeneity. Furthermore, we wanted to examine the relative effects of PST compared with other psychological therapies. We wanted to examine this from trials directly comparing PST with other therapies, but also by comparing the effects found in trials comparing PST with control groups, with the effects found for other therapies that are compared with control groups.

#### 2. Methods

#### 2.1. Identification and selection of studies

We used an existing database of studies on the psychological treatment of depression. This database has been described in detail elsewhere [28], and has been used in a series of earlier published meta-analyses [29]. For this database we searched four major bibliographical databases (PubMed, PsycInfo, Embase and the Cochrane Library) by combining terms (both index terms and text words) indicative of depression and psychotherapies, with filters for randomized controlled trials. The full search string for one database (PubMed) is given in Appendix A in Supplementary material. We also searched a number of bibliographical databases to identify trials in non-Western countries [30], because the number of trials on psychological treatments in these countries is growing rapidly. Furthermore, we checked the references of earlier meta-analyses on psychological treatments of depression. The database is continuously updated and was developed through a comprehensive literature search (from 1966 to January 1st, 2017). All records were screened by two independent researchers and all papers that could possibly meet inclusion criteria according to one of the researchers were retrieved as full-text. The decision to include or exclude a study in the database was also done by the two independent researchers, and disagreements were solved through discussion.

We included studies that were: (a) a randomized trial (b) in which PST (c) for adult depression was (d) compared with a control

group (waiting list, care-as-usual, placebo, other inactive treatment) or another treatment (psychological or pharmacological). Depression could be established with a diagnostic interview or with a score above a cut-off on a self-report measure. Co-morbid mental or somatic disorders were not used as an exclusion criterion. Studies on inpatients were excluded. We also excluded maintenance studies, aimed at people who had already recovered or partly recovered after an earlier treatment. We considered an intervention to be PST when problem-solving was the core element of the intervention that was meant to reduce depression. Other techniques were allowed when they were aimed at supporting or strengthening the problem-solving element. If other techniques were clearly considered to be separate elements, we did not consider it PST.

In addition to the main analyses in which we focused on the studies on PST, we also wanted to compare the effects of PST with the effects found for other psychological treatments of adult depression. For this comparison we selected trials from our database in which other types of psychotherapy for depression were compared with a control condition, with the same in- and exclusion criteria as for the studies on PST.

#### 2.2. Quality assessment and data extraction

We assessed the validity of included studies using four criteria of the 'Risk of bias' assessment tool, developed by the Cochrane Collaboration [31]. This tool assesses possible sources of bias in randomized trials, including the adequate generation of allocation sequence; the concealment of allocation to conditions; the prevention of knowledge of the allocated intervention (masking of assessors); and dealing with incomplete outcome data (this was assessed as positive when intention-to-treat analyses were conducted, meaning that all randomized patients were included in the analyses). Assessment of the validity of the included studies was conducted by two independent researchers, and disagreements were solved through discussion.

We also coded participant characteristics (depressive disorder of scoring high on a self-rating scale; recruitment method; target group); characteristics of the psychotherapies (treatment format; number of sessions); and general characteristics of the studies (type of control group; country where the study was conducted). Treatment format was coded as individual, group or guided-self help (including internet-based guided self-help).

We distinguished three types of PST [25]: (1) Extended PST, which does not only focus on the problem-solving skills themselves, but also on changing those attitudes or beliefs that may inhibit or interfere with attempts to engage in the remaining problem-solving tasks. It is typically conducted in a group format of 10 or more sessions. We (arguably) considered an intervention as extended PST when it had 10 sessions or more. (2) Brief PST, which was originally developed for primary care (PST-PC), focuses on the core elements of problem-solving and can be used by trained nurses. We considered an intervention as brief PST when it had 9 sessions or less. (3) Self-examination therapy (SET) is aimed at determining the major goals in their life, investing energy only in those problems that are related to what matters and learning to accept those situations that cannot be changed. Problem-solving skills are the core element of this approach. SET is typically used in a guided-self-help format. We considered an intervention as SET when it was based on self-examination therapy [32] and was conducted in guided self-help format.

In the studies comparing PST with other therapies we also examined researcher allegiance, using the methods we have described before [9]. We coded that researcher allegiance was in favor of PST (against the alternative therapy) if: (1) PST was the only therapy mentioned in the title; (2) PST was explicitly

mentioned as the main experimental intervention in the introduction section of the study; (3) the alternative therapy was explicitly described as a control condition included to control for the non-specific components of the comparison therapy; or (4) there was an explicit hypothesis that PST was expected to be more effective than the alternative therapy.

#### 2.3. Outcome measures

For each comparison between PST (or another type of psychotherapy) and a control condition, the effect size indicating the difference between the two groups at post-test was calculated (Hedges' g). Effect sizes of 0.8 can be assumed to be large, while effect sizes of 0.5 are moderate, and effect sizes of 0.2 are small [33]. Effect sizes were calculated by subtracting (at post-test) the average score of the psychotherapy group from the average score of the control group, and dividing the result by the pooled standard deviation. Because some studies had relatively small sample sizes we corrected the effect size for small sample bias [34]. If means and standard deviations were not reported, we used the procedures of the Comprehensive Meta-Analysis software (see below) to calculate the effect size using dichotomous outcomes; and if these were not available either, we used other statistics (such a *t*-value or *p*-value) to calculate the effect size.

In order to calculate effect sizes we used all measures examining depressive symptoms (such as the Beck Depression Inventory/BDI [35]; the BDI-II [36]; or the Hamilton Rating Scale for Depression/HAMD-17 [37]).

#### 2.4. Meta-analyses

To calculate pooled mean effect sizes, we used the computer program Comprehensive Meta-Analysis (version 3.3070; CMA). Because we expected considerable heterogeneity among the studies, we employed a random effects pooling model in all analyses.

Numbers-needed-to-be-treated (NNT) were calculated using the formulae provided by Furukawa [38], in which the control group's event rate was set at a conservative 19% (based on the pooled response rate of 50% reduction of symptoms across trials in psychotherapy for depression) [39]. As a test of homogeneity of effect sizes, we calculated the  $I^2$ -statistic, which is an indicator of heterogeneity in percentages. A value of 0% indicates no observed heterogeneity, and larger values indicate increasing heterogeneity, with 25% as low, 50% as moderate, and 75% as high heterogeneity [33]. We calculated 95% confidence intervals around  $I^2$  [40], using the non-central chi-squared-based approach within the heterogi module for Stata [41]. We conducted sensitivity analyses excluding potential outliers. These were defined as studies of which the 95% CI of the effect size did not overlap with the 95% CI of the pooled effect size.

We conducted subgroup analyses according to the mixed effects model, in which studies within subgroups are pooled with the random effects model, while tests for significant differences between subgroups are conducted with the fixed effects model. For continuous variables, we used meta-regression analyses to test whether there was a significant relationship between the continuous variable and effect size, as indicated by a Z-value and an associated p-value. Multivariate meta-regression analyses, with the effect size as the dependent variable, were conducted in CMA.

We tested for publication bias by inspecting the funnel plot on primary outcome measures and by Duval and Tweedie's trim and fill procedure [34], which yields an estimate of the effect size after the publication bias has been taken into account (as implemented in CMA). We also conducted Egger's test of the intercept to quantify

the bias captured by the funnel plot and to test whether it was significant.

#### 3. Results

#### 3.1. Selection and inclusion of studies

After examining a total of 18,500 abstracts (14,290 after removal of duplicates), we retrieved 2,092 full-text papers for further consideration. We excluded 1,827 of the retrieved papers. The PRISMA flowchart describing the inclusion process, including the reasons for exclusion, is presented in Fig. 1. A total of 30 studies on PST met inclusion criteria for this meta-analysis (Table 1).

Another 264 studies (with 342 comparisons between a treatment and a control group) on psychological treatments other than PST were included (for the comparison of effect sizes of PST with those of other psychological treatments). This makes a total of 290 studies that were included in the analyses.

#### 3.2. Characteristics of included studies

Selected characteristics of the included studies are presented in Table 1. In the 30 included studies on PST (with 12 comparisons between PST and another therapy condition, and 27 comparisons between PST and a control condition), a total of 3,530 patients participated (PST conditions = 1,576, other therapy conditions = 542, control conditions = 1,412). Participants were recruited through: (a) announcements in local newspapers and other media (12 studies). (b) referrals from health services (eight studies), (c) other recruitment strategies (such as screening at general medical services; nine studies), and one study did not report the recruitment strategy. In total, 14 studies were targeted at adults, eight were targeted at elderly adults, two were targeted at ethnic minorities, four were targeted at adults with a general medical disorder, one at adult caregivers, and one was targeted at women with postpartum depression. Brief PST was used in 15 studies, Extended PST was used in 10 studies, and Self-Examination PST was used in five studies).

In three of the comparisons between PST and another therapy condition, cognitive behavior therapy was used as the comparator, two used behavioural activation therapy, one used case management, three used non-directive supportive therapy, one used referral, one used reminiscence, one used social skills training, and one used stress management. Seven studies used a group treatment format, 16 studies utilized individual treatment, five used a guided self-help treatment format, and two studies used another format. The number of treatment sessions ranged from four to 12. For the control group, 12 studies used a waiting list, seven studies used care-as-usual, five studies used antidepressant medication, three studies used placebo, and one study used another control group. 18 studies were conducted in North America, 11 were conducted in Europe, and one was conducted in Africa.

Selected characteristics of the 264 studies on psychotherapies other than PST (with 342 comparisons between treatment and control groups) are presented in Appendix B in Supplementary material and the references for these studies are given in Appendix C in Supplementary material.

# 3.3. Risk of bias

The risk of bias in most of the studies on PST was considerable. A total of 14 of the 30 studies reported an adequate sequence generation (47%). Thirteen studies reported allocation to conditions by an independent (third) party (43%). Ten studies reported

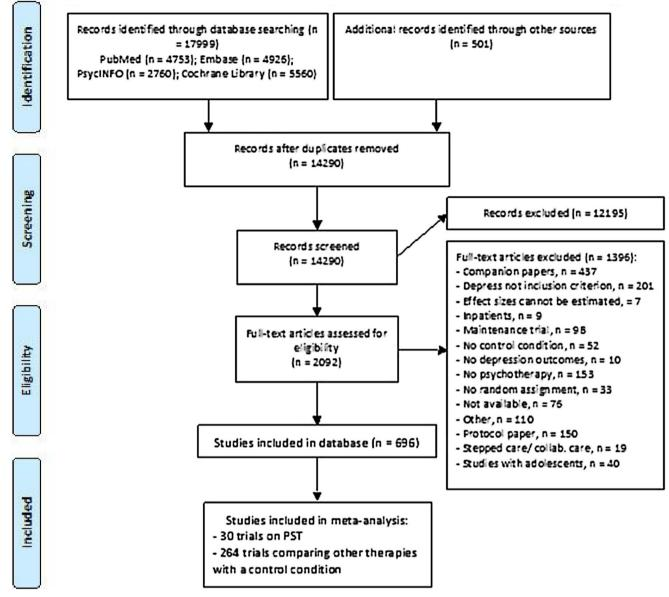


Fig. 1. Flowchart for the inclusion of studies.

using blinded outcome assessors (33%), and 16 used only self-report outcomes. In 16 studies intent-to-treat analyses (completeness of follow-up data) were conducted (53%). Only seven studies (23%) met all quality criteria. 12 studies (40%) met two or three of the criteria and the 11 remaining studies met no or only one criterion.

## 3.4. Effects of PST compared with control groups

We could compare the effect of PST with control groups in 27 comparisons. The overall effect size was g = 0.79 (95% CI: 0.57–1.01), which corresponds with a NNT of 3.64. Heterogeneity was very high ( $I^2 = 84$ ; 95% CI: 77–88). The results of these analyses are summarized in Table 2. The effect sizes for each study are presented in the forest plot in Fig.2.

In three studies ([22,23,42]; see Table 1), two types of therapies that met our definition of PST were compared with the same control group. Because these effect sizes were not independent of each other, they may have artificially reduced heterogeneity and influenced the effect sizes. We conducted two separate analyses to

examine this. In the first analysis we only included the largest effect size from each study, and in the second only the smallest effect size. As can be seen in Table 2, the effect sizes and levels of heterogeneity were comparable to those in the main analyses. When we limited the effect sizes to those based on the HAM-D and the BDI (the most used instruments), we found that the effect sizes were larger than those found in the overall analyses, especially for the HAM-D. Levels of heterogeneity remained comparable.

We found strong indications for publication bias (Fig. 3). Duvall and Tweedie's trim and fill procedure suggested that 10 studies were missing and after imputation of these studies the effect size dropped from g = 0.79 to g = 0.39 (95% CI: 0.14–0.64). Egger's test of the intercept also pointed at considerable publication bias (intercept: 3.32; 95% CI: 1.46–5.17; p < 0.001).

In order to generate the best estimate of the true effect size, we selected the studies with low risk of bias (9 comparisons; g = 0.34; 95% CI: 0.22–0.46; NNT = 9.49;  $I^2$  = 32; 95% CI: 0–68), and adjusted that for publication bias. The resulting effect size was g = 0.28; 95% CI: 0.14–0.42; number of imputed studies: 2), which corresponds with a NNT of 11.77.

Table 1
Selected characteristics of studies examining problem solving therapy for adult depression (N=3.357).

	Target group	Recr	Diagnosis	Conditions	N	Туре	Format	N sessions	Country	Risk of Bias <sup>a</sup>
Alexopoulos [46]	Elderly	Not reported	MDD	1. PST 2. SUP	12 13	Ext	ind	12	NrthAmer	++
Alexopoulos [47]	Elderly	Comm	MDD	1. PST 2. SUP	110 111	Ext	ind	12	NrthAmer	-+sr+
Alexopoulos [48]	Elderly	Other	MDD	1. PST	84	Ext	ind	12	NrthAmer	+-++
Arean [49]	Elderly	Comm	MDD	<ol><li>Case manag.</li><li>PST</li></ol>	87 19	Ext	grp	12	NrthAmer	+-
				<ol> <li>Reminiscence</li> <li>WL</li> </ol>	28 20					
Barrett [50]	Adults	Clin	Mood	1. PST	80	Brf	ind	6	NrthAmer	++sr+
				<ol> <li>ADM</li> <li>Placebo</li> </ol>	80 81					
Bowman [51]	Adults	Comm	Cut-off	1. PST 2. CBT	10 10	SET	gsh	4	NrthAmer	
Chilbren de (E2)	Managara and Albanda	Cli.	MDD	3. WL	10	DC		12	A.C	
Chibanda [52]	Women with PPD	Clin	MDD	1. PST 2. ADM	27 22	Brf	grp	12	Africa	+
Choi [42]	Elderly	Other	Cut-off	1. PST – ftf 2. PST – tel	42 43	Brf	ind	6	NrthAmer	<b>+</b>
Describb (52)	Adula	Outra	Marid	3. Other	36	DC	14	C	EH	
Dowrick [53]	Adults	Other	Mood	1. PST 2. CBT	98 80	Brf	ind	6	EU	++ Sr +
Ebert [54]	Adults	Comm	Cut-off	3. CAU 1. PST	139 75	SET	gsh	5	EU	++sr+
				2. WL	75		_			
Gellis [55]	Elderly	Other	subclinical	1. PST 2. CAU	30 32	Brf	ind	6	NrthAmer	_++_
Hopko [56]	Med. Dis.	Clin	MDD	1. PST 2. BA	38 42	Brf	ind	8	NrthAmer	+ - sr +
Kiosses [57]	Elderly	Comm	MDD	1. PST	15	Ext	ind	12	NrthAmer	++
Kleiboer [58]	Adults	Comm	Cut-off	2. SUP 1. PST	15 106	SET	gsh	5	EU	++sr+
Lexis [59]	Adults	Other	Cut-off	2. WL 1. PST	106 69	Ext	ind	10	EU	+ - sr +
	Adults	Clin	subclinical	2. CAU 1. PST	70	Brf		6	NrthAmer	
Lynch [60]				2. CAU	11 13		other			sr-
Lynch [61]	Adults	Clin	Cut-off	<ol> <li>PST</li> <li>Stress manag.</li> </ol>	9 9	Brf	other	6	NrthAmer	+-
Malouff [62]	Ethnical Minority	Comm	Cut-off	3. CAU 1. PST	13 15	Brf	arn	4	NrthAmer	sr-
Walduli [02]	Ethnical Minority	Comm	Cut-on	2. CBT (RET)	14	DII	grp	4	NittiAillei	31
Mynors-Wallis [63]	Adults	Clin	MDD	3. WL 1. PST	14 29	Brf	ind	6	EU	_++_
				2. ADM 3. Placebo	27 26					
Mynors-Wallis [64]	Adults	Clin	MDD	1. PST – gp	39	Brf	ind	6	EU	+++_
				2. PST – nurse 3. ADM	41 36					
Nezu [22]	Adults	Comm	Mood	4. PST + ADM 1. PST - full	35 11	Ext	grp	8	NrthAmer	sr-
NCZU [ZZ]	Addits	Comm	Wiood	2. PST – pf	9	LAC	51 P	Ü	Withhaller	31 -
Nezu [23]	Adults	Comm	Mood	3. WL 1. PST – full	6 14	Ext	grp	8	NrthAmer	sr-
				2. PST – abbr 3. WL	14 11					
Nollett [65]	Med. Dis.	Other	Cut-off	1. PST	22	Brf	ind	6	EU	++sr-
				<ol> <li>Referral</li> <li>WL</li> </ol>	26 27					
Schmitt [66]	Adults	Comm	Mood	1. PST 2. SST	14 10	Ext	grp	12	NrthAmer	
	1			3. WL	6	_				
Strong [67]	Med. Dis.	Other	MDD	1. PST 2. CAU	97 99	Ext	ind	10	EU	++Sr+
Teri [68]	Med. Dis.	Other	Mood	1. PST 2. BA	19 23	Brf	ind	9	NrthAmer	+-
V. 1. (co.)	mil to take the		o	3. WL	20		6.1	_	PV.	
Unlu [69]	Ethnical Minority	Comm	Cut-off	1. PST 2. WL	49 47	SET	Gsh	5	EU	+ - sr +
Vazquez [70]	Nonprofessional caregivers	Other	Cut-off	1. PST 2. CAU	89 84	Brf	Grp	5	EU	-+sr+
Warmerdam [71]	Adults	Comm	Cut-off	1. PST	88	SET	Gsh	5	EU	++sr+
				2. CBT 3. WL	88 87					

Table 1 (Continued)

	Target group	Recr	Diagnosis	Conditions	N	Туре	Format	N sessions	Country	Risk of Bias <sup>a</sup>
Williams [72]	Elderly	Clin	Mood	1. PST 2. ADM 3. Placebo	113 106 119	Brf	ind	6	NrthAmer	++++

Note: Abbr.: Abbreviated; ADM: Anti-depressant Medication; BA: Behavioral Activation; Brf: Brief; CAU: Care as Usual; CBT: Cognitive Behavioral Therapy; Clin: participants recruited in a clinical setting; Comm: participants recruited in a community setting; CT: Cognitive Therapy; Diagn: Diagnosis; EU: Europe; Ext: Extended; ftf: Face-to-face; GP: General Practitioner; Grp: group format; Gsh: guided self-help format; Ind: individual format; MDD: Major Depressive Disorder; Med. Dis.: Medical Disorder; Nsess: Number of sessions; Pf: Problem-Focused; PPD; Post-Partum Depression; Recr: Recruitment; RoB: Risk of Bias; SET: Self-Examination Therapy; SST: Social Skills Training; SUP: Nondirective Supportive Therapy; tel: Telephone; WL: Waitlist.

<sup>&</sup>lt;sup>a</sup> In this column a positive (+) or negative (-) sign is given for four quality criteria of the study, respectively: allocation sequence; concealment of allocation to conditions; blinding of assessors; and intention-to-treat analyses. Sr in the third criterion indicates that only self-report measures (and no assessor) were used.

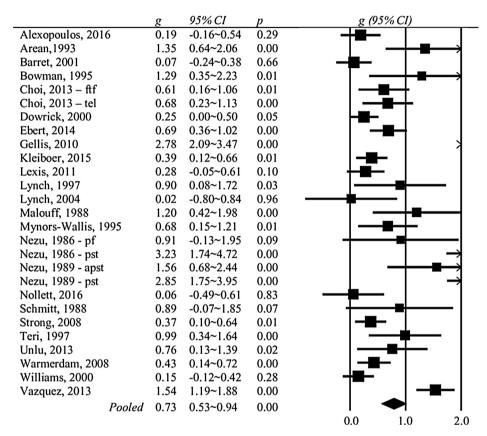


Fig. 2. Forrest plot of effect sizes from randomized controlled trials on problem-solving therapy for adult depression.

Only three studies (4 comparisons) examined the effects of PST versus control groups at the longer term, one (with two comparisons) at 6 months and two at 12 months follow-up. However, only one of these studies had low risk of bias. The pooled effect size was g = 0.35 (95% CI: 0.14–0.56;  $I^2 = 18$ ; 95% CI: 0–73; NNT = 9.19).

## 3.5. Subgroup and meta-regression analyses

In order to examine possible sources of heterogeneity, we conducted a series of subgroup analyses (Table 2). We found several significant differences between subgroups. Studies in which patients were recruited from the community resulted in significantly higher effect sizes than studies among patients from clinical samples and patients that were recruited in other ways (p = 0.001). Group treatments resulted in higher effect sizes than individual, and guided self-help treatments (p = 0.002). Studies conducted in North America had considerably higher effect sizes than studies from Europe (p = 0.03). Studies with a waiting list control condition had higher effect sizes than studies with a care-

as-usual or another control group (p = 0.004), and studies with low risk of bias had lower effect sizes than studies with high risk of bias (p < 0.001). We found no indication that target group, diagnosis or type of PST were significantly related to the effect size

Because there were several studies with very high effect sizes, which may have distorted these subgroup analyses, we repeated the analyses while excluding studies with effect sizes larger than g = 1.5. We found that the results were overall very comparable, and all significant subgroup analyses remained significant, except for the difference between effect sizes in North-American and Europe.

We also conducted a multivariate regression analysis (with the effect size as dependent variable) in which all variables of the subgroup analyses were simultaneously entered as predictors. All variables were entered as categorical variables, except risk of bias that was entered as a continuous variable. We also added the number of treatment sessions as continuous variable. In these analyses none of the predictors remained significantly associated with the effect size.

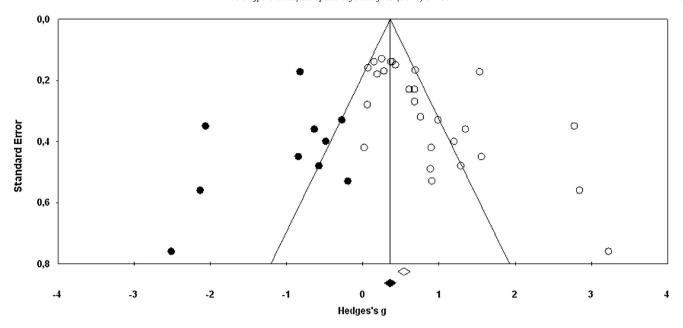


Fig. 3. Funnel plot of standard error by Hedges' g.

In order to avoid overfit of the meta-regression model, we repeated this meta-regression analysis, with a (manual) stepwise backward elimination of the least significant predictor until only significant predictors remained in the model. This analysis resulted in only one significant predictor, namely risk of bias (coefficient: -0.26, SE: 0.09, p = 0.008). Higher risk of bias resulted in larger effect sizes.

#### 3.6. Direct comparisons of PST versus other treatments

We could compare PST with another type of psychotherapy in 12 comparisons. We found a significant effect size indicating superior effects of PST compared with other therapies at post-test, with g = 0.18 (95% CI: 0.01-0.35; NNT = 19.00). Heterogeneity was low ( $I^2 = 27$ ; 95% CI: 0-63).

Because the number of studies was so small we only conducted two subgroup analyses. In the first subgroup analyses we examined whether the effects in studies with high risk of bias were different from those with low risk of bias. The effect sizes in the two groups of studies did not differ significantly, possibly because of low statistical power related to the small number of studies with low risk of bias. Both subgroups resulted in a small, non-significant differential effect size.

In the second subgroup analysis we compared studies with researcher allegiance to those without. The difference between the subgroups was not significant, but the five studies without allegiance did not result in a significant difference between PST and other therapies.

We could compare PST with antidepressant medication in 6 comparisons. We found no significant difference between the two (g = 0.09; 95% CI: -0.13-0.30). Because of the small number of studies we did not conduct further analyses.

# 3.7. Controlled trials on PST versus controlled trials on other psychotherapies

We compared the 27 comparisons between PST and a control condition to the 342 comparisons of other psychotherapies versus control conditions, and found no significant difference (other therapies: g = 0.69; 95% CI: 0.64–0.74;  $I^2 = 75$ ; 95% CI: 72–78; NNT = 4.25; p for difference with PST: 0.50).

Then we conducted a multivariate meta-regression analysis in which we included type of therapy as well as other characteristics of the participants, the therapies and the studies as predictor in the model. The results are presented in Table 3 (full model). As can be seen, there was no indication that the effect size found for PST differed from the effect sizes of other therapies after adjustment for the other characteristics of the participants, therapies and studies.

We conducted again another multivariate metaregression analysis with a (manual) stepwise backward elimination of the least significant predictor until only significant predictors remained in the model (except type of therapy that was not removed from the model, because this was the variable of interest). The same variables that were significant in the full model were also significant in the parsimonious model, and there was no indication that PST differed significantly from the other types of therapy.

# 4. Discussion

In this updated meta-analysis of PST for adult depression we found an overall large effect of PST compared to control conditions. However, a better estimate of the true effect size, based on studies with low risk of bias and after adjustment for publication bias pointed at a small effect of PST. This is in line with research on other treatments of depression, such as cognitive behavior therapy [1] and interpersonal psychotherapy [4], where overall large effects are found but much smaller ones in high-quality studies and after adjustment for publication bias [43,44].

Direct comparisons of PST with other types of psychotherapy showed a small significant effect in favor of PST. However, in a considerable number of studies (more than half of the 11 trials) we found indications for researcher allegiance in favor of PST. These findings should therefore be considered with caution. A comparison of trials on PST versus control groups and the large number of trials on other therapies versus control groups, also indicated no significant difference between PST and other therapies. Furthermore, no differential effect of any of the other types of therapy was found, suggesting that all therapies are equally or about equally effective. This is also in line with several previous large metaanalyses showing no or only small differences between therapies for depression [11,28].

**Table 2** Effects of problem-solving therapy compared with control groups and other treatments: Hedges' g. a

		$N_{comp}$	g	95% CI	$I^2$	95% CI	$p^{\mathrm{b}}$	NNT
PST versus control								
All studies		27	0.79	0.57-1.01	84	77-88		3.64
One comparison per study (highest)		24	0.77	0.54-1.01	85	79-89		3.74
One comparison per stud	dy (lowest)	24	0.70	0.48-0.91	82	74-87		4.18
Outliers excluded <sup>c</sup>		19	0.61	0.46 - 0.77	42	0-65		4.89
Only HAMD		11	1.36	0.89-1.83	80	63-88		2.02
Only BDI		12	0.99	0.58-1.40	75	52-85		2.82
Only low risk of bias		9	0.34	0.22-0.46	32	0-68		9.49
Subgroup analyses								
Target group	Adults in general	15	0.70	0.44 - 0.96	75	56-84	0.79	4.18
	Older adults	6	0.91	0.30-1.51	91	84-94		3.10
	Other	6	0.81	0.29-1.33	86	69-92		3.53
Diagnosis	Diagnosed mood dis	13	0.76	0.45-1.07	81	67-87	0.87	3.80
	Cut-off	14	0.80	0.49-1.11	85	75–89		3.58
Recruitment	Community	12	1.08	0.73-1.43	75	52-85	0.001	2.56
	Clinical	5	0.27	0.00-0.55	42	0-77		12.25
	Other	10	0.74	0.35-1.13	90	85-93		3.92
Type of PST	Extended	9	1.06	0.58-1.54	83	68-90	0.14	2.62
	Brief	13	0.74	0.37-1.11	89	83-92		3.92
	Self-examination	5	0.55	0.35-0.75	26	0–73		5.51
Format	Individual	11	0.51	0.23-0.79	84	72-89	0.002	6.01
	Group	8	1.56	1.14-1.97	52	0-77		1.78
	GSH/other	8	0.55	0.39-0.72	13	0-62		5.51
Country	North America	17	1.04	0.66 - 1.42	86	78-90	0.03	2.67
	Europe	9	0.54	0.29-0.79	81	64-88		5.63
Control group	Waiting list	14	0.98	0.67-1.30	74	52-83	0.004	2.85
	Care-as-usual	7	0.86	0.29-1.42	93	88-95		3.30
	Other	6	0.34	0.12-0.56	50	0–78		9.49
Risk of bias	0–2	14	1.30	0.87 - 1.72	77	60-85	0.000	2.11
	3-4	13	0.44	0.23-0.65	80	65–87		7.11
PST versus control at fol	low-up							
All studies		4	0.35	0.14-0.56	18	0–73		9.19
PST vs Other therapies								
All studies		12	0.18	0.01-0.35	27	0-63		19.00
Subgroup analyses								
Risk of bias	0-2 (high RoB)	9	0.23	-0.04-0.49	21	0-63	0.66	14.59
	3-4 (low RoB)	3	0.14	-0.11-0.40	59	0-86		24.82
Allegiance	Yes	6	0.31	0.02-0.61	34	0-73	0.22	10.52
	No	6	0.07	-0.11-0.25	0	0-61		51.09
PST vs ADM								
All studies		6	0.09	-0.13-0.30	40	0-75		39.40

Abbreviations: ADM: Anti-Depressant Medication; BDI: Beck Depression Inventory; CI: Confidence interval; GSH: Guided Self-Help; HAMD: Hamilton Rating Scale for Depression; N<sub>comp</sub>: number of comparisons; NNT: Numbers-needed-to-treat; PST: Problem Solving Therapy; RoB: Risk of Bias.

We also found that the set of high-quality studies resulted in a low level of heterogeneity, although there was still some uncertainty around this low level. But overall this set of high-quality studies was consistent in pointing a small effect size, with no large deviations from that. Most of the heterogeneity was introduced by the studies with low or uncertain quality, which resulted in levels of heterogeneity of up to 80%. This in line with our previous meta-analysis on problemsolving [25], where we also found a high level of heterogeneity, but could not find explanations for that in subgroup analyses. The number of high-quality studies was too small to examine whether their characteristics differed from studies of lower-qualities.

We found no significant difference between the three types of PST that we examined. However, the extended PST with 10 or more sessions did result in a considerably larger effect size, although that difference was not significant. The difference between extended and the other two types of PST may not have reached significance because of low statistical power. We had certainly too little power to examine a possible difference between the three types in high-

quality studies. So it remains uncertain whether there is difference between these types of PST.

In the draft NICE treatment guidelines for depression [45] PST is not considered as a separate type of treatment and is included in the broader "family" of cognitive behavioral therapies, together with rational emotive behavior therapy and third-wave therapies. Although we do think that PST can be seen as a member of a broader "family" of cognitive behavioral therapies, we think this can be easily disputed. Cognitive restructuring is typically considered to be the core of cognitive behavioral therapies or at least one of the core elements. In PST, however, problem solving skills are the core of the treatment, and cognitive restructuring is not included in most of the PST manuals. We think therefore, that the NICE guidelines have missed an opportunity to examine the contribution of PST to treatments of depression. Because PST is included in cognitive behavioral therapy there is a risk that clinicians will be inclined not to use it anymore, while it still is one of the best examined therapies for depression.

a according to the random effects model.

b The p-values in this column indicate whether the difference between the effect sizes in the subgroups is significant.

<sup>&</sup>lt;sup>c</sup> Outliers were: Alexopoulos, 2016; Barret, 2001; Dowrick, 2000; Gellis, 2010; one of the comparisons from Nezu et al., 1986; one of the comparisons from Nezu et al., 1989; Vazquez, 2013; Williams et al., 2000.

**Table 3**Standardized regression coefficients of characteristics of studies on problem solving therapy and other psychological treatments of adult depression: Multivariate metaregression analyses.

		Full model			Parsimonious model			
		Coeff.	SE	p				
Recruitment	Community	Ref.						
	Clinical samples	-0.14	0.09	0.13				
	Other	-0.01	0.08	0.92				
Diagnosis vs cut-off		-0.11	0.08	0.92				
Туре	PST	Ref.			Ref.			
	BAT	0.07	0.18	0.70	0.08	0.18	0.65	
	Dynamic	-0.24	0.21	0.26	-0.23	0.20	0.24	
	CBT	-0.10	0.12	0.42	-0.09	0.12	0.44	
	IPT	-0.21	0.16	0.20	-0.19	0.16	0.25	
	Supportive	-0.11	0.18	0.54	-0.07	0.17	0.68	
	Other	-0.12	0.14	0.40	-0.14	0.13	0.30	
	Third wave	0.01	0.17	0.96	0.00	0.17	0.98	
Format	Individual	Ref.						
	Group	-0.03	0.08	0.72				
	Guided self-help	-0.04	0.10	0.68				
	Other	-0.20	0.14	0.15				
Number of sessions (continuous)		0.00	0.01	0.81				
Risk of bias (continuous)		-0.12	0.03	< 0.001	-0.11	0.02	< 0.001	
Control group	Waiting list	Ref.			Ref.			
0 1	Care as usual	-0.17	0.09	0.05	-0.19	0.07	0.01	
	Other	-0.30	0.09	< 0.001	-0.30	0.09	< 0.001	
Western vs non-Western country		0.43	0.10	< 0.001	0.43	0.09	< 0.001	
Intercept		1.30	0.15	< 0.001	1.15	0.13	< 0.001	
R <sup>2</sup> analog		0.24			0.24			

Abbreviations: BAT: Behavioral Activation Therapy; CBT: Cognitive Behavior Therapy; Coeff: Regression Coefficient; HAMD: Hamilton Rating Scale for Depression; IPT: Interpersonal Psychotherapy; p: this p-value indicates whether the regression coefficient of the subgroup differs significantly from the reference group; PST: Problem Solving Therapy; Ref: Reference group; SE: Standard Error.

This study had several limitations. The most important one is that we could include only a relatively small sample of studies, and less than 10 studies of high-quality. This resulted in low power to examine the effects and moderators of the effects of PST. Another limitation is that hardly any study examined the long-term effects of PST. We also found considerable indications for publication bias. And in the studies comparing PST with other psychotherapies we found researcher allegiance in more than half of the studies, affecting the value of these studies.

Despite these limitations we can conclude that PST is probably an effective treatment of depression, with effect sizes that are small, but comparable to those found for other psychological treatments of depression.

#### **Conflicts of interest**

None.

#### Funding

No grant from funding agencies in the public, commercial, or not-for-profit sectors was received for this study.

#### Acknowledgements

None.

## Appendix A. Supplementary data

Supplementary data associated with this article can be found, in the online version, at https://doi.org/10.1016/j.eurpsy.2017.11.006.

#### References

- [1] Cuijpers P, Sijbrandij M, Koole SL, Andersson G, Beekman AT, Reynolds 3rd CF. The efficacy of psychotherapy and pharmacotherapy in treating depressive and anxiety disorders: a meta-analysis of direct comparisons. World Psychiatry 2013;12(June (2)):137–48.
- [2] Churchill R, Hunot V, Corney R, Knapp M, McGuire H, Tylee A, et al. A systematic review of controlled trials of the effectiveness and cost-effectiveness of brief psychological treatments for depression. Health Technol Assessm 2001;5(35):1–173.
- [3] Cuijpers P, Geraedts AS, van Oppen P, Andersson G, Markowitz JC, van Straten A. Interpersonal psychotherapy for depression: a meta-analysis. Am J Psychiatry 2011;168(June (6)):581–92.
- [4] Cuijpers P, Donker T, Weissman MM, Ravitz P, Cristea IA. Interpersonal psychotherapy for mental health problems: a comprehensive meta-analysis. Am J Psychiatry 2016;173(7):680–7.
- [5] Cuijpers P, van Straten A, Warmerdam L. Behavioral activation treatments of depression: a meta-analysis. Clin Psychol Rev 2007;27(April (3)):318–26.
- [6] Ekers D, Richards D, Gilbody S. A meta-analysis of randomized trials of behavioural treatment of depression. Psychol Med 2008;38(05):611–23.
- [7] Driessen E, Hegelmaier LM, Abbass AA, Barber JP, Dekker JJM, Van HL, et al. The efficacy of short-term psychodynamic psychotherapy for depression: a metaanalysis update. Clin Psychol Rev 2015;42(August):1–15.
- [8] Leichsenring F, Rabung S. Effectiveness of long-term psychodynamic psychotherapy: a meta-analysis. JAMA 2008;300(13):1551-65.
- [9] Cuijpers P, Driessen E, Hollon SD, van Oppen P, Barth J, Andersson G. The efficacy of non-directive supportive therapy for adult depression: a metaanalysis. Clin Psychol Rev 2012;32(June (4)):280–91.
- [10] Cuijpers P, Turner EH, Koole SL, van Dijke A, Smit F. What is the threshold for a clinically relevant effect? The case of major depressive disorders. Depression Anxiety 2014;31(May (5)):374–8.
- [11] Barth J, Munder T, Gerger H, Nuesch E, Trelle S, Znoj H, et al. Comparative efficacy of seven psychotherapeutic interventions for patients with depression: a network meta-analysis. PLoS Med 2013:10(5):e1001454.
- [12] Cuijpers P, van Straten A, Warmerdam L. Are individual and group treatments equally effective in the treatment of depression in adults?: a meta-analysis. Eur J Psychiatry 2008;22(1):38–51.
- [13] Cuijpers P, Donker T, van Straten A, Li J, Andersson G. Is guided self-help as effective as face-to-face psychotherapy for depression and anxiety disorders?

- A systematic review and meta-analysis of comparative outcome studies. Psychol Med 2010;40(December (12)):1943–57.
- [14] Cuijpers P, Donker T, Johansson R, Mohr DC, van Straten A, Andersson G. Self-guided psychological treatment for depressive symptoms: a meta-analysis. PLoS One 2011;6(6):e21274.
- [15] Cuijpers P, van Straten A, Smit F, Andersson G. Is psychotherapy for depression equally effective in younger and older adults? A meta-regression analysis. Int Psychogeriatr 2009;21(February (1)):16–24.
- [16] Cuijpers P, van Straten A, Smit F. Psychological treatment of late-life depression: a meta-analysis of randomized controlled trials. Int J Geriatr Psychiatry 2006;21(December (12)):1139–49.
- [17] Weisz JR, Kuppens S, Eckshtain D, Ugueto AM, Hawley KM, Jensen-Doss A. Performance of evidence-based youth psychotherapies compared with usual clinical care: a multilevel meta-analysis. JAMA Psychiatry 2013;70(July (7)):750-61.
- [18] Cuijpers P, Brannmark JG, van Straten A. Psychological treatment of post-partum depression: a meta-analysis. J Clin Psychol 2008;64(January (1)):103-18.
- [19] Cuijpers P, Cristea IA, Elbert DD, Koot HM, Auerbach RP, Bruffaerts R, et al. Psychological treatment of depression in college students: a metaanalysis. Depression Anxiety 2015;33(5):400–14.
- [20] van Straten A, Geraedts A, Verdonck-de Leeuw I, Andersson G, Cuijpers P. Psychological treatment of depressive symptoms in patients with medical disorders: a meta-analysis. J Psychosom Res 2010;69(July (1)):23–32.
- [21] D'zurilla TJ, Goldfried MR. Problem solving and behavior modification. J Abnorm Psychol 1971;78(1):107–26.
- [22] Nezu AM. Efficacy of a social problem-solving therapy approach for unipolar depression. J Cons Clin Psychol 1986;54(2):196–202.
- [23] Nezu AM, Perri MG. Social problem-solving therapy for unipolar depression: an initial dismantling investigation. J Cons Clin Psychol 1989;57(3):408–13.
- [24] Bell AC, D'Zurilla TJ. Problem-solving therapy for depression: a meta-analysis. Clin Psychol Rev 2009;29(4):348–53.
- [25] Cuijpers P, van Straten A, Warmerdam L. Problem solving therapies for depression: a meta-analysis. Eur Psychiatry 2007;22(January (1)):9–15.
- [26] Malouff JM, Thorsteinsson EB, Schutte NS. The efficacy of problem solving therapy in reducing mental and physical health problems: a meta-analysis. Clin Psychol Rev 2007;27(1):46–57.
- [27] Kirkham JG, Choi N, Seitz DP. Meta-analysis of problem solving therapy for the treatment of major depressive disorder in older adults. Int J Geriatr Psychiatry 2016;31(5):526–35.
- [28] Cuijpers P, van Straten A, Warmerdam L, Andersson G. Psychological treatment of depression: a meta-analytic database of randomized studies. BMC Psychiatry 2008;8(1):36.
- [29] Cuijpers P. Four decades of outcome research on psychotherapies for adult depression: an overview of a series of meta-analyses. Can Psychol 2017;58(1):7–19.
- [30] Cuijpers P, Karyotaki E, Reijnders M, Purgato M, Barbui C. Psychotherapies for depression in low- and middle-income countries: a meta-analysis. World Psychiatry 2017, accepted for publication.
- [31] Higgins JPT, Altman DG, Gøtzsche PC, Jüni P, Moher D, Oxman AD, et al. The Cochrane Collaboration's tool for assessing risk of bias in randomised trials. BMJ 2011;343:d5928.
- [32] Bowman V, Ward LC, Bowman D, Scogin F. Self-examination therapy as an adjunct treatment for depressive symptoms in substance abusing patients.
- Addict Behav 1996;21(February):129–33.

  [33] Higgins JPT, Thompson SG, Deeks JJ, Altman DG. Measuring inconsistency in meta-analyses. BMJ 2003;327(7414):557–60.
- [34] Duval S, Tweedie R. Trim and fill: a simple funnel-plot-based method of testing and adjusting for publication bias in meta-analysis. Biometrics 2000;56(2):455–63.
- [35] Beck AT, Ward CH, Mendelson M, Mock J, Erbaugh J. An inventory for measuring depression. Arch Gen Psychiatry 1961;4:561–71.
- [36] Beck AT, Steer RA, Brown GK. BDI-II. Beck depression inventory second edition. Manual. San Antonio: Psychological Corporation; 1996.
- [37] Hamilton M. A rating scale for depression. J Neurol Neurosurg Psychiatr 1960:23:56–62.
- [38] Furukawa TA. From effect size into number needed to treat. Lancet 1999:353(9165):1680.
- [39] Cuijpers P, Karyotaki E, Weitz E, Andersson G, Hollon SD, van Straten A. The effects of psychotherapies for major depression in adults on remission, recovery and improvement: a meta-analysis. J Affect Disord 2014;159(April):118– 26
- [40] Ioannidis JPA, Patsopoulos NA, Evangelou E. Uncertainty in heterogeneity estimates in meta-analyses. BMJ 2007;335(7626):914–6.
- [41] Orsini N, Bottai M, Higgins J, Buchan I, et al. Heterogi: Stata module to quantify heterogeneity in a meta-analysis. Statistical Software Components [Internet]; 2006 Available from:https://ideas.repec.org/c/boc/bocode/s449201.html.
- [42] Choi NG, Marti CN, Bruce ML, Hegel MT. Depression in homebound older adults: problem-solving therapy and personal and social resourcefulness. Beh Ther 2013;44(September):489–500.
- [43] Cuijpers P, van Straten A, Bohlmeijer E, Hollon SD, Andersson G. The effects of psychotherapy for adult depression are overestimated: a metaanalysis of study quality and effect size. Psychol Med 2010;40(February (2)):211–23.
- [44] Cuijpers P, Smit F, Bohlmeijer E, Hollon SD, Andersson G. Efficacy of cognitivebehavioural therapy and other psychological treatments for adult depression:

- meta-analytic study of publication bias. Br J Psychiatry 2010;196(March (3)):173–8.
- [45] National Guideline Alliance. Depression in adults: treatment and management; Full guideline; draft for consultation; National Institute for Health and Care Excellence, Version 1.0. London, UK, NICE, 2017.
- [46] Alexopoulos GS, Raue P, Arean P. Problem-solving therapy versus supportive therapy in geriatric major depression with executive dysfunction. Am J Geriatr Psychiatry 2003;11(February):46–52.
- [47] Alexopoulos GS, Raue PJ, Kiosses DN, Mackin RS, Kanellopoulos D, McCulloch C, et al. Problem-solving therapy and supportive therapy in older adults with major depression and executive dysfunction: effect on disability. Arch Gen Psychiatry 2011;68:33–41.
- [48] Alexopoulos GS, Raue PJ, McCulloch C, Kanellopoulos D, Seirup JK, Sirey JA, et al. Clinical case management versus case management with problem-solving therapy in low-income, disabled elders with major depression: a randomized clinical trial. Am J Geriatr Psychiatry 2016;24(1):50–9.
- [49] Arean PA, Perri MG, Nezu AM, Schein RL, Christopher F, Joseph TX. Comparative effectiveness of social problem-solving therapy and reminiscence therapy as treatments for depression in older adults. J Cons Clin Psychol 1993;61(December):1003–10.
- [50] Barrett JE, Williams Jr JW, Oxman TE, Frank E, Katon W, Sullivan M, et al. Treatment of dysthymia and minor depression in primary care: a ramdomized trial in patients aged 18 to 59 years. J Fam Pract 2001;50:405–12.
- [51] Bowman D, Scogin F, Lyrene B. The efficacy of self-examination therapy and cognitive bibliotherapy in the treatment of mild to moderate depression. Psychother Res 1995;5(2):131–40.
- [52] Chibanda D, Shetty AK, Tshimanga M, Woelk G, Stranix-Chibanda L, Rusakaniko S. Group problem-solving therapy for postnatal depression among HIVpositive and HIV-negative mothers in Zimbabwe. J Int Assoc Provid AIDS Care 2014;13(August):335–41.
- [53] Dowrick C, Dunn G, Ayuso-Mateos JL, Dalgard OS, Page H, Lehtinen V. Problem solving treatment and group psychoeducation for depression: multicentre randomised controlled trial Outcomes of Depression International Network [ODIN] Group. BMJ 2000;321:1450-4.
- [54] Ebert DD, Lehr D, Boss L, Riper H, Cuijpers P, Andersson G, et al. Efficacy of an internet-based problem-solving training for teachers: results of a randomized controlled trial. Scand J Work Environ Health 2014;40(November (6)):582–96.
- [55] Gellis ZD, Bruce ML. Problem solving therapy for subthreshold depression in home healthcare patients with cardiovascular disease. Am J Geriatr Psychiatry 2010;18(June):464–74.
- [56] Hopko DR, Armento ME, Robertson SM, Ryba MM, Carvalho JP, Colman LK, et al. Brief behavioral activation and problem-solving therapy for depressed breast cancer patients: randomized trial. J Cons Clin Psychol 2011;79(December):834–49.
- [57] Kiosses DN, Arean PA, Teri L, Alexopoulos GS. Home-delivered problem adaptation therapy (PATH) for depressed, cognitively impaired, disabled elders: a preliminary study. Am J Geriatr Psychiatry 2010;18(November):988–98.
- [58] Kleiboer A, Donker T, Seekles W, van Straten A, Riper H, Cuijpers P. A randomized controlled trial on the role of support in Internet-based problem solving therapy for depression and anxiety. Beh Res Ther 2015;72:63–71.
- [59] Lexis MA, Jansen NW, Huibers MJ, Amelsvoort LG, Berkouwer A, Tjin ATG, et al. Prevention of long-term sickness absence and major depression in high-risk employees: a randomised controlled trial. Occup Environ Med 2011:68:400–7.
- [60] Lynch DJ, Tamburrino MB, Nagel R. Telephone counseling for patients with minor depression: preliminary findings in a family practice setting. J Fam Pract 1997;44(March):293–8.
- [61] Lynch D, Tamburrino M, Nagel R, Smith MK. Telephone-based treatment for family practice patients with mild depression. Psychol Rep 2004:94(June):785–92.
- [62] Malouff JM, Lanyon RI, Schutte NS. Effectiveness of a brief group RET treatment for divorce-related dysphoria. J Rational-Emot Cogn-Beh Ther 1988;6(3):162–71
- [63] Mynors-Wallis LM, Gath DH, Lloyd-Thomas AR, Tomlinson D. Randomised controlled trial comparing problem solving treatment with amitriptyline and placebo for major depression in primary care. BMJ 1995;310(6977):441-5.
- [64] Mynors-Wallis LM, Gath DH, Day A, Baker F. Randomised controlled trial of problem solving treatment, antidepressant medication, and combined treatment for major depression in primary care. BMJ 2000;320(January):26-30.
- [65] Nollett CL, Bray N, Bunce C, Casten RJ, Edwards RT, Hegel MT, et al. Depression in Visual Impairment Trial (DEPVIT): a randomized clinical trial of depression treatments in people with low vision. Invest Ophthalm Visual Sci 2016;57(10):4247–54.
- [66] Schmitt SG. Clinical depression: a comparative outcome study of two treatment approaches. Teaneck, New Jersey: Fairleigh Dickinson University (Teaneck/Hackensack Campus); 1988.
- [67] Strong V, Waters R, Hibberd C, Murray G, Wall L, Walker J, et al. Management of depression for people with cancer (SMaRT oncology 1): a randomised trial. Lancet 2008;372(July):40–8.
- [68] Teri L, Logsdon RG, Uomoto J, McCurry SM. Behavioral treatment of depression in dementia patients: a controlled clinical trial. J Gerontol B Psychol Sci Soc Sci 1997;52(July):159–66.
- [69] Unlu Ince B, Cuijpers P, van't Hof E, van Ballegooijen W, Christensen H, Riper H. Internet-based, culturally sensitive, problem-solving therapy for Turkish

- migrants with depression: randomized controlled trial. J Med Internet Res
- 2013;15(10):e227.

  [70] Vázquez González FL, Otero Otero P, Torres Iglesias A, García EH, Seoane VB, Fernández OD. A brief problem-solving indicated-prevention intervention for prevention of depression in nonprofessional caregivers. Psicothema 2013;25:87-92.
- [71] Warmerdam L, van Straten A, Twisk J, Riper H, Cuijpers P. Internet-based treatment for adults with depressive symptoms: randomized controlled trial. J Med Int Res 2008;10(4):e44.
- [72] Williams JW, Barrett J, Oxman T, Frank E, Katon W, Sullivan M, et al. Treatment of dysthymia and minor depression in primary care: a randomized controlled trial in older adults. JAMA 2000;284:1519-26.