#### VIMPAT® (lacosamide) Tablets, CV VIMPAT® (lacosamide) Injection, CV Brief Summary of Full Prescribing Information (See Package Insert for Full Prescribing Information)

Rx Only

#### INDICATIONS AND USAGE

#### Partial-Onset Seizures

VIMPAT (lacosamide) tablets are indicated as adjunctive therapy in the treatment of partial-onset seizures in patients with epilepsy aged 17 years and older.

VIMPAT (lacosamide) injection for intravenous use is indicated as adjunctive therapy in the treatment of partial-onset seizures in patients with epilepsy aged 17 years and older when oral administration is temporarily not feasible.

#### **CONTRAINDICATIONS**

None

#### **WARNINGS AND PRECAUTIONS**

#### Suicidal Behavior and Ideation

Antiepileptic drugs (AEDs), including VIMPAT, increase the risk of suicidal thoughts or behavior in patients taking these drugs for any indication. Patients treated with any AED for any indication should be monitored for the emergence or worsening of depression, suicidal thoughts or behavior, and/or any unusual changes in mood or behavior.

Pooled analyses of 199 placebo-controlled clinical trials (mono- and adjunctive therapy) of 11 different AEDs showed that patients randomized to one of the AEDs had approximately twice the risk (adjusted Relative Risk 1.8, 95% Cl:1.2, 2.7) of suicidal thinking or behavior compared to patients randomized to placebo. In these trials, which had a median treatment duration of 12 weeks, the estimated incidence of suicidal behavior or ideation among 27,863 AED-treated patients was 0.43%, compared to 0.24% among 16,029 placebo-treated patients, representing an increase of approximately one case of suicidal thinking or behavior for every 530 patients treated. There were four suicides in drug-treated patients in the trials and none in placebo-treated patients, but the number of events is too small to allow any conclusion about drug effect on suicide.

The increased risk of suicidal thoughts or behavior with AEDs was observed as early as one week after starting treatment with AEDs and persisted for the duration of treatment assessed. Because most trials included in the analysis did not extend beyond 24 weeks, the risk of suicidal thoughts or behavior beyond 24 weeks could not be assessed.

The risk of suicidal thoughts or behavior was generally consistent among drugs in the data analyzed. The finding of increased risk with AEDs of varying mechanisms of action and across a range of indications suggests that the risk applies to all AEDs used for any indication. The risk did not vary substantially by age (5-100 years) in the clinical trials analyzed.

Table 1 shows absolute and relative risk by indication for all evaluated AEDs.

Table 1 Risk by indication for antiepileptic drugs in the pooled analysis

Indication	Placebo Patients with Events Per 1000 Patients	Drug Patients with Events Per 1000 Patients	Relative Risk: Incidence of Events in Drug Patients/ Incidence in Placebo Patients	Risk Difference: Additional Drug Patients with Events Per 1000 Patients
Epilepsy	1.0	3.4	3.5	2.4
Psychiatric	5.7	8.5	1.5	2.9
*Other	1.0	1.8	1.9	0.9
Total	2.4	4.3	1.8	1.9

The relative risk for suicidal thoughts or behavior was higher in clinical trials for epilepsy than in clinical trials for psychiatric or other conditions, but the absolute risk differences were similar.

Anyone considering prescribing VIMPAT or any other AED must balance this risk with the risk of untreated illness. Epilepsy and many other illnesses for which antiepileptics are prescribed are themselves associated with morbidity and mortality and an increased risk of suicidal thoughts and behavior. Should suicidal thoughts and behavior emerge during treatment, the prescriber needs to consider whether the emergence of these symptoms in any given patient may be related to the illness being treated.

Patients, their caregivers, and families should be informed that AEDs increase the risk of suicidal thoughts and behavior and should be advised of the need to be alert for the emergence or worsening of the signs and symptoms of depression, any unusual changes in mood or behavior, or the emergence of suicidal thoughts, behavior, or thoughts about self-harm. Behaviors of concern should be reported immediately to healthcare providers.

#### **Dizziness and Ataxia**

Patients should be advised that VIMPAT may cause dizziness and ataxia. Accordingly, they should be advised not to drive a car or to operate other complex machinery until they are familiar with the effects of VIMPAT on their ability to perform such activities.

In patients with partial-onset seizures taking 1 to 3 concomitant AEDs, dizziness was experienced by 25% of patients randomized to the recommended doses (200 to 400 mg/day) of VIMPAT (compared with 8% of placebo patients) and was the adverse event most frequently leading to discontinuation (3%). Ataxia was experienced by 6% of patients randomized to the recommended doses (200 to 400 mg/day) of VIMPAT (compared to 2% of placebo patients). The onset of dizziness and ataxia was most commonly observed during titration. There was a substantial increase in these adverse events at doses higher than 400 mg/day. [see Adverse Reactions/Table 2 (6.1]]

#### **Cardiac Rhythm and Conduction Abnormalities**

#### PR interval prolongation

Dose-dependent prolongations in PR interval with VIMPAT have been observed in clinical studies in patients and in healthy volunteers [see Clinical Pharmacology (12.2) in Full Prescribing Information]. In clinical trials in patients with partial-onset epilepsy, asymptomatic first-degree atrioventricular (AV) block was observed as an adverse reaction in 0.4% (4/944) of patients randomized to receive VIMPAT and 0% (0/364) of patients randomized to receive placebo. In clinical trials in patients with diabetic neuropathy, asymptomatic first-degree AV block was observed as an adverse reaction in 0.5% (5/1023) of patients receiving VIMPAT and 0% (0/291) of patients receiving placebo. When VIMPAT is given with other drugs that prolong the PR interval, further PR prolongation is possible.

VIMPAT should be used with caution in patients with known conduction problems (e.g. marked first-degree AV block, second-degree or higher AV block and sick sinus syndrome without pacemaker), or with severe cardiac disease such as myocardial ischemia or heart failure. In such patients, obtaining an ECG before beginning VIMPAT, and after VIMPAT is titrated to steady-state, is recommended.

#### Atrial fibrillation and Atrial flutter

In the short-term investigational trials of VIMPAT in epilepsy patients, there were no cases of atrial fibrillation or flutter. In patients with diabetic neuropathy, 0.5% of patients treated with VIMPAT experienced an adverse reaction of atrial fibrillation or atrial flutter, compared to 0% of placebo-treated patients. VIMPAT administration may predispose to atrial arrhythmias (atrial fibrillation or flutter), especially in patients with diabetic neuropathy and/or cardiovascular disease. Patients should be made aware of the symptoms of atrial fibrillation and flutter (e.g., palpitations, rapid pulse, shortness of breath) and told to contact their physician should any of these symptoms

#### **Syncope**

In the short-term controlled trials of VIMPAT in epilepsy patients with no significant system illnesses, there was no increase in syncope compared to placebo. In the short-term controlled trials of VIMPAT in patients with diabetic neuropathy, 1.2% of patients who were treated with VIMPAT reported an adverse reaction of syncope or loss of consciousness, compared to 0% of placebo-treated patients with diabetic neuropathy. Most of the cases of syncope were observed in patients receiving doses above 400 mg/day. The cause of syncope was not determined in most cases. However, several were associated with either changes in orthostatic blood pressure, atrial flutter/fibrillation (and associated tachycardia), or bradycardia.

#### Withdrawal of Antiepileptic Drugs (AEDs)

As with all AEDs, VIMPAT should be withdrawn gradually (over a minimum of 1 week) to minimize the potential of increased seizure frequency in patients with seizure disorders.

#### **Multiorgan Hypersensitivity Reactions**

One case of symptomatic hepatitis and nephritis was observed among 4011 subjects exposed to VIMPAT during clinical development. The event occurred in a healthy volunteer, 10 days after stopping VIMPAT treatment. The subject was not taking any concomitant medication and potential known viral etiologies for hepatitis were ruled out. The subject fully recovered within a month, without specific treatment. The case is consistent with a delayed multiorgan hypersensitivity reaction. Additional potential cases included 2 with rash and elevated liver enzymes and 1 with myocarditis and hepatitis of uncertain etiology.

Multiorgan hypersensitivity reactions (also known as <u>Drug Reaction with Eosinophilia</u> and <u>Systemic Symptoms</u>, or DRESS) have been reported with other anticonvulsants and typically, although not exclusively, present with fever and rash associated with other organ system involvement, that may or may not include eosinophilia, hepatitis, in physical properties, lymphadenopathy, and/or myocarditis. Because this disorder is variable in its expression, other organ system signs and symptoms not noted here may occur. If this reaction is suspected, VIMPAT should be discontinued and alternative treatment started.

#### **ADVERSE REACTIONS**

Because clinical trials are conducted under widely varying conditions, adverse reaction rates observed in the clinical trials of a drug cannot be directly compared to rates in the clinical trials of another drug and may not reflect the rates observed in practice.

In all controlled and uncontrolled trials in patients with partial-onset seizures, 1327 patients have received VIMPAT of whom 1000 have been treated for longer than 6 months and 852 for longer than 12 months.

#### **Clinical Trials Experience**

#### **Controlled Trials**

#### Adverse reactions leading to discontinuation

In controlled clinical trials, the rate of discontinuation as a result of an adverse event was 8% and 17% in patients randomized to receive VIMPAT at the recommended doses of 200 and 400 mg/day, respectively, 29% at 600 mg/day, and 5% in patients randomized to receive placebo. The adverse events most commonly (>1% in the VIMPAT total group and greater than placebo) leading to discontinuation were dizziness, ataxia, vomiting, diplopia, nausea, vertigo, and vision blurred.

#### Most common adverse reactions

Table 2 gives the incidence of treatment-emergent adverse events that occurred in ≥2% of adult patients with partial-onset seizures in the total VIMPAT group and for which the incidence was greater than placebo. The majority of adverse events in the VIMPAT patients were reported with a maximum intensity of 'mild' or 'moderate'.

Table 2: Treatment-Emergent Adverse Event Incidence in Double-Blind, Placebo-Controlled Partial-Onset Seizure Trials (Events ≥2% of Patients in VIMPAT Total and More Frequent Than in the Placebo Group)

	4						
		VIMPAT	VIMPAT	VIMPAT	VIMPAT		
	Placebo	200 mg/day	400 mg/day	600 mg/day	TOTAL		
System Organ Class/	N=364	N=270	N=471	N=203	N=944		
Preferred Term	%	%	%	%	%		
Ear and labyrinth disorder							
Vertigo	1	5	3	4	4		
Eye disorders							
Diplopia	2	6	10	16	11		
Vision blurred	3	2	9	16	8		
Gastrointestinal disorders							
Nausea	4	7	11	17	11		
Vomiting	3	6	9	16	9		
Diarrhea	3	3	. 5	4	4		
General disorders and administration site conditions							
Fatigue	6	7	7	15	9		
Gait disturbance	<1	<1	2	4	2		
Asthenia	1	2	2	4	2		
Injury, poisoning and procedural complications							
Contusion	3	3	4	2	3		
Skin laceration	2	2	3	3	3		
Nervous system disorders							
Dizziness	8	16	30	53	31		
Headache	9	11	14	12	13		
Ataxia	2	4	7	15	8		
Somnolence	5	5	8	8	7		
Tremor	4	4	6	12	7		
Nystagmus	4	2	5	10	5		
Balance disorder	0	1	5	6	4		
Memory impairment	2	1	2	6	2		
Psychiatric disorders							
Depression	1	2	2	2	2		
Skin and subcutaneous disorders							
Pruritus	1	3	2	3	2		

#### Laboratory abnormalities

Abnormalities in liver function tests have been observed in controlled trials with VIMPAT in adult patients with partial-onset seizures who were taking 1 to 3 concomitant anti-epileptic drugs. Elevations of ALT to ≥3× ULN occurred in 0.7% (7/935) of VIMPAT patients and 0% (0/356) of placebo patients. One case of hepatitis with transaminases >20x ULN was observed in one healthy subject 10 days after VIMPAT treatment completion, along with nephritis (proteinuria and urine casts). Serologic studies were negative for viral hepatitis. Transaminases returned to normal within one month without specific treatment. At the time of this event, bilirubin was normal. The hepatitis/nephritis was interpreted as a delayed hypersensitivity reaction to VIMPAT.

#### Other Adverse Reactions in Patients with Partial-Onset Seizures

The following is a list of treatment-emergent adverse events reported by patients treated with VIMPAT in all clinical trials in patients with partial-onset seizures, including controlled trials and long-term open-label extension trials. Events addressed in other tables or sections are not listed here. Events included in this list from the controlled trials occurred more frequently on drug than on placebo and were based on consideration of VIMPAT pharmacology, frequency above that expected in the population, seriousness, and likelihood of a relationship to VIMPAT. Events are further classified within system organ class.

Blood and lymphatic system disorders: neutropenia, anemia

Cardiac disorders: palpitations

Ear and labyrinth disorders: tinnitus

Gastrointestinal disorders: constipation, dyspepsia, dry mouth, oral hypoaesthesia General disorders and administration site conditions: irritability, pyrexia, feeling drunk Injury, poisoning, and procedural complications: fall

Musculoskeletal and connective tissue disorders: muscle spasms

Nervous system disorders: paresthesia, cognitive disorder, hypoaesthesia, dysarthria, disturbance in attention, cerebellar syndrome

Psychiatric disorders: confusional state, mood altered, depressed mood

#### Intravenous Adverse Reactions

Adverse reactions with intravenous administration generally appeared similar to those observed with the oral formulation, although intravenous administration was associated with local adverse events such as injection site pain or discomfort (2.5%), irritation (1%), and erythema (0.5%). One case of profound bradycardia (26 bpm: BP 100/60 mmHg) was observed in a patient during a 15 minute infusion of 150mg VIMPAT. This patient was on a beta-blocker. Infusion was discontinued and the patient experienced a rapid recovery.

#### Comparison of Gender and Race

The overall adverse event rate was similar in male and female patients. Although there were few non-Caucasian patients, no differences in the incidences of adverse events compared to Caucasian patients were observed.

#### **DRUG INTERACTIONS**

Drug-drug interaction studies in healthy subjects showed no pharmacokinetic interactions between VIMPAT and carbamazepine, valproate, digoxin, metformin, omeprazole, or an oral contraceptive containing ethinylestradiol and levonorgestrel. There was no evidence for any relevant drug-drug interaction of VIMPAT with common AEDs in the placebo-controlled clinical trials in patients with partial-onset seizures [see Clinical Pharmacology (12.3) in Full Prescribing Information)].

The lack of pharmacokinetic interaction does not rule out the possibility of pharmacodynamic interactions, particularly among drugs that affect the heart conduction system.

#### **USE IN SPECIFIC POPULATIONS**

#### Pregnancy

#### **Pregnancy Category C**

Lacosamide produced developmental toxicity (increased embryofetal and perinatal mortality, growth deficit) in rats following administration during pregnancy. Developmental neurotoxicity was observed in rats following administration during a period of postnatal development corresponding to the third trimester of human pregnancy. These effects were observed at doses associated with clinically relevant plasma exposures.

Lacosamide has been shown *in vitro* to interfere with the activity of collapsin response mediator protein-2 (CRMP-2), a protein involved in neuronal differentiation and control of axonal outgrowth. Potential adverse effects on CNS development can not be ruled out.

There are no adequate and well-controlled studies in pregnant women. VIMPAT should be used during pregnancy only if the potential benefit justifies the potential risk to the fetus.

Oral administration of lacosamide to pregnant rats (20, 75, or 200 mg/kg/day) and rabbits (6.25, 12.5, or 25 mg/kg/day) during the period of organogenesis did not produce any teratogenic effects. However, the maximum doses evaluated were limited by maternal toxicity in both species and embryofetal death in rats. These doses were associated with maternal plasma lacosamide exposures [area under the plasma-time concentration curve; (AUC)] ~2 and 1 times (rat and rabbit, respectively) that in

humans at the maximum recommended human dose (MRHD) of 400 mg/day.

When lacosamide (25, 70, or 200 mg/kg/day) was orally administered to rats throughout gestation, parturition, and lactation, increased perinatal mortality and decreased body weights were observed in the offspring at the highest dose. The noeffect dose for pre- and post-natal developmental toxicity in rats (70 mg/kg/day) was associated with a maternal plasma lacosamide AUC approximately equal to that in humans at the MRHD.

Oral administration of lacosamide (30, 90, or 180 mg/kg/day) to rats during the neonatal and juvenile periods of postnatal development resulted in decreased brain weights and long-term neurobehavioral changes (altered open field performance, deficits in learning and memory). The early postnatal period in rats is generally thought to correspond to late pregnancy in humans in terms of brain development. The no-effect dose for developmental neurotoxicity in rats was associated with a plasma lacosamide AUC approximately 0.5 times that in humans at the MRHD.

#### **Pregnancy Registry**

UCB, Inc. has established the UCB AED Pregnancy Registry to advance scientific knowledge about safety and outcomes in pregnant women being treated with VIMPAT. To ensure broad program access and reach, either a healthcare provider or the patient can initiate enrollment in the UCB AED Pregnancy Registry by calling 1-888-537-7734 (toll free).

Physicians are also advised to recommend that pregnant patients taking VIMPAT enroll in the North American Antiepileptic Drug Pregnancy Registry. This can be done by calling the toll free number 1-888-233-2334, and must be done by patients themselves. Information on the registry can also be found at the website http://www.aedpregnancyregistry.org/.

#### **Labor and Delivery**

The effects of VIMPAT on labor and delivery in pregnant women are unknown. In a pre- and post-natal study in rats, there was a tendency for prolonged gestation in all lacosamide treated groups at plasma exposures (AUC) at or below the plasma AUC in humans at the maximum recommended human dose of 400 mg/day.

#### **Nursing Mothers**

Studies in lactating rats have shown that lacosamide and/or its metabolites are excreted in milk. It is not known whether VIMPAT is excreted in human milk. Because many drugs are excreted into human milk, a decision should be made whether to discontinue nursing or to discontinue VIMPAT, taking into account the importance of the drug to the mother.

#### **Pediatric Use**

The safety and effectiveness of VIMPAT in pediatric patients <17 years have not been established.

Lacosamide has been shown *in vitro* to interfere with the activity of CRMP-2, a protein involved in neuronal differentiation and control of axonal outgrowth. Potential adverse effects on CNS development can not be ruled out. Administration of lacosamide to rats during the neonatal and juvenile periods of postnatal development resulted in decreased brain weights and long-term neurobehavioral changes (altered open field performance, deficits in learning and memory). The no-effect dose for developmental neurotoxicity in rats was associated with a plasma lacosamide exposure (AUC) approximately 0.5 times the human plasma AUC at the maximum recommended human dose of 400 mg/day.

#### **Geriatric Use**

There were insufficient numbers of elderly patients enrolled in partial-onset seizure trials (n=18) to adequately assess the effectiveness of VIMPAT in this population.

In healthy subjects, the dose and body weight normalized pharmacokinetic parameters AUC and  $C_{\text{max}}$  were approximately 20% higher in elderly subjects compared to young subjects. The slightly higher lacosamide plasma concentrations in elderly subjects are possibly caused by differences in total body water (lean body weight) and age-associated decreased renal clearance. No VIMPAT dose adjustment based on age is considered necessary. Caution should be exercised for dose titration in elderly patients.

#### **Patients with Renal Impairment**

A maximum dose of 300 mg/day is recommended for patients with severe renal impairment ( $CL_{CR} \le 30 mL/min$ ) and in patients with endstage renal disease. VIMPAT is effectively removed from plasma by hemodialysis. Following a 4-hour hemodialysis treatment, AUC of VIMPAT is reduced by approximately 50%.

Therefore dosage supplementation of up to 50% following hemodialysis should be considered. In all renal impaired patients, the dose titration should be performed with caution. [see *Dosage and Administration (2.2)* and *Clinical Pharmacology (12.3)* in Full Prescribing Information]

#### **Patients with Hepatic Impairment**

Patients with mild to moderate hepatic impairment should be observed closely during dose titration. A maximum dose of 300 mg/day is recommended for patients with mild to moderate hepatic impairment. The pharmacokinetics of lacosamide has not been evaluated in severe hepatic impairment. VIMPAT use is not recommended in patients with severe hepatic impairment. [see *Dosage and Administration (2.3)* and *Clinical Pharmacology (12.3)* in Full Prescribing Information] Patients with co-existing hepatic and renal impairment should be monitored closely during dose titration.

#### **DRUG ABUSE AND DEPENDENCE**

#### **Controlled Substance**

VIMPAT is a Schedule V controlled substance.

#### Abuse

In a human abuse potential study, single doses of 200 mg and 800 mg lacosamide produced euphoria-type subjective responses that differentiated statistically from placebo; at 800 mg, these euphoria-type responses were statistically indistinguishable from those produced by alprazolam, a Schedule IV drug. The duration of the euphoria-type responses following lacosamide was less than that following alprazolam. A high rate of euphoria was also reported as an adverse event in the human abuse potential study following single doses of 800 mg lacosamide (15% [5/34]) compared to placebo (0%) and in two pharmacokinetic studies following single and multiple doses of 300-800 mg lacosamide (ranging from 6% [2/33] to 25% [3/12]) compared to placebo (0%). However, the rate of euphoria reported as an adverse event in the VIMPAT development program at therapeutic doses was less than 1%.

#### Dependence

Abrupt termination of lacosamide in clinical trials with diabetic neuropathic pain patients produced no signs or symptoms that are associated with a withdrawal syndrome indicative of physical dependence. However, psychological dependence cannot be excluded due to the ability of lacosamide to produce euphoria-type adverse events in humans.

#### **OVERDOSAGE**

#### Signs, Symptoms, and Laboratory Findings of Acute Overdose in Humans

There is limited clinical experience with VIMPAT overdose in humans. The highest reported accidental overdose of VIMPAT during clinical development was 1200 mg/day which was non-fatal. The types of adverse events experienced by patients exposed to supratherapeutic doses during the trials were not clinically different from those of patients administered recommended doses of VIMPAT.

There has been a single case of intentional overdose by a patient who selfadministered 12 grams VIMPAT along with large doses of zonisamide, topiramate, and gabapentin. The patient presented in a coma and was hospitalized. An EEG revealed epileptic waveforms. The patient recovered 2 days later.

#### **Treatment or Management of Overdose**

There is no specific antidote for overdose with VIMPAT. Standard decontamination procedures should be followed. General supportive care of the patient is indicated including monitoring of vital signs and observation of the clinical status of patient. A Certified Poison Control Center should be contacted for up to date information on the management of overdose with VIMPAT.

Standard hemodialysis procedures result in significant clearance of VIMPAT (reduction of systemic exposure by 50% in 4 hours). Hemodialysis has not been performed in the few known cases of overdose, but may be indicated based on the patient's clinical state or in patients with significant renal impairment.

#### PATIENT COUNSELING INFORMATION

See FDA-approved Medication Guide and Patient Counseling Information section in the Full Prescribing Information.

VIMPAT tablets and VIMPAT injection



Manufactured for UCB, Inc. Smyrna, GA 30080

VIMPAT® is a registered trademark under license from Harris FRC Corporation and covered by one or more claims of U.S. Patent 38,551.

© 2009 UCB, Inc. All rights reserved. Printed in U.S.A. • VE198-0309


1E 01/2009 UCB, Inc.





## **NEW** for patients with epilepsy

Now, at the first sign of failure, count on VIMPAT—a first-in-class AED for the adjunctive treatment of partial-onset seizures.



- Patients achieved greater reduction in seizure frequency
- Proven efficacy with the broadest range of AEDs<sup>®</sup>
- Power that was generally well tolerated
- Introduce a novel mechanism of action<sup>2</sup>

AVAILABLE IN ORAL TABLETS AND IV INJECTION.



#### IMPORTANT SAFETY INFORMATION

VIMPAT® tablets are indicated as adjunctive therapy in the treatment of partial-onset seizures in patients with epilepsy who are 17 years and older. VIMPAT injection is indicated as short-term replacement when oral administration is temporarily not feasible in these patients. Patients should be advised that VIMPAT may cause dizziness, ataxia, and syncope. Caution is advised for patients with known cardiac conduction problems, who are taking drugs known to induce PR interval prolongation, or with severe cardiac disease. In patients with seizure disorders, VIMPAT should be gradually withdrawn to minimize the potential of increased seizure frequency. Multiorgan hypersensitivity reactions have been reported with antiepileptic drugs. If this reaction is suspected, treatment with VIMPAT should be discontinued.

AEDs increase the risk of suicidal behavior and ideation. Patients taking VIMPAT should be monitored for the emergence or worsening of depression, suicidal thoughts or behavior, and/or any unusual changes in mood or behavior.

The most common adverse reactions occurring in ≥10 percent of VIMPAT-treated patients, and greater than placebo, were diplopia, headache, dizziness, and nausea.

Please see adjacent page for Brief Summary of full Prescribing Information.

\*VIMPAT was tested with 2nd-generation AEDs including levetiracetam, lamotrigine, topiramate, oxcarbazepine, and zonisamide as well as 1st-generation AEDs such as carbamazepine, valproate, phenytoin, and phenobarbital.

References: 1. Data on file, UCB, Inc. 2. Beyreuther BK, Freitag J, Heers C, Krebsfänger N, Scharfenecker U, Stöhr T. Lacosamide: a review of preclinical properties. CNS Drug Reviews. 2007;13(1):21-42.




VIMPAT\* is a registered trademark under license from Harris FRC Corporation.


©2009, UCB, Inc., Smyrna, GA 30080
All rights reserved. Printed in U.S.A. VE150-1208
The Epilepsy Company is a trademark of the UCB Group of Companies.


# THE NEXT GENERATION OF BLACK BOOKS

## NOW AVAILABLE











## ORDER YOUR BLACK BOOK COPIES ONLINE

The Black Book of Psychotropic Dosing and Monitoring The Black Book of Insomnia The Black Book of Fibromyalgia The Black Book of ADHD The Black Book of Alzheimer's Disease

Spiral bound print versions of each Black Book are now available for only \$9.99 plus S & H, and interactive e-versions for your desktop and/or smart phone are coming soon. To order, please visit Customer Service at www.cnsspectrums.com

Please contact the publisher, dlb@mblcommunications.com, for more information or call 212-328-0800 x266



Publishers of PRIMARY PSYCHIATRY CNS SPECTRUMS

Psychiatry Weekly.



#### Editorial Questionnaire

Your comments are important to us. This form provides you with the opportunity to express your opinions. Our goal is to make CNS Spectrums your source for practical and clinical neuropsychiatric information. By filling out this Questionnaire, you enable us to incorporate your views about our editorial content in future issues. Please fill out this form in its entirety. Thank you. Name (please print) Address City State Zip Code E-mail Specialty Date Fax: 212-328-0600. Mail: CNS SPECTRUMS, 333 Hudson Street, 7th Floor, New York, NY 10013 1. On a scale of 1 to 5 (1=Poor, 5=Excellent), please indi-3. Please describe your reading pattern for this issue: cate your level of interest and/or satisfaction with the □ Read cover to cover editorial content in this issue. ☐ Skimmed table of contents ORIGINAL RESEARCH ☐ Read select items of interest □ 3  $\Box$  4 **5** □ 2 □ 1 ☐ Skimmed text CASE REPORTS □ Did not read □ 1 □ 2 □ 3 **4** □ 5 **DEPARTMENTS** 4. On a scale of 1 to 5 (1=Incomplete, 5=Comprehensive), how would you describe the depth of coverage for Editorial this issue? □ 1 □ 3  $\square$  2 4 **5** Pearls in Clinical Neuroscience □ 2 □ 3 □ 4 □ 5 □ 4  $\square$  2 □ 3 5 1 Clinical Updates in Neuropsychiatry

☐ 1 ☐ 2 ☐ 3 ☐ 4 ☐ 5 5. Any other comments about CNS Spectrums' editorial □ 1 content, design, or overall usefulness? Letter to the Editor □ 1 □ 2 □ 3 **4** □ 5 2. Which areas of neuropsychiatry would you like us to cover in the future? 6. Please indicate your title: □ Neurologist □ Psychiatrist □ Other Please select any of the following complimentary CD-ROMs which will be sent to you when available: **CME-ACCREDITED INTERACTIVE CD-ROMS** NON-CME INTERACTIVE CD-ROMS ☐ Adult Attention-Deficit/Hyperactivity Disorder and the ☐ Bridging the Clinical Gap: Managing Patients with Cooccurring Mood, Anxiety, and Alcohol Use Disorders Role of Depression □ Augmentation Strategies in the Treatment of Major ☐ Innovative Drug Delivery Systems in the Management Depressive Disorder of Anxiety ☐ Managing Parkinson's Disease with Continuous □ Long-Term Issues in the Treatment of Sleep Disorders Dopaminergic Stimulation □ The Treatment of Acute Agitation in Schizophrenia

## Order the following Black Books online at www.cnsspectrums.com

#### **CLINICAL HANDBOOKS**

The Black Book of Psychotropic Dosing and Monitoring— 12th Edition

The Black Book of Alzheimer's Disease—1st Edition

The Black Book of Insomnia—1st Edition

The Black Book of ADHD—1st Edition

The Black Book of Fibromyalgia—1st Edition

### Editorial Questionnaire

Your comments are important to us. This form provides you with the opportunity to express your opinions. Our goal is to make CNS Spectrums your source for practical and clinical neuropsychiatric information. By filling out this Questionnaire, you enable us to incorporate your views about our editorial content in future issues. Please fill out this form in its entirety. Thank you.							
Name (please print)							
Address							
City State	Zip Code						
E-mail Spec							
	8-0600. Mail: CNS SPECTRUMS, 333 Hudson Street, 7th Floor, New York, NY 10013						
1. On a scale of 1 to 5 (1=Poor, 5=Excellent), please indicate your level of interest and/or satisfaction with the editorial content in this issue.  ORIGINAL RESEARCH  1 2 3 4 5  CASE REPORTS  1 2 3 4 5  DEPARTMENTS  Editorial  1 2 3 4 5  Pearls in Clinical Neuroscience  1 2 3 4 5  Clinical Updates in Neuropsychiatry  1 1 2 3 4 5  Letter to the Editor  1 2 3 4 5  Letter to the Editor  1 2 3 4 5  Letter to the Editor  1 5 5  2. Which areas of neuropsychiatry would you like us to cover in the future?	3. Please describe your reading pattern for this issue:  Read cover to cover Skimmed table of contents Read select items of interest Skimmed text Did not read  4. On a scale of 1 to 5 (1=Incomplete, 5=Comprehensive), howwould you describe the depth of coverage for this issue?  1 2 3 4 5  5. Any other comments about CNS Spectrums' editorial content, design, or overall usefulness?						
	6. Please indicate your title:  ☐ Neurologist ☐ Psychiatrist ☐ Other						
when available:  CME-ACCREDITED INTERACTIVE CD-ROMS	nentary CD-ROMs which will be sent to you  NON-CME INTERACTIVE CD-ROMS						
☐ Adult Attention-Deficit/Hyperactivity Disorder and the Role of Depression	☐ Bridging the Clinical Gap: Managing Patients with Co- occurring Mood, Anxiety, and Alcohol Use Disorders						
☐ Augmentation Strategies in the Treatment of Major Depressive Disorder	☐ Innovative Drug Delivery Systems in the Management of Anxiety						
<ul> <li>☐ Managing Parkinson's Disease with Continuous</li> <li>☐ Dopaminergic Stimulation</li> <li>☐ The Treatment of Acute Agitation in Schizophrenia</li> </ul>	☐ Long-Term Issues in the Treatment of Sleep Disorders						
Order the following Black Books online at CLINICAL HANDBOOKS	www.cnsspectrums.com						
The Black Book of Psychotropic Dosing and Monitoring-	The Black Book of Insomnia—1st Edition						
12th Edition	The Black Book of ADHD—1st Edition						

CNS Spectr 14:7 392

The Black Book of ADHD—1st Edition

The Black Book of Fibromyalgia—1st Edition

July 2009

The Black Book of Alzheimer's Disease-1st Edition