# The ALMA view of UV-irradiated cloud edges: unexpected structures and processes

Javier R. Goicoechea<sup>1</sup>, S. Cuadrado<sup>1</sup>, J. Pety<sup>2,3</sup>, A. Aguado<sup>4</sup>, J. H. Black<sup>5</sup>, E. Bron<sup>1</sup>, J. Cernicharo<sup>1</sup>, E. Chapillon<sup>2,6</sup>, A. Fuente<sup>7</sup>, M. Gerin<sup>3</sup>, C. Joblin<sup>8</sup>, O. Roncero<sup>9</sup> and B. Tercero<sup>7</sup>

<sup>1</sup>ICMM-CSIC, Calle Sor Juana Ines de la Cruz 3, 28049 Cantoblanco, Madrid, Spain.

<sup>2</sup>IRAM, 300 rue de la Piscine, 38406 Saint-Martin-dHères, France.

<sup>3</sup>LERMA, Observatoire de Paris, PSL Research University, CNRS, Sorbonne Universités,

UPMC Univ. Paris 06, ENS, 75005 Paris, France

<sup>4</sup>Facultad de Ciencias, Universidad Autónoma de Madrid, 28049 Madrid, Spain

<sup>5</sup>Chalmers University of Technology, Onsala Space Observatory, 43992 Onsala, Sweden

<sup>6</sup>OASU/LAB-UMR5804, CNRS, Université Bordeaux, 33615 Pessac, France

<sup>7</sup>Observatorio Astronómico Nacional (IGN). Apartado 112, 28803 Alcalá de Henares, Spain

<sup>8</sup>Université de Toulouse, UPS-OMP, CNRS, Institut de Recherche en Astrophysique et

Planétologie, 9 Avenue du Colonel Roche, BP 44346, 31028 Toulouse, France.

<sup>9</sup>Instituto de Física Fundamental (IFF-CSIC), Calle Serrano 123, 28006 Madrid, Spain.

**Abstract.** Far-UV photons (FUV,  $E < 13.6\,\mathrm{eV}$ ) from hot massive stars regulate, or at least influence, the heating, ionization, and chemistry of most of the neutral interstellar medium (H I and H<sub>2</sub> clouds). Investigating the interaction between FUV radiation and interstellar matter (molecules, atoms and grains) thus plays an important role in astrochemistry.

The Orion Bar, an interface region between the Orion A molecular cloud and the H II region around the Trapezium cluster, is a textbook example of a strongly illuminated dense PDR (photodissociation region). The Bar is illuminated by a FUV field of a few  $10^4$  times the mean interstellar radiation field. Because of its proximity and nearly edge-on orientation, it provides a very good template to investigate the chemical content, structure, and dynamics of a strongly irradiated molecular cloud edge. We have used ALMA to mosaic a small field of the Bar where the critical transition from atomic to molecular gas takes place. These observations provide an unprecedented sharp view of this transition layer ( $\lesssim 1''$  resolution or  $\lesssim 414\,\mathrm{AU}$ ). The resulting images (so far in the rotational emission of CO, HCO<sup>+</sup>, H<sup>13</sup>CO<sup>+</sup>, SO<sup>+</sup>, SO, and reactive ions SH<sup>+</sup> and HOC<sup>+</sup>) show the small-scale structure in gas density and temperature, and the steep abundance gradients. The images reveal a pattern of high-density substructures, photo-ablative gas flows and instabilities at the edge of the molecular cloud. These first ALMA images thus show a more complex morphology than the classical clump/interclump static model of a PDR.

In order to quantify the chemical content in strongly FUV-irradiated gas, we have also used the IRAM-30 m telescope to carry out a complete line-survey of the illuminated edge of the Bar in the millimeter domain. Our observations reveal the presence of complex organic molecules (and precursors) that were not expected in such a harsh environment. In particular, we have reported the first detection of the unstable cis conformer of formic acid (HCOOH) in the ISM. The energy barrier to internal rotation (the conversion from trans to cis) is approximately 4827 cm<sup>-1</sup> ( $\approx 7000\,\mathrm{K}$ ). Hence, this detection is surprising. The low inferred trans-to-cis abundance ratio of  $2.8\pm1.0$  supports a photoswitching mechanism: a given conformer absorbs a FUV stellar photon that radiatively excites the molecule to electronic states above the interconversion barrier. Subsequent fluorescent decay leaves the molecule in a different conformer form. This mechanism, which we have specifically studied with ab initio quantum calculations, was not considered so far in astrochemistry although it can affect the structure of a variety of molecules in PDRs.

Keywords. Astrochemistry – ISM: clouds – ISM: molecules – photodissociation regions (PDR)

#### 1. Introduction: the role of far-UV stellar radiation on the ISM

Far-UV photons (FUV:  $E < 13.6\,\mathrm{eV}$ ) from hot massive O and B stars regulate, or at least greatly influence, the dynamics, heating, ionization, and chemistry of the neutral interstellar medium (ISM). From a global perspective, the photo-induced processes that take place in FUV-illuminated environments reflect the radiative feedback from such stars. This feedback takes place at very different spatial scales: in star-forming regions of the Milky Way, the ISM of starburst galaxies, and back in cosmic history: see the rapidly increasing number of ALMA detections of the [C II] 158  $\mu$ m fine-structure line at high-redshifts (e.g., Capak *et al.* 2015, *Nature*). This far-IR emission line of ionized carbon (C<sup>+</sup>) was first detected in the 80s (Russell *et al.* 1980) and is often the brightest and most important line coolant of the neutral ISM (hydrogen atoms in neutral form).

Investigating the interaction between FUV radiation and interstellar baryonic matter (atoms, molecules and dust grains) ultimately contributes to a better understanding of a varity of FUV-irradiated objects and environments of the galaxy: the diffuse interstellar clouds, the interfaces between H II regions near young massive stars and their natal clouds, reflection and planetary nebulae around evolved stars, and the externally irradiated protoplanetary disks (proplyds). All these environments in which the underlying physics and chemistry are driven by the presence of FUV photons are generically defined as photodissociation regions (PDRs; see the review paper by Hollenbach & Tielens 1999). FUV photons with wavelengths longer than 911 Å do not ionize H atoms (as in H II regions) but do dissociate molecules and ionize atoms with ionization potental below  $13.6\,\mathrm{eV}$  (C, S, Si, Fe, P, etc.). Hence, PDRs are essentially neutral, with ionization fractions as high as  $[e^-]/[\mathrm{H}] \simeq 10^{-4}$  when most of the electrons are produced by the ionization of carbon atoms, a key process in the ISM (see e.g., Dalgarno & McCray 1972).

PDRs are very relevant because they host the critical conversion from atomic to molecular ISM (the H<sup>+</sup>/H/H<sub>2</sub> and C<sup>+</sup>/C/CO transition zones, see Figure 1). This stratification occurs as the column density of gas and dust increases deeper inside clouds and the FUV photon flux is attenuated (see Goicoechea & Le Bourlot 2007 and references therein). In addition, PDRs emit most of the IR radiation from the ISM of star-forming galaxies: mid-IR bands from polycyclic aromatic hydrocarbons (PAHs), IR H<sub>2</sub> ro-vibrational lines, [C II] 158  $\mu$ m and [O I] 63  $\mu$ m fine-structure lines, and warm dust continuum: after absorbing a FUV photon, grains are heated and radiation is reemitted in the mid- and far-IR. At the same time, photoelectrons ejected from grains and PAHs heat the gas.

The theoretical study and first thermo-chemical models of dense PDRs started to strongly develop more than 30 years ago. With the above broad definition, PDRs represent a significant fraction of the neutral atomic and molecular material in the Milky Way, perhaps more than 90%: all the gas and dust in the ISM between  $A_V \approx 0.1$  and 7 mag (Hollenbach & Tielens 1999). At deeper cloud depths, the flux of stellar FUV photons is almost completely attenuated, gas-phase molecules and atoms freeze, and a much slower chemistry and weak ionization take place driven by cosmic-ray particles (see Figure 1).

In addition to being excellent tracers of the gas physical conditions (density, temperature, FUV field strenght, etc.), PDR observational diagnostics ([C II] 158  $\mu$ m, PAH bands, H<sub>2</sub> lines, and far-IR continuum emission) can be used to estimate the star-formation rate in galaxies. More locally, PDR diagnostics can be used to determine the radiative feedback of massive stars on their natal clouds. Understanding how molecular clouds are evaporated by a strong FUV radiation field is important to determine their lifetimes, and how the star-formation process can be quenched in a given region. On the other hand, the dynamical effects induced by a strong stellar FUV field (e.g. radiation pressure), by

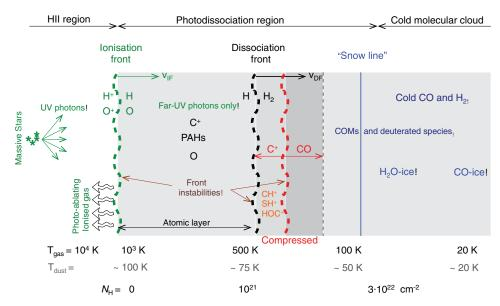



Figure 1. Structure of a strongly FUV-irradiated cloud edge (from Goicoechea et al. 2016).

the winds of massive stars, or by Supernova explosions could trigger, even regulate, the formation of a new generation of low-mass stars (Hollenbach & Tielens 1999).

In this contributed paper we summarize our latest results regarding the study of the Orion Bar PDR, an excellent astrochemical laboratory to investigate the interaction of interstellar matter with a strong flux of FUV photons from nearby massive stars.

The Orion Bar: Owing to its nearly edge-on orientation, "the Bar" (an interface region between the Orion A molecular cloud and the HII region around the Trapezium cluster, see Figure 2) is a prototypical strongly irradiated PDR with  $G_0 \simeq 2 \times 10^4$  ( $G_0 = 1.7$ is roughly the mean interstellar FUV field in Habing units, equivalent to a few 10<sup>8</sup> pho $tons cm^{-2} s^{-1}$  between 13.6 and 6 eV). Its closeness ( $\sim$ 414 pc), high gas temperatures  $(T_k \simeq 150-300 \text{ K})$  and thus bright molecular lines, makes it an ideal target for high signalto-noise spectral-imaging at different wavelengths. In the last years, our team has led several efforts to constrain the molecular content of the Orion Bar by using the Herschel Space Observatory and the IRAM-30 m telescope, and more recently to study the smallscale density and temperature structures with ALMA. From these works we highlight: (i) A line survey of the Bar edge in the 3 to  $0.8 \,\mathrm{mm}$  bands, complemented with  $\sim 2' \times 2'$ maps at  $\sim 7''$  resolution with the IRAM-30m telescope (Cuadrado et al. 2015, 2016, 2017). Once thought to be a harsh environment to develop a rich chemistry, our observations show that PDRs host unique chemical features: reactive ions (SH<sup>+</sup> or HOC<sup>+</sup>; Fuente et al. 2003, Goicoechea et al. 2017), hydrocarbon ions (C<sub>3</sub>H<sup>+</sup>; Pety et al. 2012; Cuadrado et al. 2015), and unstable isomers of organic species (cis-HCOOH, Cuadrado et al. 2016) that are not seen, or that are not abundant, in regions shielded from FUV radiation.

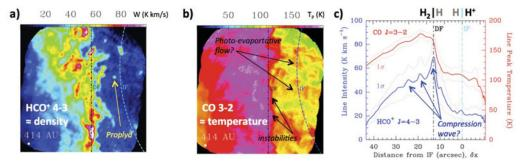
- (ii) Herschel/HIFI large-scale  $(7.5' \times 11.5')$  velocity-resolved maps of Orion A (including the Bar) in FUV-radiation diagnostics such as [C II]  $158 \,\mu\mathrm{m}$  (Goicoechea et al. 2015).
- (iii) Pilot ALMA mosaics of a small field ( $\sim 50'' \times 50''$ ) of the Bar in several molecular line diagnostics at  $\sim 1''$  resolution (Figures 3 and 4) (Goicoechea *et al.* 2016, 2017).



**Figure 2.** Part of the Orion nebula (ionized gas irradiated by UV photons from the Trapezium cluster) observed by the VLT, and a small field of the Orion Bar PDR observed by ALMA in molecular gas emission (adapted from Goicoechea *et al.* 2016, *Nature*).

## 2. Morphology of the PDR: small-scale structures and flows

Surprisingly, our pilot ALMA images show that there is no appreciable offset between the peak of the  $H_2$  vibrational emission at  $2.2 \,\mu\mathrm{m}$  (delineating the  $H_2$  dissociation front) and the edge of the observed CO and HCO<sup>+</sup> rotational emission (Figures 2 and 3). This implies that the H/H<sub>2</sub> and C<sup>+</sup>/C/CO transition zones are very close, much closer than stationary PDR model predictions. In addition, our ALMA mosaics reveal a fragmented ridge of high-density substructures, photoablative gas flows and instabilities at the irradiated molecular cloud surface (Figure 3; see Goicoechea et al. 2016 for details). These results suggest that the cloud edge has been compressed by a high-pressure wave that is moving into the molecular cloud, demonstrating that dynamical effects are more important than previously thought. Whether the newly detected small-scale structures could be the seed of future star-forming clumps (e.g., by merging into more massive collapsing clumps) is uncertain and is subject of study. Gravitational collapse is not yet apparent from their density distribution nor from their low masses. However, our images resolve the HCO<sup>+</sup> J=4-3 emission from prophyd 203-506 (Figure 3a and Champion et al. 2017). Interestingly, its location in the atomic PDR ( $A_V=0$  to 1 mag, thus in-between the ionization and dissociation fronts) suggests that this proplyd (a low-mass protostar and protoplanetary disk) could have emerged from the molecular cloud after surviving the passage of the dissociation front. Even on its early cycles (the antena array was not yet completed at the time of our observations) ALMA clearly goes a step beyond in our understanding of the closest, and most iconic, massive star forming region. The results obtained from these pilot ALMA mosaics were unexpected and challenge many years of PDR modelling. However, they were obtained by imaging a small fraction of the Bar  $(\approx 10-20\%)$  of its size; see Figure 2). In order to support and better understand our findings, it is mandatory to obtain ALMA images of the entire Bar, and of course, to observe other (more distant) massive star forming regions, i.e., at different stages of evolution and having different stellar populations, thus different number of ionizing massive stars.



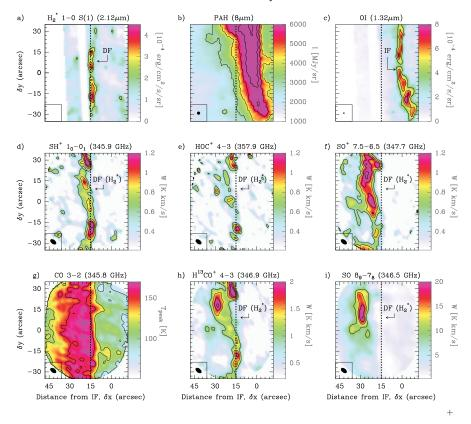
**Figure 3.** ALMA view of a small field of the Orion Bar in two tracers of the molecular gas: a)  $HCO^+$  J=4-3 and b) CO J=3-2. c) Vertically averaged intensity cuts perpendicular to the Orion Bar. The flux of FUV photons decreases from right to left in these rotated images.

### 3. The short, but interesting, life of reactive ions

Reactive ions (CH<sup>+</sup>, SH<sup>+</sup>, CO<sup>+</sup>, HOC<sup>+</sup>, ...) are transient species for which the timescale of reactive collisions with  $\rm H_2$ ,  $\rm H$ , or  $e^-$  (leading to a chemical reaction, and thus molecule destruction) is comparable to, or shorter than, that of inelastic collisions (Black 1998). The formation of reactive ions such as SH<sup>+</sup>, for example, depends on the availability of S<sup>+</sup> ions (i.e., on the availability of FUV photons that can ionize sulphur atoms) and on the presence of excited  $\rm H_2$  (either UV-pumped or hot and thermally excited). These two ingredients allow overcoming the high endothermicity (and sometimes energy barrier) of some of the key initiating chemical reactions (Gerin *et al.* 2016 for a review). The reaction S<sup>+</sup> +  $\rm H_2(v) \rightarrow \rm SH^+$  +  $\rm H$ , in particular, is endothermic by  $\Delta E/k \simeq 9860 \, \rm K$  if  $\rm v=0$ , and only becomes exothermic when  $\rm v \geqslant 2$  (Zanchet *et al.* 2013). Despite their short lifetimes, from a few years in diffuse gas to only a few hours (!) in dense PDR gas, reactive ions can be detected and probe energetic processes in FUV-irradiated warm molecular gas.

We have used the ALMA-ACA array to obtain high angular resolution (5"×3") images of some reactive ions toward the Bar (Goicoechea et al. 2017). The observed SH<sup>+</sup> and HOC<sup>+</sup> emission is restricted to a narrow layer of 2"- to 10"-width ( $\approx$ 800 to 4000 AU depending on the assumed PDR geometry) that follows the vibrationally excited H<sub>2</sub>\* emission (Figure 4). Both ions efficiently form very close to the H/H<sub>2</sub> transition zone, at a depth of  $A_{\rm V} \lesssim 1\,\rm mag$  into the neutral cloud, where abundant C<sup>+</sup>, S<sup>+</sup>, and H<sub>2</sub>\* coexist. The observed ions have low rotational temperatures ( $T_{\rm rot} \approx 10\text{-}30\,\rm K \ll T_k$ ) and narrow linewidths ( $\sim$ 2-3 km s<sup>-1</sup>), a factor of  $\simeq$ 2 narrower that those of the lighter reactive ion CH<sup>+</sup> (Nagy et al. 2013). In Goicoechea et al. (2017) we show that this is consistent with the higher reactivity† and faster radiative pumping rates of CH<sup>+</sup> compared to the heavier ions, which are driven relatively more quickly toward smaller velocity dispersion by elastic collisions and toward lower  $T_{\rm rot}$  by inelastic collisions (see also Black 1998). Regardless of the excitation details, the ALMA-ACA images show that SH<sup>+</sup> and HOC<sup>+</sup> clearly trace the most exposed layers of the FUV-irradiated molecular cloud surface.

† For the physical conditions at the edge of the Bar, the destruction time scales ( $\tau_{\rm D}$ ) of CH<sup>+</sup>, HOC<sup>+</sup>, and SH<sup>+</sup> are  $\simeq$ 5 h,  $\simeq$ 25 h and  $\simeq$ 50 h respectively. Comparing with the timescales for collisional and radiative excitation shows that CH<sup>+</sup> molecules are excited by radiation many times during their short lifetime, but not by collisions. Hence, CH<sup>+</sup> can remain rotationally warm (owing to formation pumping; Nagy et al. 2013, Godard & Cernicharo 2013) while it emits. On the other hand, comparing  $\tau_{\rm D}$  (HOC<sup>+</sup>) with the timescales for collisional and radiative excitation shows that HOC<sup>+</sup> molecules (and likely the other heavier ions as well) are excited by collisions several times during their lifetime. Inelastic collisions thus can drive their rotational populations to lower  $T_{\rm rot}$  relatively fast ( $T_{\rm rot}({\rm HOC^+}) \ll T_{\rm rot}({\rm CH^+}) \approx 150\,{\rm K}$ ; Goicoechea et al. 2017).



**Figure 4.** ALMA-ACA observations of several molecules, including the reactive ions SH<sup>+</sup> and HOC<sup>+</sup> and complementary images of the Bar (Goicoechea *et al.* 2017). All images have been rotated to bring the FUV illuminating direction in the horizontal direction (from the right). The upper row shows images of a) the H<sub>2</sub> v=1-0 S(1) line at 2.12  $\mu$ m, delineating the dissociation front (DF) (Walmsley *et al.* 2000); b) the Spitzer 8  $\mu$ m emission produced mainly by PAHs, and c) the fluorescent O I 1.32 $\mu$ m line arising from the H II/PDR boundary (Walmsley *et al.* 2000).

# 4. Yes, COMs are seen in strongly FUV-irradiated gas

Observations towards UV-shielded cold cores (e.g. TMC1, L1689B, or B1-b) have revealed molecules once considered to be present only in hot cores and corinos (e.g., Cernicharo et al. 2012). In these environments, complex organic molecules (COMs) are thought to form on the surface of grains and to be released through non-thermal desorption processes, chemical desorption, direct desorption by cosmic rays impacts, or by secondary FUV-photon induced processes. Until recently, observational studies of environments illuminated by stellar FUV photons were more scarce. Guzmán et al. (2014) presented the unexpected detection of trans-HCOOH, CH<sub>2</sub>CO, CH<sub>3</sub>CN, CH<sub>3</sub>OH, CH<sub>3</sub>CHO, and CH<sub>3</sub>CCH at the edge of the Horsehead (a low FUV-illumination PDR with  $G_0 \approx 100$ ). They found enhanced abundances compared to a nearby cold and dense core shieled from external FUV radiation. Guzmán et al. (2014) proposed that owing to the cold dust temperatures in this PDR  $(T_d \lesssim 30 \,\mathrm{K})$ , i.e., grains should be coated by ices), ice-mantle photodesorption processes dominate the formation of gaseous COMs. In lower density translucent clouds  $(G_0 \approx 1)$ , only H<sub>2</sub>CO has been unambiguously detected (Liszt et al. 2006). These observations might suggest that the presence of COMs diminishes as  $G_0/n_{\rm H}$ increases, and hence, that COMs might not be present in strongly FUV-irradiated gas.

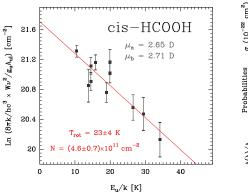
Despite being a much harsher environment, we detected more than 250 lines from COMs and related precursors toward the irradiated edge of the Orion Bar:  $H_2CO$ ,  $CH_3OH$ , HCO,  $H_2CCO$ ,  $CH_3CHO$ ,  $H_2CS$ , HCOOH,  $CH_3CN$ ,  $CH_2NH$ , HNCO,  $H_2^{13}CO$ , and  $HC_3N$  (in decreasing order of abundance, Cuadrado et al. 2017). Taking into account the elevated gas ( $\approx 200 \,\mathrm{K}$ ) and dust ( $\approx 60 \,\mathrm{K}$ ) temperatures, we suggested the following scenarios for the formation of COMs in the Orion Bar: (i) hot gas-phase reactions not included in current chemical models; (ii) bare (little ice) warm grain surface chemistry; or (iii) the PDR dynamics is such that COMs previously formed in cold icy grains deeper inside the molecular cloud desorb and advect into the PDR (Cuadrado et al. 2017).

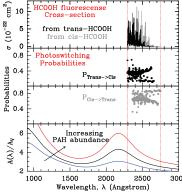
#### 4.1. Trans-cis photoisomerization of HCOOH

Conformational isomerism refers to isomers (molecules with the same formula but different chemical structure) having the same chemical bonds but different geometrical orientations around a single bond. Such isomers are called conformers. An energy barrier often limits the isomerization. This barrier can be overcome by light. Photoisomerization (or photoswitching) has been studied in ice IR-irradiation experiments, in biological processes, and, for large polyatomic molecules, in gas-phase experiments. HCOOH is the simplest organic acid and has two conformers (trans and cis) depending on the orientation of the hydrogen single bond. The most stable trans conformer was the first acid detected in the ISM. Gaseous trans-HCOOH shows moderate abundances towards hot cores and hot corinos, in cold dark clouds, and in cometary coma. Solid HCOOH is present in interstellar ices and in chondritic meteorites.

The energy barrier to internal conversion from trans- to cis-HCOOH is much higher than the thermal energy available in molecular clouds. Thus, only the most stable conformer (trans) is expected to exist in detectable amounts. In Cuadrado et al. (2016) we reported the first interstellar detection of cis-HCOOH. Its presence in the Orion Bar (but not in the hot core of Orion nor in the cold core of Barnard 1-b) with a very low trans-to-cis abundance ratio of  $2.8 \pm 1.0$  (>100 and >60 in the Orion hot core and in B1-b respectively), supports a photoswitching mechanism: a given conformer absorbs a FUV photon with energies around 5 eV (precisely in the  $\lambda \simeq 2300-2800 \,\text{Å}$  range, higher energy photons dissociate the molecule) that radiatively excites the molecule to electronic states above the interconversion barrier. Subsequent fluorescent decay leaves the molecule in a different conformer form. This mechanism, which we specifically studied with ab initio quantum calculations (to compute the  $\sim 5 \,\mathrm{eV}$ -photon absorption crosssections and the trans-to-cis and cis-to-trans photoswitching probabilities) was not considered in the ISM before, but likely induces structural changes of a variety of molecules in PDRs. In Cuadrado et al. (2016) we used the Meudon PDR code to estimate the flux of FUV photons at different positions of the Bar. The well-known "2175 Å bump" of the dust extinction curve (produced by the absorption of FUV photons by PAHs and small carbonaceous grains) reduces the number of HCOOH dissociating photons relative to those producing fluorescence (Figure 5 right). We determine that at a cloud depth of  $A_V \approx 2-3 \,\mathrm{mag}$  (for the Orion Bar conditions), the cis conformer should be detectable with a trans-to-cis abundance ratio of 3.5-4.1. These ratios are remarkably close to the observed values. Therefore, both the detection of cis-HCOOH, and the low trans-to-cis abundance ratio in the Bar (much lower than in environments shielded from FUV radiation) would agree with the photoswitching scenario.

† The ground-vibrational state of cis-HCOOH is  $1365 \pm 30 \text{ cm}^{-1}$  higher in energy than that of the trans conformer. The energy barrier to internal rotation (the conversion from trans to cis) is approximately  $4827 \text{ cm}^{-1}$  ( $\approx 7000 \text{ K}$  in temperature units).





**Figure 5.** Left) Rotational diagram of the cis-HCOOH lines detected toward the Orion Bar. Right) Top panel: Trans- and cis-HCOOH absorption cross-sections for photons with  $E \lesssim 5 \,\mathrm{eV}$  (those leading to fluorescence) and photoisomerization probabilities. Bottom panel: standard dust extinction curve (blue) and effect of an increased PAH abundance (Cuadrado et al. 2016).

To summarize, the presence of transient reactive ions such as  $\mathrm{CH}^+$ ,  $\mathrm{SH}^+$  or  $\mathrm{HOC}^+$  is an unambiguous indication of FUV-irradiated warm molecular gas. The presence of COMs, however, is more widespread, and now includes harsh environments such as strongly FUV-irradiated gas (where conformers can photoisomerize). COM formation reflects the complicated interplay between gas and grain chemistry. Hence, more theory and laboratory experiments of the possible formation routes are needed. ALMA and soon JWST (for non-polar molecules,  $\mathrm{H}_2$  lines, PAHs and dust features) will open the study of PDRs to sub-arcsecond resolution spectral-imaging. Exciting times ahead for PDR research.

#### References

Black, J. H. 1998, Faraday Discussions, 109, 257

Capak, P. L., Carilli, C., Jones, G., et al. 2015, Nature, 522, 455

Cernicharo, J., Marcelino, N., Roueff, E., et al. 2012, ApJL, 759, L43

Champion, J., Berné, O., Vicente, S., et al. 2017, accepted in A&A, arXiv:1702.00251

Cuadrado, S., Goicoechea, J. R., Pilleri, P., et al. 2015, A&A, 575, A82

Cuadrado, S., Goicoechea, J. R., Roncero, O., et al. 2016, A&A, 596, L1

Cuadrado, S., Goicoechea, J. R., Cernicharo, J., et al. 2017, A&A, 603, A124

Dalgarno, A. & McCray, R. A. 1972, ARAA, 10, 375

Fuente, A. et al. 2003, A&A, 406, 899

Gerin, M., Neufeld, D. A., & Goicoechea, J. R. 2016, ARAA, 54, 181

Godard, B. & Cernicharo, J. 2013, A&A, 550, A8

Goicoechea, J. R. & Le Bourlot, J. 2007,  $A \mathcal{E} A$ , 467, 1

Goicoechea, J. R., Teyssier, D., Etxaluze, M., et al. 2015, ApJ, 812, 75

Goicoechea, J. R., Pety, J., Cuadrado, S., et al. 2016, Nature, 537, 207

Goicoechea, J. R., Cuadrado, S., Pety, J., et al. 2017, A&A, 601, L9

Guzmán, V. V., Pety, J., Gratier, P., et al. 2014, Faraday Discussions, 168, 103

Hollenbach, D. J. & Tielens, A. G. G. M. 1999, Reviews of Modern Physics, 71, 173

Liszt, H. S., Lucas, R., & Pety, J. 2006, A&A, 448, 253

Nagy, Z., Van der Tak, F. F. S., Ossenkopf, V., et al. 2013, A&A, 550, A96

Pety, J., Gratier, P., Guzmán, V., et al. 2012, A&A, 548, A68

Russell, R. W., Melnick, G., Gull, G. E., & Harwit, M. 1980, ApJL, 240, L99

Walmsley, C. M., Natta, A., Oliva, E., & Testi, L. 2000, A&A, 364, 301

Zanchet, A., Agúndez, M., Herrero, V. J., Aguado, A., & Roncero, O. 2013, AJ, 146, 125