J. Plasma Phys. (2021), vol. 87, 905870227 © The Author(s), 2021.

Published by Cambridge University Press

This is an Open Access article, distributed under the terms of the Creative Commons Attribution licence (http://creativecommons.org/licenses/by/4.0/), which permits unrestricted re-use, distribution, and reproduction in any medium, provided the original work is properly cited. doi:10.1017/S0022377821000295

Destabilization of super-rotating Taylor-Couette flows by current-free helical magnetic fields

G. Rüdiger ^{1,2},†, M. Schultz² and R. Hollerbach³

¹University of Potsdam, Institute of Physics and Astronomy, Karl-Liebknecht-Str. 24–25, 14476 Potsdam, Germany

²Leibniz-Institut für Astrophysik Potsdam, An der Sternwarte 16, D-14482 Potsdam, Germany ³Department of Applied Mathematics, University of Leeds, Leeds LS2 9JT, UK

(Received 3 September 2020; revised 1 March 2021; accepted 3 March 2021)

In an earlier paper we showed that the combination of azimuthal magnetic fields and super-rotation in Taylor-Couette flows of conducting fluids can be unstable against non-axisymmetric perturbations if the magnetic Prandtl number of the fluid is Pm \neq 1. Here we demonstrate that the addition of a weak axial field component allows axisymmetric perturbation patterns for Pm of order unity depending on the boundary conditions. The axisymmetric modes only occur for magnetic Mach numbers (of the azimuthal field) of order unity, while higher values are necessary for the non-axisymmetric modes. The typical growth time of the instability and the characteristic time scale of the axial migration of the axisymmetric mode are long compared with the rotation period, but short compared with the magnetic diffusion time. The modes travel in the positive or negative z direction along the rotation axis depending on the sign of $B_{\phi}B_{z}$. We also demonstrate that the azimuthal components of flow and field perturbations travel in phase if $|B_{\phi}| \gg |B_z|$, independent of the form of the rotation law. Within a short-wave approximation for thin gaps it is also shown (in an appendix) that for ideal fluids the considered helical magnetorotational instability only exists for rotation laws with negative shear.

Key words: plasma instabilities, astrophysical plasmas

1. Introduction

Cylindrical Taylor-Couette containers filled with a conducting fluid and subject to externally applied large-scale magnetic fields can be used as a 'virtual' laboratory to study magnetic instabilities. The simplest geometry of the external magnetic field is a homogeneous axial field, reproducing the standard magnetorotational instability (MRI) if the outer cylinder rotates at a slower frequency than the inner one. Velikhov (1959) showed the instability of this constellation for ideal flows. By including diffusive effects, Ji, Goodman & Kageyama (2001) and Rüdiger & Zhang (2001) started to probe the

†Email address for correspondence: gruediger@aip.de

Taylor–Couette flow as an appropriate object for studying the (present-day) variety of magnetic instabilities by means of theory, experiments and numerical simulations. References describing the detailed history of hydromagnetic Taylor–Couette research and the corresponding laboratory experiments are given in a recent review (Rüdiger *et al.* 2018*a*).

Axisymmetric as well as non-axisymmetric perturbation patterns are both unstable, with axisymmetric modes excited first, that is, at slower rotation rates. Due to diffusion, this instability requires a minimum magnetic field for excitation, with a critical Lundquist number $S \simeq 1$ (see below for the exact definitions of parameters such as S).

Once the axisymmetric mode ('channel flow') is excited, any further increase of the Reynolds number Re does not re-stabilize the flow. This, however, is not true for the non-axisymmetric modes, which can always be re-stabilized by faster rotation. The stability maps for non-axisymmetric modes of a fluid rotating beyond the Rayleigh limit (e.g. quasi-Keplerian rotation) show for any given Lundquist number of the axial magnetic field a lower critical Reynolds number for the MRI onset and a maximal one where the diffusion stops the instability (Gellert, Rüdiger & Schultz 2012). The minimum rotation rates of the lines of neutral stability scale with Pm Re \simeq const for small Pm, and with $\sqrt{\text{Pm}}$ Re \simeq const. for large Pm, where the magnetic Prandtl number

$$Pm = \frac{v}{\eta} \tag{1.1}$$

is the ratio of kinematic viscosity ν and magnetic diffusivity η . Hence, the lowest critical rotation rates Ω scale as $\Omega \propto \eta$ for Pm $\ll 1$ and as $\Omega \propto \sqrt{\nu \eta}$ for Pm $\gg 1$. They are obviously minimal for Pm of order unity. This well-known standard type of MRI does not exist for rotation profiles with positive shear (super-rotation).

Another type of MRI appears if the applied magnetic field is azimuthal and curl-free in the gap between the cylinders. This configuration exhibits only non-axisymmetric instability modes, independent of the sign of the shear of the rotation. There is again a minimum Reynolds number for excitation, but unlike the standard MRI, the azimuthal MRI (AMRI) is suppressed if the rotation is too rapid. The Hartmann number Ha exhibits the same behaviour, with a minimum value required, but the AMRI is also suppressed if the applied field is too strong. The lines of neutral stability of these modes thus form typical oblique cones in the (Ha/Re) plane, where the slopes dRe/dHa of the two branches are positive, and the Hartmann number Ha_{min} at the point where dRe/dHa = ∞ defining the overall weakest magnetic field amplitude for instability.

A very special situation holds for AMRI flows with super-rotation, when the outer cylinder rotates with a higher frequency than the inner one. For small Pm the lines of neutral stability coincide in the (Ha/Re) plane, whereas for large Pm they coincide in the (Ha/Rm) plane, where Rm = Pm Re is the magnetic Reynolds number. One might not expect problems in the limit Pm \rightarrow 1, but they do exist. Approaching Pm = 1, the critical values for both Ha and Re go to infinity, for both Pm < 1 and Pm > 1. The magnetized flow for Pm = 1 is stable, but is unstable for Pm \neq 1; that is, this is a so-called double-diffusive instability. We have numerically demonstrated this behaviour of the critical values for a container with an almost stationary inner cylinder (Rüdiger et al. 2018b). The possible existence of solutions for Pm = 1 is of particular relevance if turbulent fluids are considered, as the effective magnetic Prandtl number in turbulent media basically approaches unity.

The present paper addresses the problem of how the characteristics of this instability for azimuthal field B_{ϕ} and super-rotation are modified if the azimuthal field is complemented by a small axial component B_z . The resulting field then possesses a helical structure, as we

considered earlier but with sub-rotation (Hollerbach & Rüdiger 2005; Stefani *et al.* 2006). Even for ideal fluids, with vanishing diffusivities, the latter constellation proves to be unstable against axisymmetric perturbations. By use of a short-wave approximation – which should be applicable for flows with narrow gaps – we show in Appendix A that the helical field becomes overstable under the influence of differential rotation with negative shear. The dimensional growth rate of the resulting axial wave basically scales with the Alfvén frequency of the axial field. The influence of the azimuthal field on the growth rate proves to be negligible. For real fluids with finite diffusivities the stability maps in the (Ha/Re) plane are very similar to those of the standard MRI. For all not too small Hartmann numbers (formed with the axial field) there exists a critical Reynolds number above which the system is unstable against axisymmetric perturbations. At a certain Hartmann number the critical Reynolds number always possesses a minimum, which for conducting cylinders is much lower than for insulating ones (Rüdiger *et al.* 2018*a*).

But the short-wave approximation does not provide positive growth rates for ideal flows rotating with positive shear. Helical magnetic fields are thus stable in super-rotating ideal fluids. We have to underline, however, that our (numerical) proof only bases on a short-wave approximation. One finds a similar situation for the non-axisymmetric AMRI: it exists for ideal fluids only for sub-rotation rather than for super-rotation. In the latter case a possible instability must be diffusion-driven. Indeed, the simulations reveal current-free azimuthal magnetic fields as unstable under the influence of super-rotation but only for finite diffusivities under the condition $v \neq \eta$. Figure 5 of Rüdiger *et al.* (2018*a*) demonstrates for perfectly conducting cylinders how the critical magnetic fields and the rotation rates go to infinity if Pm \rightarrow 1. This is a typical behaviour for double-diffusive instabilities (Acheson 1978; Kirillov 2013, 2017).

We here demonstrate that for helical background fields the instabilities are still qualitatively of a double-diffusive character, in the sense that they operate most efficiently for either Pm $\ll 1$ or Pm $\gg 1$. In some aspects, though, they are also different from a classical double-diffusive type of instability, which would require the 'singularity' to occur at precisely Pm = 1 (Kirillov 2017). Instead, we find here that the behaviour depends on the imposed boundary conditions: for perfectly conducting boundaries there is indeed a range of Pm values for which no instability at all occurs, and this range includes Pm = 1. In contrast, for insulating boundaries there is no such gap in Pm; around Pm ≈ 0.28 there is instead a regime where both the 'small-Pm' and 'large-Pm' branches have large but still finite critical Hartmann and Reynolds numbers. In this scenario instabilities therefore do exist for Pm = 1, and are already part of the 'large-Pm' branch. This unexpected result that the behaviour in the range Pm = O(1) depends so crucially on the choice of boundary conditions underlines that the simplification of Pm = 1 often used in theories and simulations has its own risks. By use of a short-wave approximation Mamatsashvili et al. (2019) demonstrate that super-rotating helical magnetic fields should never be unstable for Pm = 1. See also Kirillov (2013) for a discussion of how boundary conditions can influence a range of stability problems generally, and how such effects can be analysed.

A strong influence of the boundary conditions on critical Hartmann and Reynolds numbers also exists for AMRI flows with super-rotation if $Pm \ll 1$. In the inductionless limit Pm = 0 even the minimal shear values defined by Liu *et al.* (2006) and Kirillov, Stefani & Fukumoto (2012) differ for differing boundary conditions (Rüdiger *et al.* 2018*b*). Note also that here we consider only radial boundary conditions, with the system assumed to be periodic and thus infinite in the axial direction. Any actual experiment of course would necessarily be finite in height, and whether the resulting axial boundaries are insulating or conducting can also play an important role (Caspary *et al.* 2018; Choi *et al.* 2019).

The basic parameter in this study is the ratio of the azimuthal to the axial field component:

$$\beta = \frac{B_{\phi}(R_{\rm in})}{B_{z}},\tag{1.2}$$

where $R_{\rm in}$ is the radius of the inner cylinder. We are interested in the limit where β is large, and can be positive or negative. For comparison, in the solar convection zone the equivalent β is of order 10^3 , and is negative in the northern hemisphere and positive in the southern.

It has been suggested that the migration towards the equator of the latitude of maximal solar activity over 11 years (the solar cycle) might be understood as a drifting axisymmetric mode of a magnetic instability driven by the super-rotation which exists beneath the equator at the bottom of the convection zone (Mamatsashvili *et al.* 2019). The observations provide another challenge to discuss the travelling magnetic instability patterns. During the activity cycle an azimuthal magnetic field band migrates from mid-latitudes towards the equator. At the equatorial side of this magnetic band there is a region of faster-than-average rotation, while at its poleward side there is a region of slower-than-average rotation (Komm, Howe & Hill 2016). The waves of azimuthal flow and azimuthal field, therefore, may be travelling out of phase in the Sun. We shall thus discuss for which rotation profiles and for which helicity type (right-hand or left-hand) of the background field the waves of field and flow perturbations propagate in phase or out of phase. We note that during the 11-year solar cycle the Sun rotates 160 times, and hence the ratio of the drift frequency of a hypothetical magnetic wave to the rotation frequency would be 3×10^{-3} .

The paper is structured as follows. The basic differential equations and boundary conditions are formulated in the following section. In § 3 the lines of marginal stability of the linearized system for various container sizes and for fixed Pm = 1 and $|\beta|$ = 25 are discussed. One finds axisymmetric and non-axisymmetric modes to be unstable, where the latter requires stronger fields and faster rotation for excitation. For the axisymmetric mode the inclination angle β and the magnetic Prandtl number Pm are varied in §§ 4 and 5, where the axial drift relations in dependence on the sign of β are also demonstrated. In the final sections the phase relations of the azimuthal components of flow and field for super-rotation and sub-rotation are discussed. The results are reviewed in the last section, where their possible connection to the cyclic activity of the Sun is also discussed.

2. The equations

The equations of the problem are

$$\frac{\partial \mathbf{U}}{\partial t} + (\mathbf{U} \cdot \nabla)\mathbf{U} = -\frac{1}{\rho} \nabla P + \nu \Delta \mathbf{U} + \frac{1}{\mu_0 \rho} \text{curl} \mathbf{B} \times \mathbf{B},
\frac{\partial \mathbf{B}}{\partial t} = \text{curl}(\mathbf{U} \times \mathbf{B}) + \eta \Delta \mathbf{B},$$
(2.1)

with div U = div B = 0 for an incompressible fluid; U is the velocity, B the magnetic field, P the pressure and ρ the density. The basic state in the cylindrical system with coordinates (R, ϕ, z) is $U_R = U_z = B_R = 0$ for the poloidal components and $\Omega = a_\Omega + b_\Omega/R^2$ with

$$a_{\Omega} = \frac{\mu - r_{\text{in}}^2}{1 - r_{\text{in}}^2} \Omega_{\text{in}}, \quad b_{\Omega} = \frac{1 - \mu}{1 - r_{\text{in}}^2} \Omega_{\text{in}} R_{\text{in}}^2,$$
 (2.2*a,b*)

where $r_{\rm in}=R_{\rm in}/R_{\rm out}$ is the ratio of the two cylinders' radii and $\Omega_{\rm in}$ and $\Omega_{\rm out}$ are their angular velocities. If we define the ratio $\mu=\Omega_{\rm out}/\Omega_{\rm in}$, then super-rotation is represented by $\mu>1$.

The current-free azimuthal field is given by $B_{\phi} = R_{\rm in}B/R$. Together with a uniform axial component B_z , the externally imposed field is therefore $B = (0, R_{\rm in}B/R, B_z)$.

In addition to the magnetic Prandtl number Pm, which is a material property of the fluid, the other dimensionless parameters of the system are the Hartmann number Ha and the Reynolds number Re,

$$Ha = \frac{B_z R_0}{\sqrt{\mu_0 \rho \nu \eta}}, \quad Re = \frac{\Omega_{\text{out}} R_0^2}{\nu}, \tag{2.3a,b}$$

which measure the strength of the imposed axial field and the outer cylinder's rotation rate, respectively. Alternative measures are the Lundquist number $S = \sqrt{Pm} Ha$ and the magnetic Reynolds number Rm = Pm Re. Different choices of Ha versus S, and Re versus Rm, are appropriate in different limiting parameter regimes. The parameter $R_0 = \sqrt{(R_{\text{out}} - R_{\text{in}})R_{\text{in}}}$ is a suitably scaled measure of length.

Recalling the ratio (1.2), it is useful to also define an azimuthal Hartmann number $\text{Ha}_{\phi} = \beta \text{Ha}$, which measures the strength of the azimuthal field B_{ϕ} rather than the axial field B_{z} . These quantities may be combined to yield the magnetic Mach number of the azimuthal field,

$$Mm = \sqrt{Pm} \frac{Re}{\beta Ha}, \tag{2.4}$$

measuring whether the rotation energy dominates the magnetic energy or not. The magnetic Mach number of cosmical objects almost always exceeds unity. Adopting solar values ($U_{\phi} \simeq 2 \text{ km s}^{-1}$, $B_{\phi} \simeq 1 \text{ kG}$), one finds Mm $\simeq 500 \sqrt{r_{\text{in}} (1 - r_{\text{in}})}$, which already exceeds unity for the very small gap width of 3 km. For the solar tachocline with its thickness of 50 000 km, the magnetic Mach number is Mm \simeq 150, or Mm \simeq 15 for the stronger azimuthal field $B_{\phi} \simeq 10 \text{ kG}$.

The equations are linearized, and instability modes of the form $f = f(R)\exp(\mathrm{i}(kz + m\phi + \omega t))$ are sought. The result is a linear, one-dimensional eigenvalue problem, with only the radial structures f(R) still to be solved for, and with ω being the eigenvalue. This eigenvalue system is solved by finite-differencing in R, as in Shalybkov, Rüdiger & Schultz (2002), or alternatively by Chebyshev expansions, as in Hollerbach & Rüdiger (2005). For a given Hartmann number, solutions are optimized with respect to the Reynolds number by varying the axial wavenumber k. The azimuthal wavenumber m is either 0 for axisymmetric modes or ± 1 for non-axisymmetric modes. Higher non-axisymmetric modes can also be excited, but typically at higher Hartmann and/or Reynolds numbers than $m = \pm 1$, so we focus on m = 0 and ± 1 here. There are also various symmetries that apply to positive versus negative m. For purely azimuthal fields ($B_z = 0$), $m \to -m$ are directly equivalent, whereas for general helical fields $m \to -m$ are equivalent if additionally one takes either of $k \to -k$ or $\beta \to -\beta$. One can therefore restrict attention to either positive m or positive β , for example, as long as the other one is allowed to take on both signs.

The associated boundary conditions are no slip for the velocity perturbations, $\vec{u}=0$. For the boundary conditions on \vec{b} one can take the cylinders to be either perfectly conducting or insulating. Conducting boundary conditions are $\mathrm{d}b_\phi/\mathrm{d}R + b_\phi/R = b_R = 0$ at both R_{in} and R_{out} . Insulating boundary conditions are more complicated, and different at R_{in} and

 $R_{\rm out}$, i.e. for $R = R_{\rm in}$

$$b_R + \frac{ib_z}{I_m(kR)} \left(\frac{m}{kR} I_m(kR) + I_{m+1}(kR) \right) = 0, \tag{2.5}$$

and for $R = R_{out}$

$$b_R + \frac{ib_z}{K_m(kR)} \left(\frac{m}{kR} K_m(kR) - K_{m+1}(kR) \right) = 0,$$
 (2.6)

where I_m and K_m are the modified Bessel functions. (Note that these satisfy $I_{-m} = I_m$ and $K_{-m} = K_m$.) Additionally, the toroidal field at both boundaries must satisfy $kRb_{\phi} = mb_z$. Note also that in all cases the total number of boundary conditions correctly matches the number of equations in the eigenvalue problem. See also Rüdiger *et al.* (2018c) for a detailed derivation of these radial boundary conditions, including the option of finitely conducting boundaries.

The linear code works with length scales normalized with R_0 and frequencies normalized with Ω_{out} . Positive values of the drift frequencies denote negative axial phase velocities, so that the instability pattern migrates in the negative z direction, anti-parallel to the rotation axis. For negative drift frequencies it is vice versa. The drift frequency can also be normalized with the magnetic diffusion frequency:

$$\omega_{\text{diff}} = \frac{\Omega_{\text{out}}}{\text{Rm}}.$$
 (2.7)

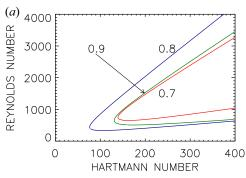
Note finally that in any linear eigenvalue problem the overall solution amplitude is undetermined, so that only ratios of variables have clearly defined physical meanings.

We mainly deal with a flow with an almost stationary inner cylinder, in narrow-gap configurations. We have earlier shown that a toroidal magnetic field which is current-free between the cylinders with the outer cylinder rotating faster than the inner cylinder may become unstable against non-axisymmetric perturbations with $m=\pm 1$ (Rüdiger *et al.* 2018*a*). It is a double-diffusive instability which requires $Pm \neq 1$ for its existence. It also exists in the inductionless approximation, $Pm \to 0$, which automatically means that the relevant parameters for small magnetic Prandtl number are Re and Ha. This is relevant for possible experiments with liquid metals with their very small Pm, as for $Pm \to 0$ the Reynolds number does not grow to infinity as is the case for instabilities where the relevant parameter is Rm rather than Re. For Pm $\gg 1$ the rotational parameter scales with Rm.

If an axial component is added to the imposed field, the first mode to go unstable becomes the axisymmetric m=0 mode. This is even true if the axial field is much smaller than the azimuthal field, i.e. for $\beta \gg 1$. For much smaller wavenumbers the existence of another mode ('type 2') is reported which does not exist for Pm = 1 (Mamatsashvili *et al.* 2019). It is a double-diffusive instability which arises from the difference of viscosity and resistivity, and which is not a solution of the magnetohydrodynamic equations in the inductionless limit.

3. Axisymmetric and non-axisymmetric solutions for Pm = 1

In the next two sections we consider the stability of flows of magnetic Prandtl number unity between insulating walls, thus excluding all types of double-diffusive instabilities. We demonstrate that even in this case axisymmetric as well as non-axisymmetric perturbation modes are unstable for rotation laws with positive shear. We are mainly interested in magnetic background fields where the azimuthal component dominates; the general choice here is $\beta = 25$. The gap width between the two cylinders is a free parameter,



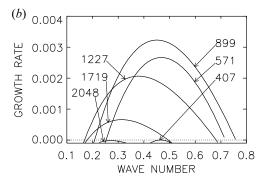


FIGURE 1. (a) Stability map for the axisymmetric mode of super-rotating flows with $r_{\rm in}=0.9$ (green line); $r_{\rm in}=0.8$ (blue line); $r_{\rm in}=0.7$ (red line). (b) Growth rates normalized with the rotation rate of the outer cylinder for $r_{\rm in}=0.8$ and Ha = 200. The curves are marked with their Reynolds numbers. Other parameters are m=0, $\mu=128$, Pm = 1, $\beta=25$. The cylinders are insulating.

and we are interested in narrow gaps. The parameters which allow instability are the Reynolds number and the Hartmann number. They define an unstable domain which is limited by a lower and an upper Reynolds number, and similarly a lower and an upper Hartmann number. That is, the system is stable for both too slow and too fast rotation, and similarly for too weak and too strong fields, as seen in figure 1. The absolute minimal Hartmann number for marginal stability is called Ha_{min} .

For cylinders with $r_{\rm in}=0.7,~0.8$ and 0.9, figure 1(a) presents the lines of marginal stability of the axisymmetric perturbation modes in the (Ha/Re) plane. The influence of the gap widths on the neutral stability lines is weak. One finds a minimal Hartmann number of order 100, with a weak dependence on the gap width. The instability only exists for magnetic Mach numbers (2.4) – of the azimuthal field – between 0.06 and 0.4. These values, defined with the azimuthal field amplitude, are strikingly small. Relative to the Alfvén frequency of the magnetic field the rotation rate must be rather low to destabilize the flow. Figure 1 also demonstrates that the instability only occurs in a small part of the (Ha/Re) plane. The opening of the instability cone depends on the precise value of β . For $\beta \to 0$ and $\beta \to \infty$ the axisymmetric instability will disappear, so that one must expect that the opening of the cone becomes smaller and smaller for both decreasing and increasing β (see below). For larger and larger Hartmann numbers the lines of marginal stability in figure 1 remain straight lines of constant slope, as we probed for the blue line up to Ha = 10^4 . We did not find any indication of (island) instability domains, limited in their Hartmann numbers.

Figure 1(b) gives the dependence of the growth rate in units of the angular velocity of the outer cylinder for a fixed geometry ($r_{\rm in}=0.8$) and a fixed Hartmann number (Ha = 200) as a function of the wavenumber kR_0 and Reynolds number Re. One finds zero growth rates for the lower and the upper critical Reynolds numbers. Somewhere between these limits the growth rate becomes maximum at a wavenumber ($kR_0 \simeq 0.5$) close to that wavenumber where the instability sets in. The wavenumbers and the maximum growth rates have very small values; the instability is thus slow also in comparison with the typical growth rates known for helical MRI (HMRI; see figure 10) and/or AMRI with super-rotation (Rüdiger et al. 2018b). Small wavenumbers represent cells elongated in the axial direction.

The axial wavenumbers (normalized with R_0) and the drift frequencies (normalized with the rotation frequency Ω_{out}) along the neutral lines are given by figure 2. By definition

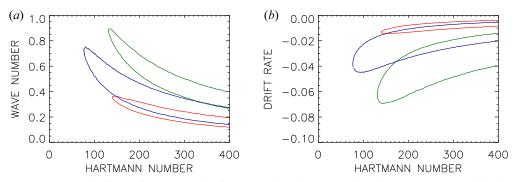


FIGURE 2. Similar to figure 1(a) but for normalized wavenumbers kR_0 (a) and normalized drift frequencies after (3.1) (b).

the cell size δz along the rotation axis normalized with the gap width D is $\delta z/D = \pi \sqrt{R_{\rm in}/D}/kR_0 = 2\pi/kR_0$, the latter relation for $r_{\rm in} = 0.8$. Hence, a magnetic pattern which is nearly spherical in the gap between the cylinders should have a normalized wavenumber $kR_0 = 2\pi$. The wavenumber values in figures 1(b) and 2(a) are much smaller, so that the cells are instead rather long in the vertical direction z. For large Hartmann numbers the wavenumbers decrease. The cells, therefore, become increasingly elongated for stronger axial fields, in agreement with the magnetic Proudman theorem.

The characteristic values of the drift normalized with the outer rotation rate,

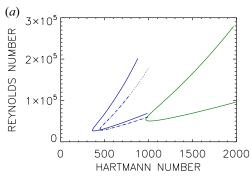
$$\omega_{\rm dr} = \frac{\omega^{\rm R}}{\Omega_{\rm out}},\tag{3.1}$$

where ω^R is the real part of ω , are negative and of order 0.05, which is faster than the Ω -normalized diffusion drift $1/Rm \lesssim 0.004$ of the magnetic pattern by one order of magnitude. More details of the drift phenomenon are presented in § 5.

Non-axisymmetric modes are also unstable. The boundary conditions (2.5) and (2.6) for insulating cylinders also allow calculations for non-zero azimuthal wavenumbers $\pm m$. One expects higher values for the excitation of non-axisymmetric modes if axisymmetric modes exist. The two solutions for m=1 and m=-1 form spirals of opposite chirality. The question is whether the two modes due to a background field with a fixed value of β have different excitation conditions or not.

Figure 3(a) gives the stability map for the non-axisymmetric modes with $m = \pm 1$, for two choices of $r_{\rm in}$. The values of $Ha_{\rm min}$ exceed those of the axisymmetric mode, and now $Ha_{\rm min}$ also depends strongly on $r_{\rm in}$. The value of $Ha_{\rm min}$ increases from 350 for the wider gap (blue line) to about 1000 for the narrower gap (green line). A general result is that the flow in the wide gap is more unstable than the flow in the narrow gap. Recall also that the Hartmann number (2.3a,b) is defined with the weak axial field, so that the Hartmann number of the toroidal field is higher by the (large) factor β .

The critical values for Ha and Re differ only slightly for $m=\pm 1$, as do the wavenumbers. The minimum Hartmann number for excitation of the mode with m=1 is somewhat smaller than that for m=-1. The drift rates, however, are significantly different, so that the phase velocities of the axial drifts also differ. The mode with m=1 travels upwards (in the direction of positive z) while the mode with m=-1 travels downwards (in the direction of negative z). The wavenumbers $kR_0 \approx 1$ (not shown) of the spirals are larger than the wavenumbers of the axisymmetric mode, but still they are rather small so that the cells are oblong. The two non-axisymmetric modes form two different



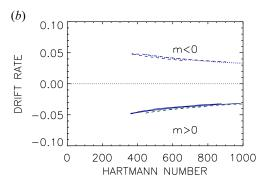


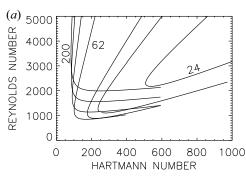
FIGURE 3. (a) Stability map of the non-axisymmetric modes for $r_{\rm in}=0.8$ (blue) and $r_{\rm in}=0.9$ (green) of super-rotating flow. Solid line: m=1, $\beta=25$; dotted line: m=-1, $\beta=25$; dashed line: m=1, $\beta=-25$; dash-dotted line: m=-1, $\beta=-25$ (hidden by solid line). (b) Drift rates for $r_{\rm in}=0.8$. Note that the sign of $\omega_{\rm dr}$ differs for m=1 (solid, dashed) and m=-1 (dotted, dash-dotted) independent of the sign of β . Other parameters are $\mu=128$, Pm = 1. The cylinders are insulating.

spirals. The general phase relationship is $dz/d\phi = -m/k$, so that the mode with positive m forms a left-hand spiral while the mode with negative m forms a right-hand spiral. The two spirals have slightly different excitation conditions but they travel in opposite directions.

The question is what happens with the eigensolutions for $\beta \to -\beta$ changing the chirality of the background field. The perturbations might react with $m \to -m$. Indeed, figure 3(a) verifies that the transformation $\beta \to -\beta$ replaces the transformation $m \to -m$. One only finds the two possible spirals already known for $m = \pm 1$. The curve for m = 1 and $\beta = -25$ in the (Ha/Re) plane agrees with the curve for m = -1 and $\beta = 25$. The same is true for the wavenumbers, but is not true for the drift speeds, which change sign. Here only the azimuthal wavenumber m determines the ω_{dr} value. Its values for m = 1 and $\beta = \pm 25$ are identical as are also the values for m = -1 and $\beta = \pm 25$ (see figure 3b).

4. The axisymmetric modes in their dependence on the inclination angle β

For $\beta \to 0$ the system would turn into that of the standard MRI which, however, does not exist for super-rotation. On the other hand, for $\beta \to \infty$ the system approaches that of the super-AMRI which also does not exist for axisymmetry. Hence, there should be an optimal β at which the instability is most easily excited, depending only on Pm for any fixed $r_{\rm in}$. Figure 4 shows the stability lines for Pm = 0.5. The horizontal axes are the axial Hartmann number Ha (figure 4a) and the azimuthal Hartmann number Ha_{ϕ} (figure 4b), where we recall that the azimuthal Hartmann numbers are defined by $Ha_{\phi} = \beta Ha$ formed with the azimuthal field B_{ϕ} rather than B_z . One finds the minimum values of Re growing for both large β (green lines) and small β (black lines). The red line for $\beta = 62$ represents the instability with the absolutely lowest Reynolds number; all other lines are located above this line. With this low Reynolds number the azimuthal magnetic Mach number (2.4) takes on the low value Mm $\simeq 0.1$. It remains always constant for higher β . For Pm of order unity magnetic Mach numbers exceeding 0.1 are necessary for instability, but they must not be greater than (say) 0.3 (for $\beta \simeq 62$). The axisymmetric modes are thus not unstable for magnetic Mach numbers exceeding unity. The minimum Hartmann numbers do not depend on β for large β (see figure 4a). For low β the minimum azimuthal Hartmann numbers do not depend on β , if β is not too small (see figure 4b).



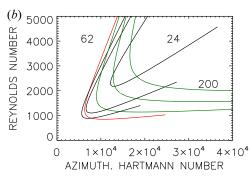


FIGURE 4. Stability map of axisymmetric modes for various pitch angles β . As the horizontal axis the axial Hartmann number Ha is used in (a) and the azimuthal Hartmann number Ha $_{\phi}$ = β Ha in (b). Black lines: β < 62 (down to 24); red line: β = 62; green lines: β > 62 (up to 200). Several lines are marked with their values of β . Other parameters are $r_{\rm in}$ = 0.8, μ = 128, Pm = 0.5, m = 0. The cylinders are insulating.

Figure 4(b) also demonstrates that the opening of the instability cone is largest for the optimal $\beta \simeq 62$. The cone becomes increasingly narrow for smaller β , i.e. for greater B_z tending toward the standard MRI limit where super-rotating flows are always stable. A similar behaviour can be observed for much greater β with increasing Reynolds number for increasing β . One finds the most extensive instability domain for an optimal value $\beta \simeq 60$. For smaller as well as larger values the axisymmetric instability is suppressed as the constellations with $\beta = 0$ and $\beta = \infty$ are stable.

We note that the wavenumbers and also the drift rates (normalized with the outer rotation rate) are small. The drift rates only depend slightly on β and the Hartmann number. For small β the wavenumbers become increasingly small. In these cases the phase speed (normalized with $R_0\Omega_{\rm out}$) is of order 0.1, while for the larger values of β it is smaller, of order 0.01.

5. The axisymmetric modes in their dependence on the magnetic Prandtl number

The axisymmetric modes are the solutions with the lowest critical parameter values. They are now considered for magnetic Prandtl number larger or smaller than unity. For $Pm \geq 0.5$, table 1 gives the critical values of marginal stability of a flow with $\mu=128$ penetrated by a helical magnetic field with the optimal value $\beta=62$. These numbers may serve to model the interaction of a strongly super-rotating flow and a magnetic field with a moderate axial component. The main result is that we find the flow is unstable also for Pm=1. For the models of table 1 the critical magnetic Reynolds numbers hardly vary. The same is true for the critical Lundquist numbers. The lines of neutral stability for $Pm \gtrsim 1$ appear to scale with Rm and S rather than with Re and Ha. The middle row of table 1 gives an example for $\beta \to -\beta$ with the result that only the drift frequency (i.e. the real part of the Fourier frequency ω) changes its sign while all the other eigenvalues remain unchanged.

The negative sign of the drift rates (3.1) for positive β is another important result. As we demonstrate below, this sign is opposite to that for flows with sub-rotation. The instability pattern thus migrates 'pole-wards' (i.e. in positive z direction) along the rotation axis for super-rotation for all positive β and 'equator-wards' (i.e. in negative z direction) for negative z noted above the axial migration is slower than the rotation time scale faster than the magnetic diffusion time scale.

Pm	β	Re	Rm	$Ha_{min} \\$	$S_{min} \\$	Mm	kR_0	$\omega_{ m dr}$	ω^R/ω_{diff}
0.5	62	1233	617	101	51	0.19	0.54	-0.015	-9.3
1	62	544	544	38.3	38	0.22	0.98	-0.027	-14.7
1	-62	544	544	38.3	38	0.22	0.98	0.027	14.7
2	62	294	588	17.4	35	0.27	1.57	-0.039	-22.9
3	62	218	654	11.3	34	0.30	2.04	-0.044	-28.7

Table 1. Eigenvalues of the axisymmetric solutions for super-rotating flows with $\mu = 128$, $r_{\rm in} = 0.8$ and $|\beta| = 62$. Here $\omega_{\rm diff}$ as in (2.7). Minimal Hartmann numbers, insulating boundary conditions.

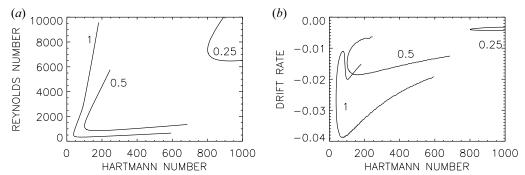
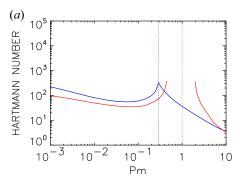


FIGURE 5. (a) Lines of marginal stability for the axisymmetric modes of super-rotating flows for various magnetic Prandtl numbers. The lines hold for $\beta=\pm62$. (b) Normalized drift frequencies for $\beta=62$. For $\beta=-62$ the values have the opposite sign. The curves are marked with their magnetic Prandtl numbers. Other parameters are $\mu=128$, $|\beta|=62$, m=0, $r_{\rm in}=0.8$. The cylinders are insulating.

The stability maps for $Pm \le 1$ with insulating boundary conditions are shown in figure 5. They all have the same typical conical structure as in figure 1. For supercritical Hartmann numbers there are always two Reynolds numbers between which the flow is unstable. The slopes dRe/dHa of both branches are again positive and very similar. There is always a minimum Hartmann number Ha_{min} at $dRe/dHa = \infty$ below which the flow is stable. We note that this 'oblique-cone' geometry of the instability domain previously only appeared for the non-axisymmetric modes of MRI and AMRI. The HMRI with super-rotation ('super-HMRI') is the only magnetic instability known so far where rapid rotation stabilizes the axisymmetric mode. Rotation excites the instability, but it can also be too fast for its existence. This is quite opposite to the excitation conditions of the axisymmetric (or channel) modes of standard MRI (Gellert *et al.* 2012) or HMRI with negative shear (Stefani *et al.* 2006; Rüdiger *et al.* 2018a) which do not possess upper limits of the Reynolds number. The HMRI with super-rotation is thus much more stable than HMRI with sub-rotation.

The two branches of the curves in figure 5(a) limit the magnetic Mach number (2.4) of the azimuthal field to a small value of O(0.1) for the unstable modes. Flows with higher magnetic Mach numbers, i.e. with faster rotation or weaker field, are stable. Instability occurs for azimuthal Mach numbers only between 0.05 and 0.1.

As also indicated by the seventh column of table 1 one finds reduced wavenumbers k for the unstable modes with Pm < 1, so that the vortices become extremely long in the



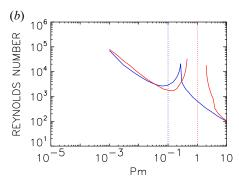


FIGURE 6. The minimal Hartmann number Ha_{min} (a) and the related Reynolds numbers (b) for neutral stability as functions of the magnetic Prandtl number for two different boundary conditions (red lines: perfectly conducting walls; blue lines: insulating walls). The vertical dotted lines mark Pm = 0.28 and Pm = 1. Other parameters are $\mu = 128$, $\beta = 50$, m = 0, $r_{\text{in}} = 0.8$.

axial direction. As an immediate consequence, the radial components of flow and field become smaller and smaller. Such small wavenumbers also make the problem increasingly difficult numerically.

Figure 5(b) again shows the eigensolutions possessing very small values of the drift rates if normalized with the outer rotation rate. We note, however, that with $|\omega^{R}|/\omega_{diff} \gtrsim 10$, the mode migrates much faster in the axial direction than the diffusion time scales indicate.

Figure 6 shows the minimum Hartmann numbers and corresponding Reynolds numbers over a broad range of Pm values, and including also results for insulating and conducting boundaries. For both Pm $\ll 1$ and Pm $\gg 1$ the two boundary conditions yield broadly similar results, but for Pm = O(1) there are significant differences. For conducting boundaries there are two completely separate branches, one existing for Pm < 0.45 and the other for Pm > 2. No instabilities were found in the intermediate range Pm \in (0.45, 2). Since this gap includes Pm = 1, this strongly suggests a double-diffusive type of instability. However, if we consider the insulating boundaries, there are also two separate branches, but now there is no gap in between them. Instead, around Pm ≈ 0.28 there is simply a transition from one branch to the other, that is, a mode crossing regarding which instability has the lowest Hamin value. There are no values of Pm though for which no instabilities exist. Also, there is now nothing special in the vicinity of Pm = 1, which is seen to be just a part of the 'large-Pm' branch. These modes are therefore clearly different from a strict double-diffusive instability, and merely have the qualitative feature that both modes 'prefer' to be away from the cross-over point at Pm ≈ 0.28 . We note that all solutions of neutral stability in figure 6 possess magnetic Mach numbers (2.4) not larger than 0.2.

The phase velocity along the z coordinate of the travelling axisymmetric mode is

$$\frac{\mathrm{d}z}{\mathrm{d}t} = -\frac{\omega_{\mathrm{dr}}}{kR_0} R_0 \Omega_{\mathrm{max}},\tag{5.1}$$

where ω_{dr} and kR_0 are the normalized frequencies and wavenumbers. Hence, negative ω_{dr} values as given in table 1 for positive β describe a wave pattern drifting in the positive z direction ('poleward'). The axial phase velocity of the models of table 1 is $0.01 \dots 0.04$ in units of $R_0\Omega_{out}$. The drift frequency is thus much lower than the rotation rate. On the other hand, as the last row in table 1 shows, it is faster than diffusion by one order of magnitude.

β	Re _{min}	На	kR_0	$\omega_{ m dr}$	$\omega^{\mathrm{R}}/\omega_{\mathrm{diff}}$
± 2	532	23.8	1.65	± 0	± 3
4	620	24.2	1.43	0.095	5.9
8	990	23.0	1.33	0.068	6.7
16	1898	22.1	1.35	0.036	6.9
32	3883	21.9	1.41	0.018	7.4
64	8071	22.4	1.55	0.0098	7.9
128	16 724	23.1	1.71	0.0052	8.7

TABLE 2. Eigenvalues for axisymmetric solutions of sub-rotating models with $\mu = r_{\rm in} = 0.5$, Pm = 0.1, m = 0, minimal Reynolds numbers. Models with sub-rotation have always been calculated for perfectly conducting cylinders because of their much easier excitation for small Pm.

The question arises as to how the axisymmetric solutions behave under the transformation $\beta \to -\beta$. The curves for the Reynolds numbers and the wavenumbers for neutral stability are identical in both cases. The drift rates, however, are different, always satisfying $\beta \omega_{dr} > 0$, that is, ω_{dr} and β always have the same sign. The correctness of this statement has empirically been proven by the magnetohydrodynamic experiment PROMISE where an axially migrating axisymmetric perturbation pattern could be excited for the proper combination of a rotation law with negative shear and a helical magnetic field. The migration direction changes with the change of the sign of β (Seilmayer et al. 2012). One can certainly imagine that fields with the opposite sign of chirality generate the opposite sign of (5.1). Numerical simulations demonstrate the invariance of the solutions with neutral instability as invariant against the simultaneous transformation $\beta \to -\beta$ and $\omega_{\rm dr} \to -\omega_{\rm dr}$. If the wave-like solution with a certain β travels (say) upward (in direction +z) then another solution exists for $-\beta$ travelling in the opposite direction. Models in table 1 with negative β therefore are travelling in the negative z direction, as also do the models in table 2 with positive β . In both tables also numbers are given each with negative β where indeed only the sign of ω_{dr} is changed while the Hartmann/Reynolds numbers remain unaltered compared with the numbers of the same model with positive β . The lines of marginal stability in figure 5(a) also hold for $\beta \to -\beta$ while for the same transformation the drift rates given in figure 5(b) change their sign from negative to positive.

6. Phase relations

One may ask how the flow and field patterns that migrate along the z axis relate to one another. Is there a shift between the maxima of flow and field and, if yes, what is its dependence on the background field or the rotation law? For several well-defined models we present the phase relations between the azimuthal flow perturbations and the azimuthal field perturbations for m = 0. For super-rotating Taylor–Couette flows four cases with $0.5 \le \text{Pm} \le 3$ are considered, whose critical values are given in table 1. For comparison, we made similar calculations for a set of sub-rotating flows with various values of β and a fixed magnetic Prandtl number Pm = 0.1 (table 2).

From

$$b_{\phi} = (b^{R} + i b^{I}) e^{i\psi}, \quad u_{\phi} = (u^{R} + i u^{I}) e^{i\psi},$$
 (6.1*a,b*)

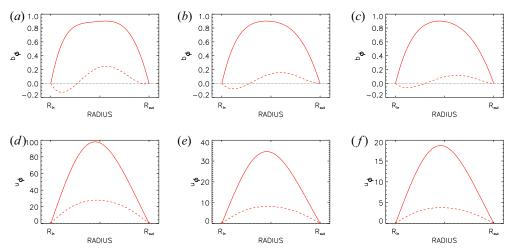


FIGURE 7. Radial eigenfunctions for various Pm of the azimuthal components b_{ϕ} (a–c) and u_{ϕ} (d–f) with super-rotation. Solid lines: real parts; dashed lines: imaginary parts. The functions b_{ϕ} and u_{ϕ} of any model contain a common arbitrary factor. (a,d) Pm = 1, (b,e) Pm = 2, (c,f) Pm = 3. The critical parameters of the models are given in table 1. Other parameters are m = 0, $r_{\rm in}$ = 0.8, β = 62, μ = 128. The cylinders are insulating.

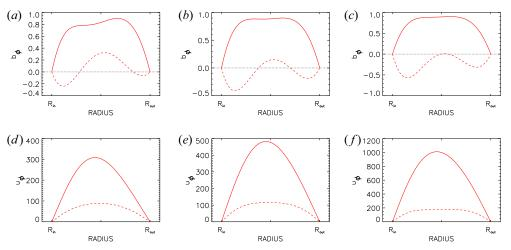


FIGURE 8. Similar to figure 7 but for Pm = 0.5 fixed. (a,d) $\beta = 62$, (b,e) $\beta = 32$, (c,f) $\beta = 25$.

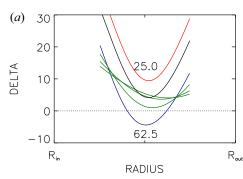
where the superscripts R and I denote the real and imaginary parts of the quantities, one obtains for the vertical waves of the azimuthal perturbations b_{ϕ} and u_{ϕ}

$$b_{\phi} = b^{R} \cos \psi - b^{I} \sin \psi = b \sin(\psi - \delta_{b}),$$

$$u_{\phi} = u^{R} \cos \psi - u^{I} \sin \psi = u \sin(\psi - \delta_{u}),$$
(6.2)

with ψ as the actual phase and δ as their phase shifts. Then

$$\delta_b = \arctan \frac{b^R}{b^I}, \quad \delta_u = \arctan \frac{u^R}{u^I}.$$
 (6.3*a*,*b*)



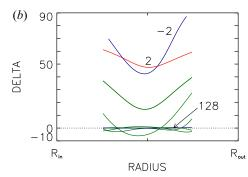


FIGURE 9. Phase shifts δ in degrees according to (6.3a,b) between the azimuthal field and flow components. (a) The super-rotating flows of figures 7 and 8. The blue line corresponds to the model with highest β and smallest Pm (see figure 8a,d). The red line represents the model with $\beta=25$. (b) Sub-rotating flows from table 2. The red line denotes $\beta=2$ and the blue line $\beta=-2$.

We are only interested in the phase difference $\delta = \delta_b - \delta_u$. In order to exclude the influence of the boundary conditions we consider this quantity only in a central region between inner and outer radius. The two waves are in phase if $\delta \simeq 0$ there. If the phase differences are given in degrees, then for $\delta \simeq 90^\circ$ the waves are out of phase.

Figures 7 and 8 show the radial profiles of b_{ϕ} and u_{ϕ} for the super-rotating flow with $\mu=128$. Because the solutions contain a free arbitrary factor, only ratios of the components have any physical meaning. The magnetic Prandtl numbers vary between Pm = 1 and Pm = 3 for fixed $\beta=62$ (figure 7), and β is varied for fixed Pm = 0.5 (figure 8). For all examples one finds $\delta\simeq\pm10^{\circ}$, hence the waves of b_{ϕ} and u_{ϕ} are travelling nearly in phase for all Pm and large β (see also Mamatsashvili *et al.* (2019), their figures 8 and 9). For smaller β the phase difference grows (figure 9a). Also rotation laws are considered where the outer cylinder rotates slower than the inner one. For a fixed Pm = 0.5 some eigenvalues of models with growing magnetic inclination angle β are summarized in table 2. The radial profiles of b_{ϕ} and u_{ϕ} were calculated for all these flows. The profiles are used for the calculation of the phase differences between the maximum of b_{ϕ} and the maximum of u_{ϕ} . Figure 9(b) shows the phase shifts δ which also prove to be small for large β . These waves, therefore, travel in phase along the rotation axis. The result $\delta\simeq50^{\circ}$ for small β ($|\beta|=2$) demonstrates that for sub-rotating Taylor–Couette flows, i.e. with negative shear, the waves travel in phase, but only for $\beta\gg1$.

7. Summary

The stability problem for axisymmetric and non-axisymmetric perturbations of a magnetized Taylor–Couette flow is analysed where the outer cylinder spins much faster than the inner one ('super-rotation'). The flow is penetrated by a current-free magnetic field of a helical structure with non-vanishing azimuthal and axial components. The ratio β of the toroidal and the axial field components plays an important role in determining the stability characteristics of the system. It is already known that for both extrema $\beta \to 0$ and $\beta \to \infty$ the flow is always stable against axisymmetric perturbations.

Surprisingly, whether for magnetic Prandtl numbers of order unity the flow is stable or not, basically depends on the electric boundary conditions. If the cylinders are made with a perfectly conducting material then we did not find a solution for $Pm \simeq 1$. With insulating boundaries, however, solutions exist for all Pm (see figure 6). In this case the

flow becomes unstable for the lowest azimuthal fields if β is large but not too large, i.e. $\beta \simeq 60$ (figure 4b). Non-axisymmetric modes also exist, but their excitation requires much stronger fields. The domains of instability always possess the characteristic geometry of oblique cones in the (Ha/Re) plane: for a given supercritical Hartmann number there are a lower and an upper Reynolds number between which the flow is unstable, and similarly for a given supercritical Reynolds number there are a lower and an upper Hartmann number between which the flow is unstable. For axisymmetric patterns the rotation and azimuthal magnetic field must form a magnetic Mach number of order unity; systems with higher magnetic Mach numbers are stable against axisymmetric perturbations, but they may be unstable against non-axisymmetric perturbations. Almost all cosmical objects possess higher Mach numbers, i.e. they rotate rapidly compared with their Alfvén velocity.

The instability pattern always migrates in the axial direction, where the sign of β determines the sign of the drift rate. The latter lies between the rotation rate and the diffusion frequency, hence the super-HMRI is basically slower than the standard MRI but faster than any diffusion wave, e.g. drifts and waves in dynamo theory. The direction of the axial drift of the axisymmetric modes depends on the sign of the shear and the sign of the inclination angle β , hence ω_{dr} β d Ω /dR < 0. For super-rotation, therefore, negative β leads to ω_{dr} > 0, corresponding to a drift anti-parallel to the rotation axis ('equator-ward'). Positive β leads to negative drift frequencies ω_{dr} which implies \dot{z} > 0, i.e. 'pole-ward' migration in the northern hemisphere.

For the solar convection zone the quantity $R_0\Omega$ is about 800 m s⁻¹, so that from table 1 the related phase velocity would become 16 m s⁻¹. The axial drift of the super-HMRI therefore exceeds the drift of the solar butterfly diagram ($\simeq 1$ m s⁻¹) by one order of magnitude. This is another formulation of the fact that the time scale of the drift is shorter by a factor of ten than the diffusion time.

These results do not favour an application of the HMRI as a candidate to explain the butterfly phenomenon within the solar activity cycle. The magnetic Prandtl numbers which we used, however, might be too large as they relate to a medium permeated with homogeneous turbulence. For a further test we have checked the phase relation of the azimuthal perturbations of flow and field. It is known from observations of the solar torsional oscillations that they migrate out of phase towards the equator, i.e. the location of $u_{\phi}=0$ matches the maxima of b_{ϕ} . The axial waves of both sorts of HMRI (with sub-rotation and with super-rotation), however, migrate in phase for large β . Only for small β do u_{ϕ} and b_{ϕ} migrate out of phase in both cases.

As mentioned in the Introduction, due to the positive (negative) latitudinal shear of the solar rotation law at the northern (southern) hemisphere, i.e. $\cos\theta\partial\Omega/\partial\theta > 0$, the field geometry parameter β should be negative in the northern hemisphere and positive in the southern hemisphere. By the induction of the latitudinal differential rotation within the solar convection zone one expects $\beta \simeq -10^3$ in the northern hemisphere.

Acknowledgements

D.A. Shalybkov (St Petersburg) and F. Stefani (Dresden-Rossendorf) are acknowledged for critical readings of the manuscript.

Editor Steve Tobias thanks the referees for their advice in evaluating this article.

Declaration of interests

The authors report no conflict of interest.

Appendix A

Using a short-wave approximation we derived a dispersion relation, i.e.

$$\gamma^4 + a_2 \gamma^2 + ib_3 \gamma + a_4 = 0 \tag{A1}$$

(with the denormalized growth rate $\gamma = i\omega/\Omega$), from the linearized equation system (2.1), the solutions of which provide for the stability/instability characteristics of axisymmetric perturbations (Rüdiger & Schultz 2008). This result may be used to probe the stability of helical magnetic fields under the influence of differential rotation for ideal flows, i.e. $\nu = \eta = 0$. The coefficients in (A 1) are

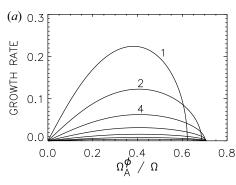
$$a_2 = \alpha^2 (4 - 2q) + \left(4\alpha^2 + \frac{2}{\beta^2}\right) \widetilde{\Omega}_A^2, \quad b_3 = -8 \frac{\alpha^2}{\beta} \widetilde{\Omega}_A^2, \quad a_4 = \frac{\widetilde{\Omega}_A^4}{\beta^4} - 2q \frac{\alpha^2}{\beta^2} \widetilde{\Omega}_A^2.$$
(A 2 a-c)

Following Kirillov, Stefani & Fukumoto (2014) here $\alpha=k_z/|k|$ is the axial wavenumber (normalized with the total wavenumber k). The shear is defined by the radial rotation law $\Omega \propto R^{-q}$. For q=2 (potential flow) and q=1 (quasi-uniform flow) rotation profiles with negative shear are defined while negative q describe super-rotation. We numerically determine the scaling of the growth rate as the real part of the complex γ with the magnetic system parameter $\widetilde{\Omega}_A = \Omega_A^\phi/\Omega$ which is the inverse of the azimuthal magnetic Mach number Mm. Frequencies $\Omega_A^\phi = B_\phi/\sqrt{\mu_0\rho}R$ and $\Omega_A^z = k_zB_z/\sqrt{\mu_0\rho}$ are the Alfvén frequencies of the azimuthal and the axial magnetic field components. The ratio β of the azimuthal field and the axial field may be written as $\beta = \Omega_A^\phi/\Omega_A^z$ (corresponding to but not identical to (1.2)).

We only work with $q=\pm 1$. The ratio α must be considered as a free parameter which varies as $0<\alpha<1$. Figure 10 demonstrates the existence of positive growth rates for the rotation law $\Omega \propto R^{-1}$ (i.e. for uniform rotation velocity) up to a certain upper limit of Ω_A^ϕ/Ω corresponding to a magnetic Mach number of Mm $\simeq 1.4$. The flow becomes unstable if its Mach number exceeds this value – or in other words, if its differential rotation is strong enough. This instability condition for ideal flows represents only the lower branch of the complete line of marginal stability of real fluids. The numerical value approaches the Mach number for Pm = 1 of the lower branch of the instability cone for quasi-uniform linear rotation. The upper branch of the instability cone which stabilizes the flow for higher Reynolds numbers only exists in figure 10 as the limit $\Omega \to \infty$. Due to finite diffusivities it appears for real flows at finite rotation rates. We note that within a short-wave approximation the upper branch with the maximally possible Reynolds number will basically not be provided.

We have demonstrated that the axisymmetric HMRI with negative shear even exists for ideal fluids. This, however, is not true if the shear is positive. The relation (A 1) for q < 0 does not provide solutions with positive real part of γ . The axisymmetric super-HMRI, which we have studied in this paper, is a diffusion-originated instability which only exists for non-zero diffusivities ν and η . Both branches of its instability cone are thus due to diffusion processes.

Figure 10(a) also demonstrates that the dimensional maximal growth rate $\gamma \Omega$ runs with $\Omega_A^{\phi}/\beta = \Omega_A^z$, so that it is only determined by the axial magnetic field. On the other hand, the system is unstable for all $\Omega_A^{\phi}/\Omega \lesssim 0.7$, i.e. for all magnetic Mach numbers exceeding 1.4. One also finds a weak influence on β of the critical ratio Ω_A^{ϕ}/Ω for marginal excitation $(\gamma = 0)$. The lower branches of the instability cones of real flows should thus be almost identical for all β (see figure 4).



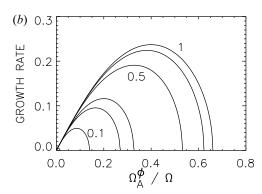


FIGURE 10. Normalized growth rates γ of classical HMRI with m=0. The horizontal coordinate is $\widetilde{\Omega}_A$. (a) Variation of β (marked) for $\alpha=0.75$. (b) Variation of α (marked) for $\beta=1$. The rotation profile is $\Omega \propto R^{-1}$, i.e. q=1.

Figure 10(b) demonstrates a rather strong monotonic influence of the normalized axial wavenumber on the growth rate profiles. As also the horizontal coordinate contains k_z , the plot reflects mainly the influence of the radial wavenumber, i.e. the width of the cylinder gap.

REFERENCES

ACHESON, D.J. 1978 On the instability of toroidal magnetic fields and differential rotation in stars. *Phil. Trans. R. Soc. Lond.* A **289**, 459–500.

CASPARY, K.J., CHOI, D., EBRAHIMI, F., GILSON, E.P., GOODMAN, J. & JI, H. 2018 Effects of axial boundary conductivity on a free Stewartson-Shercliff layer. *Phys. Rev.* E **97** (6), 063110.

CHOI, D., EBRAHIMI, F., CASPARY, K.J., GILSON, E.P., GOODMAN, J. & JI, H. 2019 Nonaxisymmetric simulations of the Princeton magnetorotational instability experiment with insulating and conducting axial boundaries. *Phys. Rev.* E **100** (3), 033116.

GELLERT, M., RÜDIGER, G. & SCHULTZ, M. 2012 The angular momentum transport by standard MRI in quasi-Kepler cylindrical Taylor—Couette flows. *Astron. Astrophys.* **541**, A124.

HOLLERBACH, R. & RÜDIGER, G. 2005 New type of magnetorotational instability in cylindrical Taylor–Couette flow. *Phys. Rev. Lett.* **95** (12), 124501.

JI, H., GOODMAN, J. & KAGEYAMA, A. 2001 Magnetorotational instability in a rotating liquid metal annulus. *Mon. Not. R. Astron. Soc.* 325, L1–L5.

KIRILLOV, O. 2013 Nonconservative Stability Problems of Modern Physics. De Gruyter.

KIRILLOV, O.N. 2017 Singular diffusionless limits of double-diffusive instabilities in magnetohydrodynamics. Proc. R. Soc. Lond. A 473 (2205), 20170344.

KIRILLOV, O.N., STEFANI, F. & FUKUMOTO, Y. 2012 A unifying picture of helical and azimuthal magnetorotational instability, and the universal significance of the liu limit. *Astrophys. J.* **756**, 83.

KIRILLOV, O.N., STEFANI, F. & FUKUMOTO, Y. 2014 Local instabilities in magnetized rotational flows: a short-wavelength approach. *J. Fluid Mech.* **760**, 591–633.

KOMM, R., HOWE, R. & HILL, F. 2016 Subsurface zonal and meridional flows from SDO/HMI. In *SDO 2016: Unraveling the Sun's Complexity* (ed. W. D. Pesnell & B. Thompson), p. 55.

LIU, W., GOODMAN, J., HERRON, I. & JI, H. 2006 Helical magnetorotational instability in magnetized Taylor–Couette flow. *Phys. Rev.* E **74** (5), 056302.

MAMATSASHVILI, G., STEFANI, F., HOLLERBACH, R. & RÜDIGER, G. 2019 Two types of axisymmetric helical magnetorotational instability in rotating flows with positive shear. *Phys. Rev. Fluids* **4** (10), 103905.

RÜDIGER, G., GELLERT, M., HOLLERBACH, R., SCHULTZ, M. & STEFANI, F. 2018a Stability and instability of hydromagnetic Taylor–Couette flows. *Phys. Rep.* **741**, 1–89.

- RÜDIGER, G. & SCHULTZ, M. 2008 Helical magnetorotational instability of Taylor–Couette flows in the Rayleigh limit and for quasi-Kepler rotation. *Astron. Nachr.* **329**, 659.
- RÜDIGER, G., SCHULTZ, M., GELLERT, M. & STEFANI, F. 2018b Azimuthal magnetorotational instability with super-rotation. *J. Plasma Phys.* 84 (1), 735840101.
- RÜDIGER, G., SCHULTZ, M., STEFANI, F. & HOLLERBACH, R. 2018c Magnetorotational instability in Taylor–Couette flows between cylinders with finite electrical conductivity. *Geophys. Astrophys. Fluid Dyn.* **112**, 301–320.
- RÜDIGER, G. & ZHANG, Y. 2001 MHD instability in differentially-rotating cylindric flows. *Astron. Astrophys.* 378, 302–308.
- SEILMAYER, M., STEFANI, F., GUNDRUM, T., WEIER, T., GERBETH, G., GELLERT, M. & RÜDIGER, G. 2012 Experimental evidence for a transient Tayler instability in a cylindrical liquid-metal column. *Phys. Rev. Lett.* **108** (24), 244501.
- SHALYBKOV, D.A., RÜDIGER, G. & SCHULTZ, M. 2002 Nonaxisymmetric patterns in the linear theory of MHD Taylor–Couette instability. *Astron. Astrophys.* **395**, 339–343.
- STEFANI, F., GUNDRUM, T., GERBETH, G., RÜDIGER, G., SCHULTZ, M., SZKLARSKI, J. & HOLLERBACH, R. 2006 Experimental evidence for magnetorotational instability in a Taylor—Couette flow under the influence of a helical magnetic field. *Phys. Rev. Lett.* 97 (18), 184502.
- VELIKHOV, E. 1959 Stability of an ideally conducting liquid flowing between cylinders rotating in a magnetic field. *Sov. Phys. JETP* **36**, 1389–1404.