Regular packing of grains as a model of snow structure

VLADIMIR N. GOLUBEV, SERGEY A. SOKRATOV^{1,2}

¹Laboratory of Snow Avalanches and Mudflows, Faculty of Geography, Moscow State University, GSP-2, Vorob'evy Gory, 119899 Moscow, Russia E-mail: golubev@geol.msu.ru

ABSTRACT. This paper presents a model of snow structure (model of regular grain packing) that is based on experimental determination of various geometrical characteristics of fine-, medium- and large-grained granular snow. Data analysis supports the possibility of approximating the ice-matrix configuration as a regular lattice of nearly spherical ice grains connected by rigid ice bonds. The model was successfully used for relating microstructural parameters of snow to snow density, compaction behavior and evolution of mechanical properties.

INTRODUCTION

Characterization of physical properties of snow, in addition to temperature and snow density, requires parameterization of the configuration of the ice matrix of snow-"snow structure". The characteristics representing a rock (snow) structure are: (l) size, form and characteristics of surface of the particles constituting the matrix; (2) positioning of the particles relative to each other and their interdependence; (3) type of bonding between the particles. In addition, it had been found that in granular snow the arrangement of particles corresponds to fragmental units (10-10² grains per unit), with structural properties of these fragments departing quite far from the mean properties of the corresponding snow layer (Golubev, 1987; Takeuchi and others, 1998). Thus, the normally required information about averaged properties for the snow horizon (layer) is only possible when empirical analysis involves about 10⁴ snow grains.

Detailed study of such a large system is possible (Schneebeli, 2002), but is complicated and cannot avoid certain generalizations about the ice-matrix arrangement (Lundy and others, 2002). Such generalization can be made in the form of a model that adequately represents necessary observable mean structural parameters. This then allows analytical estimation of the main properties of snow and their evolution as a result of snow metamorphism.

The model of regular grain packing of snow presented in this paper is based on the results of microphotographic and cold-room microscopic analysis of natural fine-, medium-and large-grained granular snow. The data obtained support the possibility that the model can approximate the ice-matrix configuration as a regular lattice of near-spherical ice grains connected by rigid ice bonds (necks). Characterization of certain ice-matrix parameters, such as the specific surface area of snow, would require other ways of generalizing the ice matrix (Grenfell and Warren, 1999). However, the possibility of using the present model to estimate a number of other physical—mechanical characteristics of snow has been checked and reported previously (Golubev and Frolov, 1998, 2000).

MODEL OF THE SNOW STRUCTURE

The model of regular grain packing assumes that grains with mean diameter $D_{\rm m}$ are uniformly distributed in space and are connected by bonds with length l and diameter d. The distance between centers of the contacting grains is $L=D_{\rm m}+l$, and the coordination number (the mean quantity of bonds per a grain) is j (Fig. 1).

For such a construction, the density of snow, $\rho_{\rm sn}$ (kg m⁻³), can be represented as:

$$\rho_{\rm sn} = \rho_{\rm i} \left(V_{\rm g} N_{\rm g} + V_{\rm b} N_{\rm g} \frac{j}{2} \right), \tag{1}$$

where ρ_i is the ice density (kg m⁻³), V_g and V_b are the volumes of an average grain and of an average bond respectively (m³) and N_g is the number of grains per unit of volume (m⁻³).

Number of grains per unit of volume

For a known snow density the number of grains per unit of volume can be related to the grains' sizes and form. Approximating the snow grains as equal ice spheres of mean diameter $D=D_{\rm m}$, and assuming the bonds to be of cylindrical form with diameter d, where the grain and bond volumes are given by $V_{\rm g}=\pi D^3/6$ and $V_{\rm b}=\pi d^2l/4$ respectively, the number of grains per unit of volume becomes:

$$N_{\rm g} = \frac{\rho_{\rm sn}}{\rho_{\rm i}} \left(\frac{\pi D^3}{6} + \frac{\pi l d^2}{4} \frac{j}{2} \right)^{-1},\tag{2}$$

or, introducing the dimensionless parameters of rigidity (b=d/D) and of looseness (k=L/D) of the snow structure:

$$N_{\rm g} = \frac{\rho_{\rm sn}}{\rho_{\rm i}} \frac{6}{\pi D^3} \left\{ 1 + \frac{j}{2} \left[1.5kb^2 + (1 - b^2) - 1 \right] \right\}^{-1}, \quad (3)$$

where the term in square brackets characterizes the relative volume of the bonds.

²WSL Swiss Federal Institute for Snow and Avalanche Research SLF, Flüelastrasse 11, CH-7260 Davos-Dorf, Switzerland

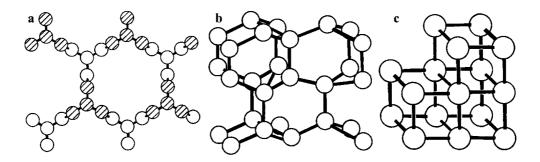


Fig. 1. Grain-packing schemes with j = 3 (a), j = 4 (b) and j = 6 (c).

Mean grain-size and the size of an average grain

Since the actual form of the snow grains is not spherical, the diameters of grains estimated in different directions may vary up to 2.5–3 times. Statistical analysis of the results of the authors' measurements shows that for natural granular snow for most grains the ratio of maximal diameter (D_{max}) to minimal (D_{\min}) is not more than 2 and has an average value of 1.5 (Fig. 2). Mean grain-size for the *i*th grain (D_i) was determined from $D_i = (D_{\text{max}} + D_{\text{min}})/2$ and in most cases could be approximated by $D_i = 1.25 D_{\min}$. When other methods of estimation are used, such as measuring the size of a grain along x/y axes in a randomly oriented rectangular system of coordinates, $D_i = (D_x + D_y)/2$ for a grain can differ by 15–25% from those based on $D_{
m max}$ and D_{\min} . However, the mean diameter for an assembly of grains was practically the same regardless of the method (Fig. 3).

The size of an average grain of the assembly can be determined by:

$$D_{\rm m} = \left(\frac{\sum D_i^3}{n}\right)^{\frac{1}{3}},\tag{4}$$

where D_i is the mean diameter of an ith grain and n is the number of grains. In granular snow the values of $D_{\rm m}$ can be estimated with 3% confidence for $n \ge 150$.

Form of grains

Comparison of the grain-sizes determined by measurements in a randomly oriented rectangular coordinate

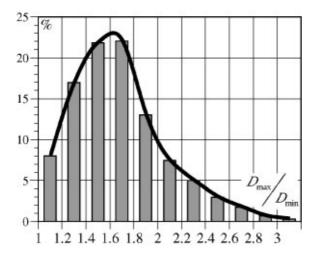


Fig. 2. Relationship between D_{\max} and D_{\min} in granular snow.

system with measurements of the areas and perimeters of the two-dimensional (2-D) projections of the grains confirms the similarity of the snow grains' forms to spheres. Figure 4a shows the histogram of the values of the normalizing factor β_1 for measured areas (S_i) of the grains' 2-D projections and D_i in fine-, medium- and large-grained snow: $S_i = \beta_1 (D_i/2)^2$, where D_i was estimated as the average of D_{\max} and D_{\min} . The estimated values of β_1 varied from 1.8 to 4, with an average of 3.05 (Fig. 4).

The normalizing factor (β_2) for the relation between perimeters (P_i) of the 2-D projections of grains and D_i $(P_i = \beta_2 D_i)$ varied between 2.8 and 3.8, with an average of 3.25 (Fig. 4b).

The deviation of β_1 and β_2 from π is related to faceting of the crystals in snow and to contingency in values of D_x and D_y . The estimated values (Fig. 5) are close to those of a rectilinear hexagonal polygon. Thus, the 2-D projections of the grains can also be interpreted as hexagons. However, since the statistical-mean deviation of β_1 and β_2 from π is relatively small, for a large assembly of grains the grains may legitimately be treated as spheres.

Distances between the grain centers

Loose packing of grains in snow may correspond to different relative positioning of the grains. The main factor determining the grain packing is the distance $L\left(L_{\mathrm{m}}\right)$ between the

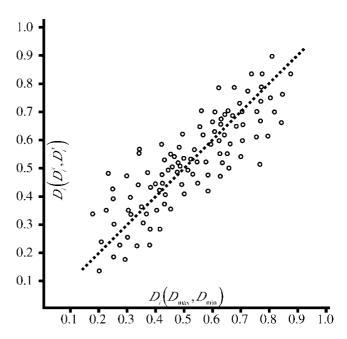


Fig. 3. Relationship between the mean grain-sizes D_i determined from D_{\max} and D_{\min} and from D^x and D^y .

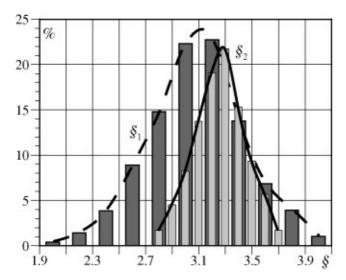


Fig. 4. Histograms of the experimentally determined values of $\beta_1 = S_i/(D_i/2)^2$ (a) and $\beta_2 = P_i/D_i$ (b) in granular snow.

grains or the looseness parameter $k(k_{\rm m}=L_{\rm m}/D_{\rm m})$. Bonds are present in snow when $k_{\rm m}>$ 1. For $k_{\rm m}<$ 1, the prolonged bonds have to be absent and the spherical grains must be deformed at their contacts.

According to our observations, bonds, as a formation having certain dimensions, do not have specific crystal lattice orientation different from both the connected grains. There is a real contact (point or area) between neighboring grains (Fig. 6). The phase-change processes, as well as volumetric and surface diffusion, result in a form characteristic of so-called necks. Thus, in estimating the distance between the snow grains, their non-spherical form must be taken into account, and use of l as a part of the distance between centers of neighboring grains L should be avoided.

The most problematic part of measurements and modeling is the position of the center of a grain. If an axis x is directed along a bond, while axis y lies in the area of a contact between grains, the measurements of the dimensions of the contacting grains (i and i+1) in the direction of the bond (D_i^x, D_{i+1}^x) and perpendicular to that (D_i^y, D_{i+1}^y) would provide $L_{i,i+1} = (D_i^x + D_{i+1}^x)/2$, $L_{\rm m} = (\Sigma D_i^x)/n$, and $k_{\rm m} = L_{\rm m}/D_m = 2/(1+\alpha)$, where $\alpha = D_{\rm m}^x/D_{\rm m}^y$. The observed values for α in snow lie between 0.7 and 1.4, with the average value equal to 1.1. This corresponds to $k_{\rm m} = 0.95$.

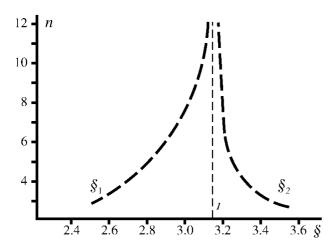


Fig. 5. Values of β_1 and β_2 for rectilinear polygons.

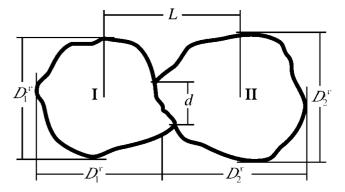


Fig. 6. Grains-contact scheme.

Since the snow grains are not exact spheres, the departure of $k_{\rm m}$ from 1 is related not to deformation of spherical grains or to large external forces (the latter are very rare in nature), but to different types of contacts between polyhedral (faceted) grains: plane—plane, plane—vertex, plane—edge, etc. The looseness parameter k for hexagonal prisms and rhombododecahedrons varies, depending upon packing, from 0.85–0.90 for dense packing to 1.12 for equally possible point, line and area contacts, and up to 1.3 for allowed vertex—vertex or vertex—edge contacts only (Fig. 7). This is the same range of values as observed in snow.

The geometry of the contacting faceted figures allows a value of L in the range from the contact type vertex–vertex to the contact type plane—plane (from k>1 to k<1) corresponding to a particular area (S) and diameter (d) of a contact. Laboratory observation has proved that it was possible to estimate $L_{\rm m}$ based on either $d_{\rm m}$ or $D_{\rm m}^x$ and $D_{\rm m}^y$.

Cordination number

The observation of the coordination number in natural snow is not only difficult because of uncertainties in the accuracy of transforming 2-D images into a three-dimensional (3-D) structure, but is also complicated by high structural variability among the fragment units constructing the snow. Thus, a more reasonable way of estimating the coordination number of snow involves the modeling of

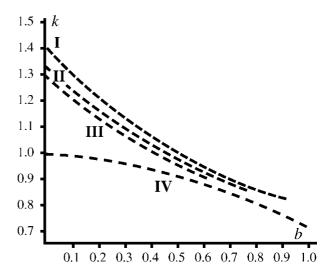


Fig. 7. Relationship between the looseness (k) and the rigidity of structure (b) for spheres (I), rhombododecahedrons (II), rectilinear hexagonal prisms (III) and cubes (IV).

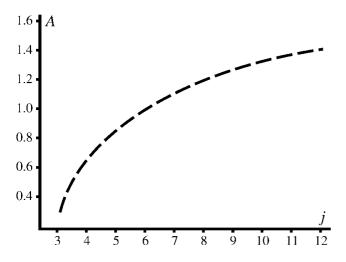


Fig. 8. Relationship between the packing parameter A and the coordination number j.

grain packing based on the snow density, $L_{\rm m}$ and $N_{\rm g}$. This approach was previously used in the form of relationships between the coordination number and either snow density or the void fraction (Arons and Colbeck, 1998). In the model of regular packing of grains, each coordination number corresponds to a certain type of relative grain positioning in the space and type of packing, thus allowing incorporation of the dependence of the coordination number on grain dimensions.

For the close packing of equal spheres (j=12), the distances between the neighboring rows of spheres in a 3-D coordinate system (a, b, c) are equal to: a=L, $b=L\sqrt[3]{3}/2$, $c=L\sqrt[3]{2}/3$. The number of spheres in the unit of volume is: $N_{\rm g}=(abc)^{-1}=L^{-3}\sqrt{2}$. For the non-dense cubic packing (j=6): a=b=c=L, $N_{\rm g}=L^{-3}$. For tetrahedral packing (j=4): $a=L\sqrt{8}/3$, $b=L\sqrt{2}$, c=L2/3, $N_{\rm g}=L^{-3}\left(\sqrt{3}/2\right)^3$. The minimal possible coordination number for a symmetric 3-D construction from grains connected by rigid bonds is j=3. For such packing: $a=L\left(5\sqrt{3}\right)/2$, b=L15/4, $c=L\sqrt{3}/2$, $N_{\rm g}=L^{-3}(8/15)^3$.

The general form of the relationship between $N_{\rm g}$ and L can be expressed as:

$$N_{\rm g} = AL^{-3},\tag{5}$$

where the parameter A depends on the type of packing. Figure 8 presents the relationship between the parameter A and the coordination number j. The fastest increase of A with increasing j corresponds to 3 < j < 5, and in this range the increase in the number of spheres per unit of volume is maximal, with a relatively small increase in the coordination number. If equal spheres are assumed for the snow grains, the mass of a sphere is $m = \rho_i \pi D^3/6$, and the snow density, depending upon the grain packing, can be determined as:

$$\rho_{\rm sn} = m_{\rm g} N_{\rm g} \,, \tag{6}$$

$$\rho_{\rm sn} = \rho_i A \left(\frac{D}{L}\right)^3 \frac{\pi}{6} = \rho_i A k^{-3} \frac{\pi}{6} \,.$$
(7)

Since the parameter A is a function of the coordination number, data on snow density and on looseness parameter k allow unique characterization of the coordination number j. Figure 9 shows the densities formed by spherical ice grains with different values of k and different types of regular packing. For k=1 (contacting spheres) the maximal possible snow density is expected to be $680 \, \mathrm{kg \, m^{-3}}$ (j=12). However, when the bonds are accounted for, the same density

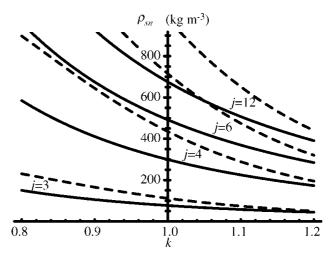


Fig. 9. Density of the modeled packing of spherical ice grains for various looseness factors k and coordination numbers j. Solid lines: not counting parameter b (based on Equation (7) and approximation of Fig. 8); dashed lines: by combination of Equations (3) and (5), with relationship between k and b taken for spheres (Fig. 7).

can be reached with a much lower coordination number (Fig. 9). This result is in much better agreement with the coordination numbers observed in natural snow by the authors (Fig. 10). For the most common case of natural snow (3 < j < 4) the snow density is not more than 310–320 kg m⁻³. The density of ice can only be reached under large deformation of the spheres.

CONCLUSIONS

Snow structure can be rather accurately represented by the following parameters: (1) the mean grain-size and the histogram of the grain sizes; (2) the mean bond size and the histogram of the bond sizes; (3) coordination number and the histogram of the quantity of bonds per grain; (4) number of grains per unit of volume; (5) the dominant crystal form and the histogram of the crystal forms; (6) stereograms of the snow-crystal optical-axes orientation.

The presented model allows a structural parameter of snow that is one of the most complex to determine, the coordination number (j), to be related relatively easily to measured characteristics such as snow density $(\rho_{\rm sn})$, mean grain diameter $(D_{\rm m})$ and the sizes of contacting grains in

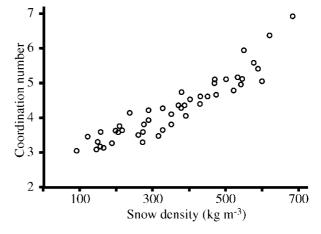


Fig. 10. The experimentally observed coordination number in granular snow with different snow density.

the direction of bonds (D_x) and perpendicular to that (D_y) . The relationship is shown schematically in Figure 9. The logic of the estimation can also be as follows:

- (a) the snow density and the mean grain diameter allow the number of grains per unit volume to be estimated (Equation (6));
- (b) the mean value of the looseness parameter can be calculated as $k_{\rm m}=2/(1+\alpha),~\alpha=D_{\rm m}^x/D_{\rm m}^y$, i.e from the mean grainsizes perpendicular and parallel to bonds;
- (c) the packing parameter A can be found from Equation (7);
- (d) the coordination number is then determined from A as suggested by Figure 8:

$$j \approx \exp[0.705(A^2 + 1.57)]$$
. (8)

The snow-structure studies are mainly directed to the estimation of the quantitative relations between the snow structure and the physical-mechanical properties of snow and their change as a result of metamorphism. Physical-mechanical properties of snow can be characterized by fewer parameters of the snow structure.

The bonds are the weakest components of the ice matrix in snow. That is why there must be a correlation between the mechanical properties of snow and the areas of the contacts between the grains in the unit of surface, i.e. the relative contact area s (Golubev, 1982; Golubev and Frolov, 1998, 2000):

$$s = N_{\rm g}^{\frac{2}{3}} d_{\rm m}^2 j \frac{\pi}{24} \,. \tag{9}$$

That is why the rigidity of snow structure $b=d_{\rm m}/D_{\rm m}$, based on the mean diameter of contact and the mean diameter of grains, is linked to the mechanical properties and also can serve for controlling the values of looseness parameter k, as shown in Figure 7. For contacting hexagonal prisms or rhombododecahedrons:

$$k \approx 0.45[2.91 - b(2.1 - b)].$$
 (10)

ACKNOWLEDGEMENTS

The authors thank R. L. Brown and M. Edens for the numerous corrections and suggestions made in their reviews, which have been incorporated into the paper.

REFERENCES

- Arons, E. M. and S. C. Colbeck. 1998. Effective medium approximation for the conductivity of sensible heat in dry snow. Int. J. Heat Mass Transfer, 41 (17), 2653–2666.
- Golubev, V. N. 1982. Zavisimost' uprugikh svoystv snega ot ego structury [Dependence of elastic properties on snow structure]. *Materialy Glyatsiol. Issled.* [Data on Glaciol. Studies], 44, 65–73. [In Russian with English summary.]
- Golubev, V. N. 1987. Nekotoryye zakonomernosti prostranstvennoi neodnorodnosti svoystv i strieniya snezhnogo pokrova na sklonakh gor [Some regularities of the spatial non-uniformity of snow-cover properties and structure on mountain slopes]. In Trudy II Vsesoyuznogo Soveshchaniya po Lavinam [Proceedings, 2nd All-Union Symposium on Avalanches]. Leningrad, Gidrometeoizdat, 220–228. [In Russian.]
- Golubev, V. N. and A. D. Frolov. 1998. Modelling the change in structure and mechanical properties in dry-snow densification to ice. *Ann. Glaciol.*, 26, 45–50.
- Golubev, V. N. and A. D. Frolov. 2000. Model of structure and mechanical properties of dry granular snow. Ann. Glaciol., 31, 434–438.
- Grenfell, T. C. and S. G. Warren. 1999. Representation of a nonspherical ice particle by a collection of independent spheres for scattering and absorption of radiation. J. Geophys. Res., 104 (D24), 31,697–31,709.
- Lundy, C. C., M. Q. Edens and R. L. Brown. 2002. Measurement of snow density and microstructure using computed tomography. J. Glaciol., 48(161), 312–316.
- Schneebeli, M. 2002. The importance of the microstructure of snow in nature and engineering. In Brebbia, C.A., L.J. Sucharov and P. Pascolo, eds. Design and nature: comparing design in nature with science and engineering. Southampton, etc., WITpress, 87–93. (Design and Nature 3.)
- Takeuchi, Y., Y. Nohguchi, K. Kawashima and K. Izumi. 1998. Measurement of snow-hardness distribution. Ann. Glaciol., 26, 27–30.