# IRRIGATION OF CHICKPEA (CICER ARIETINUM L.) INCREASES YIELD BUT NOT WATER PRODUCTIVITY

CrossMark

# By GURIQBAL SINGH†§, HARI RAM†, NAVNEET AGGARWAL† and NEIL C. TURNER‡

<sup>†</sup>Department of Plant Breeding and Genetics, Punjab Agricultural University, Ludhiana 141004, India and <sup>‡</sup>UWA Institute of Agriculture and Centre for Legumes in Mediterranean Agriculture, M080, The University of Western Australia, 35 Stirling Highway, Crawley, WA 6009, Australia

(Accepted 14 December 2014; First published online 2 February 2015)

#### SUMMARY

The depth to ground water is increasing in several regions of the world due to use of high-yielding, but also high water-requiring crops such as rice (Oryza sativa) and wheat (Triticum aestivum), in order to maintain food security for an ever increasing world population. There is a need not only to increase the water productivity of food crops, but also to find less water-requiring crops. Irrigated chickpea (Cicer arietinum L.), traditionally grown without irrigation, may provide an alternative crop to irrigated wheat in some regions. Two field experiments were conducted to determine the effects of irrigation on chickpea yields, yield components and grain and biomass water productivity (based on irrigation (WPI) and irrigation + rainfall  $(WP_{I+R})$  grown in a loamy sand soil. In the first year, 75 mm of irrigation at the vegetative stage and at the vegetative plus podding stages resulted in a 59% and a 73% increase in grain yield, respectively, compared to no irrigation, but with little change in  $WP_{I+R}$ . Overall yields in the second year were significantly higher due to warmer temperatures and fewer frosts during flowering and podding. Compared to no irrigation, 75 mm of irrigation at flowering or at podding resulted in a 7% and a 27% increase in grain yield, but a decrease in grain and biomass water productivity ( $WP_{I+R}$ ). Irrigation had a significant effect on the number of pods plant<sup>-1</sup> in both the years and on 100-seed weight in the first year. We conclude that application of a single irrigation during podding to chickpea grown in a loamy sand soil will reliably increase yields and may provide a water-saving alternative to wheat in water-scarce environments.

#### INTRODUCTION

Chickpea (*C. arietinum* L.) is an important grain legume (pulse) crop, which in 2010 was grown globally on 12 million hectares with a total production of 11 million tonnes (FAOSTAT, 2012). India, Pakistan, Turkey, Australia, Myanmar, Ethiopia, Iran and Mexico are the major chickpea-producing countries. South Asia is not only an important producer (8 million tonnes in 2009), but also an important importer (0.7 million tonnes in 2009) of chickpea. It has considerable importance as food, feed and fodder. As a human food, chickpea is used as a green vegetable, as whole grain, split and dehulled to produce a stew (dahl or dal), hummus, and ground to produce flour with many items prepared from the flour.

§Corresponding author. Email: singhguriqbal@pau.edu

Chickpea is primarily a rainfed crop grown on in-season rainfall in Mediterranean climatic regions such as southern Australia, west Asia and southern Europe, and on conserved soil moisture in south Asia and north-eastern Australia. Chickpea suffers from drought and high temperatures during reproductive development resulting in the production of fewer pods and seeds and reduced yields (Behboudian et al., 2001; Fang et al., 2010; Leport et al., 1998, 1999, 2006; Turner, 2003). In the north-western plain zone of India, chickpea was displaced to marginal soils and rainfall zones as the production of irrigated rice and wheat increased to meet the requirements of the Green Revolution. However, yields of rice and wheat are stagnating in many parts of the world (Brisson et al., 2010) including in north-west India and China, as a consequence of climate change, greater use of mildly-saline and deeper groundwater and lack of sufficient fertilizer input (Brisson et al., 2010; Tilman et al., 2011). Moreover, there is over-exploitation of groundwater in many parts of the world (Jägerskog and Jønch Clausen, 2012.), with the result groundwater resources are becoming scarcer (Deng et al., 2006; Hira, 2009) and improved water productivity of water resources is required to meet the food requirements and the changing eating habits of the increasing world population.

To overcome the yield reductions from terminal drought, chickpea is grown with supplemental irrigation in some part of the world, particularly in west Asia and northern India (Anonymous, 2003), where it increases chickpea productivity (Erman et al., 2011; Khamssi et al., 2010; Leport et al., 1998, 1999; Yadav et al., 2006). The application of one irrigation (Munirathnam and Sangita, 2009), two irrigations (Abraham et al., 2010; PAU, 2011) or three irrigations (Mansur et al., 2010) has been observed to increase chickpea grain yields substantially. However, the actual number of irrigations required depends upon many factors including the rainfall received, soil texture, weather conditions, and crop duration. Studies with chickpea in Mediterranean-climatic regions have shown that supplemental irrigation can significantly increase yields and water productivity (Oweis et al., 2004; Zhang et al., 2000). In a study in northern Syria, yields increased linearly with the amount of water applied, but water productivity did not always increase, depending on time of planting. Eighty millimetres of supplemental irrigation increased the water productivity of chickpea on an average over 4 years by 11% from 4.2 to 4.7 kg ha<sup>-1</sup> mm<sup>-1</sup> with a late November sowing and from 4.7 to 5.2 kg ha<sup>-1</sup> mm<sup>-1</sup> with a late February sowing, but did not increase the water productivity when sown in mid-January (Oweis et al., 2004). Whether supplemental irrigation will increase water productivity where chickpea is grown on conserved soil moisture is unknown.

In the present study the effect of irrigation application to chickpea at the vegetative stage, flowering, podding or at a combination of different stages on its growth, yield and water productivity were conducted over two growing seasons in northern India. The hypotheses tested were (i) that supplemental irrigation would increase the yield and water productivity of the chickpea crop, and (ii) that supplemental irrigation during reproductive development would increase yields and water productivity to a greater extent than supplemental irrigation during vegetative growth.

Parameter	Value	Method used
pH (1:2 Soil: water suspension)	8.2	Beckman's glass electrode pH meter (Jackson, 1967)
Sand	81%	International pipette method (Piper, 1966)
Silt	6%	
Clay	13%	
Texture	Loamy sand	
Organic carbon	0.28%	Walkley and Black's rapid titration method (Jackson, 1967)
Available P	$29 \text{ kg ha}^{-1}$	Extractable method (Olsen et al., 1954)
Available K	$170  {\rm kg}  {\rm ha}^{-1}$	1N ammonium acetate extractable method (Jackson, 1967)

Table 1. Mean soil properties in the surface 0.15 m at the experimental site.

#### MATERIALS AND METHODS

#### Site characterization

Field experiments were conducted during the winter season of 2007–08 and 2008–09 at the experimental farm of the Punjab Agricultural University, Ludhiana (30° 56' N, 72° 52' E, altitude 247 m), India. The soil at the experimental site was loamy sand, low in available nitrogen, but with a medium level of available phosphorus and potash. It had a water-holding capacity of 350 mm over the upper 1.8 m. Major properties of the experimental soil are presented in Table 1. Meteorological data were recorded at the Meteorological Observatory of the Punjab Agricultural University, Ludhiana, which is situated about 4 km from the experimental site.

## Treatments and experimental design

In 2007–08, three treatments (i) no irrigation, (ii) irrigation at the late vegetative/early flowering stage (72 days after sowing, DAS), and (iii) irrigation at both the late vegetative/early flowering (72 DAS) and podding (118 DAS) stages, were imposed in a randomized block design with three replications. In 2008–09, the three treatments were (i) no irrigation, (ii) irrigation at flowering (108 DAS), and (iii) irrigation at podding (123 DAS), in a randomized complete block design with three replications. Each plot was 10 m  $\times$  3.3 m and the plots were separated with 0.70 m wide buffers to avoid movement of irrigation water from one plot to another. At each irrigation event 75 mm of water was applied as flood irrigation. In common with farmer practice, all treatments received a pre-sowing irrigation of 100 mm in both years of study.

## Crop husbandry and observations recorded

After harvesting the preceding rice crop in October, the pre-sowing irrigation was applied and when the soil moisture level was suitable the seedbed was prepared by disk plough, followed by one cultivation and then levelled. Chickpea (*C. arietinum* L. cultivar PBG 1) was sown on 18 November 2007 and 13 November 2008 in rows 30 cm apart using a seed rate of 45 kg ha<sup>-1</sup>. Before sowing, 15.5 kg N and 40 kg  $P_2O_5$  ha<sup>-1</sup> was applied as diammonium phosphate (18% N and 46%  $P_2O_5$ ). Weeds were controlled by hand weeding at 30 and 60 days after sowing (DAS). Two sprays of Thiodan 35

EC (endosulphan) @ 2.5 L ha<sup>-1</sup> were applied at 120 and 134 DAS to control pod borer (*Helicoverpa armigera* Hub.). The crop was harvested on 20 April 2008 (154 DAS) and 25 April 2009 (163 DAS). At maturity, data on plant height, number of primary branches, number of secondary branches and number of pods were recorded on five randomly selected plants. Seeds of 10 randomly-chosen pods were used to record number of seeds pod<sup>-1</sup>. Biological yield (aboveground total dry matter of the crop at the time of harvest) and grain yield were recorded on a whole plot basis and converted into kg ha<sup>-1</sup>. Harvest index – the ratio of grain yield to aboveground dry matter – was calculated by multiplying grain yield by 100 and dividing by the biological yield. Data on 100-seed weight were also recorded by weighing 100 randomly-selected seeds after threshing.

# Water productivity

Water productivity (based on irrigation  $(WP_I)$  and irrigation + rainfall  $(WP_{I+R})$ ) for grain yield and biomass was computed as:

$$\begin{split} & \operatorname{Grain} WP_{I} \, (\mathrm{kg} \, \mathrm{m}^{-3}) = \operatorname{Grain} \operatorname{yield} \, (\mathrm{kg} \, \mathrm{ha}^{-1}) / \operatorname{Total} \operatorname{irrigation} \operatorname{amount} (\mathrm{m}^{3}) \\ & \operatorname{Biomass} WP_{I} \, (\mathrm{kg} \, \mathrm{m}^{-3}) = \operatorname{Biomass} \, (\mathrm{kg} \, \mathrm{ha}^{-1}) / \operatorname{Total} \operatorname{irrigation} \operatorname{amount} (\mathrm{m}^{3}) \\ & \operatorname{Grain} WP_{I+R} \, (\mathrm{kg} \, \mathrm{m}^{-3}) = \operatorname{Grain} \, \operatorname{yield} \, (\mathrm{kg} \, \mathrm{ha}^{-1}) / \operatorname{Irrigation} \, \operatorname{water} \, \operatorname{applied} \\ & + \operatorname{Rainfall} \, (\mathrm{m}^{3}) \end{split}$$

 $Biomass\,WP_{I+R}(kg\,m^{-3}) = Biomass\,(kg\,ha^{-1})/Irrigation\,water\,applied + Rainfall\,(m^3)$ 

# Statistical analysis

All data were subjected to analysis of variance as one-way ANOVA (Cochran and Cox (1959) using CPCS-1 software (Cheema and Singh, 1991). Wherever the 'F ratio was significant, the least significant difference (LSD) values were calculated at 5% level of significance for comparing the treatment means.

#### RESULTS

## Weather

Figure 1 shows the mean weekly rainfall and maximum and minimum temperatures over the cropping season for the two years of the study. During 2007–08 and 2008–09, 88.7 mm and 81.2 mm rainfall was received during the crop season. The temperatures, especially the minimum temperatures, were lower in 2007–08 than in 2008–09. Furthermore, in 2007–08 there were 19 nights (on 31 December and 18 throughout January) when frost occurred (the temperature decreased below 0 °C), and only two nights in 2008–09 when the temperatures were this low.

# Crop growth, yield attributes and yield

The yield of the unirrigated chickpeas in 2008–09 was more than double the yield in 2007–08. This was presumably the result of the colder temperatures and

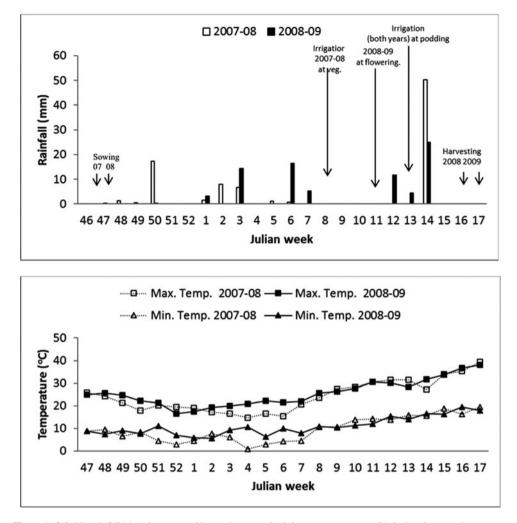


Figure 1. Weekly rainfall (a) and mean weekly maximum and minimum temperatures (b) during the cropping seasons of 2007–08 and 2008–09.

greater frequency of frosts in 2007–08 than in 2008–09. In 2007–08, irrigation at the vegetative stage significantly (p = 0.01) increased the aboveground biomass and grain yield by 59% and 36%, respectively, as compared to no irrigation (Figure 2). The additional irrigation at podding increased the aboveground biomass (p = 0.01) by a further 26%, but failed to increase the grain yield further. In 2008–09, irrigation at podding increased the aboveground biomass (p = 0.05) and grain yield (p = 0.05) as compared to the unirrigated control by about 30%, but irrigation at flowering did not significantly increase the biomass and only increased yields by 7%. So a single irrigation of 75 mm had a much greater effect on aboveground biomass and yield in 2007–08 than 2008–09. The single irrigation at the vegetative stage increased

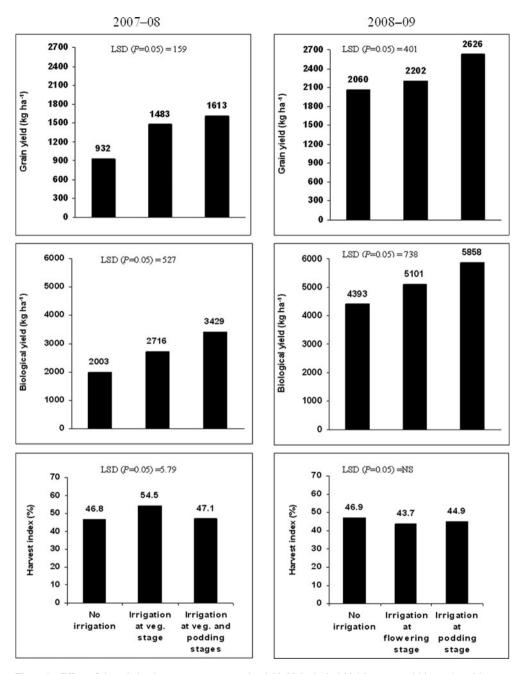


Figure 2. Effect of three irrigation treatments on grain yield, biological yield (aboveground biomass) and harvest index of chickpeas in the growing seasons of 2007–08 and 2008–09. The mean values for each treatment (n = 3) are given along with the least significant difference (p = 0.05) where statistically significant.

(p = 0.05) the harvest index from 47 to 54% in 2007–08, but the harvest indices did not differ in 2008–09.

The greater biomass in 2008–09 arose from a greater number of secondary, but not primary branches and was expressed as greater height than in 2007–08 (Figure 3). However, the application of irrigation did not influence plant height, primary branches plant<sup>-1</sup> or secondary branches plant<sup>-1</sup> in either year of study (Figure 3). The greater grain yield in 2008–09 was associated with a higher number of pods plant<sup>-1</sup>, but not a higher number of seeds pod<sup>-1</sup> or a difference in seed size (100-seed weight) compared with 2007–08 (Figure 4). The number of seeds pod<sup>-1</sup> was unaffected by irrigation, number of pods plant<sup>-1</sup> was increased by the double irrigation in 2007–08 (p = 0.05) and by irrigation at flowering or podding in 2008–09 (p = 0.05) (Figure 4). The 100-seed weight increased significantly (p = 0.01) only in 2007–08 with irrigation in the vegetative/early flowering phase and was further increased by the additional irrigation at the podding stage (Figure 4).

## Water productivity

The higher grain yield in 2008–09 compared with 2007–08 resulted in quite higher grain and biomass water productivity (WP<sub>I</sub> as well as WP<sub>I+R</sub>) than in 2007–08 (Table 2). Irrigation in 2007–08 had little effect on grain and biomass water productivity (WP<sub>I</sub> as well as WP<sub>I+R</sub>) and actually reduced it in 2008–09. In 2007–08, the application of a total of 150 mm in the vegetative and podding stages reduced the grain and biomass water productivity (WP<sub>I</sub> as well as WP<sub>I+R</sub>) as compared with 75 mm irrigation water applied at vegetative stage only. In 2008–09, a single irrigation at podding provided the most efficient use of water and greatest boost to yield, resulting in higher grain and biomass water productivity (WP<sub>I</sub> as well as WP<sub>I+R</sub>).

#### DISCUSSION

#### Plant growth, yield attributes and grain yield

Adequate soil moisture is a requirement for obtaining an optimum plant stand, good growth and consequent high productivity of chickpea (Singh *et al.*, 2011). Optimum moisture at podding is known to increase the transfer of assimilates to reproductive organs, thereby reducing flower and pod abortion and increasing yield (Leport *et al.*, 1999, 2006). In the present study, on a coarse-textured soil, one or two irrigations at different stages improved chickpea grain yield substantially (Figure 2) in both the years of study primarily due to an increase in the number of pods plant<sup>-1</sup> (Figure 3), as shown previously (Ahlawat *et al.*, 2005; Shamsi *et al.*, 2010). This is in line with Turner *et al.* (2006) who reported that water shortage, as the plant enters its reproductive phase, induces the end of reproductive development and ultimately yield is reduced. Irrigation during pod development delays the cessation of flowering and pod development leading to an increase in the number of pods per plant and yield (Leport *et al.*, 1998, 1999, 2006).

The study has also highlighted the large differences in yield from year to year at the same site with and without irrigation. We suggest that this was largely the result

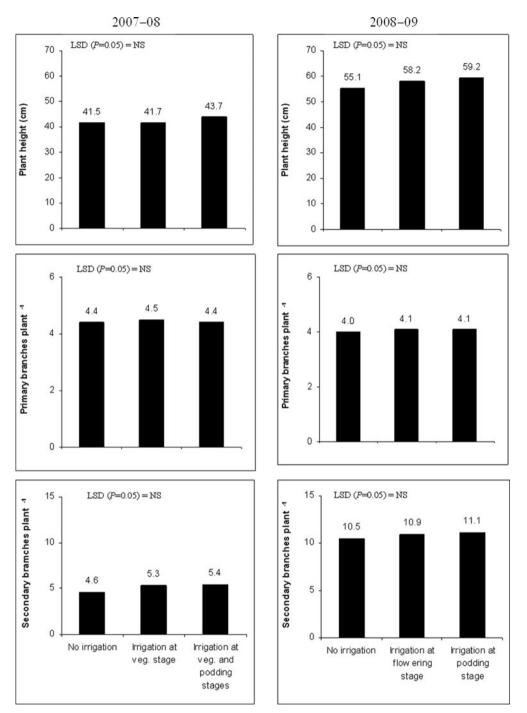


Figure 3. Effect of three irrigation treatments on plant height, the number of primary branches and secondary branches in chickpea in the growing seasons of 2007–08 and 2008–09. The mean values for each treatment (n = 3) are given along with the least significant difference (p = 0.05) where statistically significant.

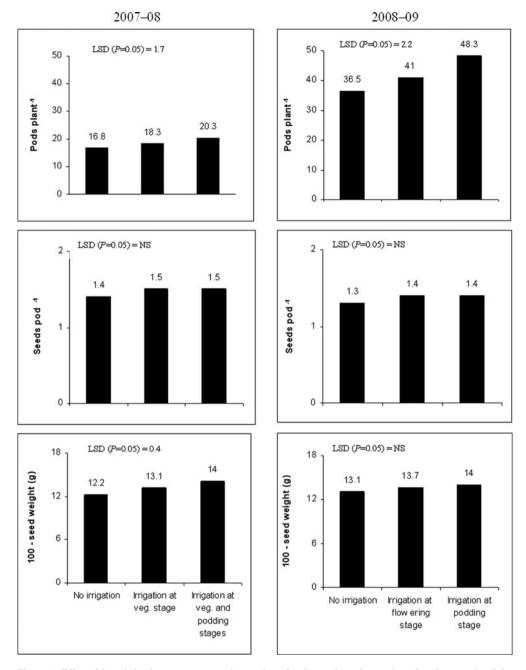


Figure 4. Effect of three irrigation treatments on the number of pods per plant, the number of seeds per pod and the 100-seed weight of chickpeas in the growing seasons of 2007–08 and 2008–09. The mean values for each treatment (n = 3) are given along with the least significant difference (p = 0.05) where statistically significant.

omass WP <sub>I</sub> G	rain WP <sub>I+R</sub>	D: LUD
$(\mathrm{kg} \mathrm{m}^{-3})$	$(\mathrm{kg} \mathrm{m}^{-3})$	Biomass WP <sub>I+R</sub> (kg m <sup>-3</sup> )
_	1.05	2.26
3.62	0.91	1.66
2.29	0.68	1.44
_	2.54	5.41
6.80	1.41	3.27
7.81	1.68	3.75
	- 3.62 2.29 - 6.80	$\begin{array}{cccc} - & 1.05 \\ 3.62 & 0.91 \\ 2.29 & 0.68 \\ - & 2.54 \\ 6.80 & 1.41 \end{array}$

Table 2. Effect of irrigation scheduling on grain and biomass water productivity (WP\_I and WP\_{I+R}) in chickpea.

of the reduction in the number of frosts and warmer temperatures in 2008–09 than 2007–08. Cool temperatures below 12 °C are known to increase flower abortion and decrease yields (Crosier *et al.*, 2003). The single irrigation in 2007–08 was applied when the cool temperatures and frosts were likely affecting flower and pod abortion (Crosier *et al.*, 2003) and suggest that the irrigation may have alleviated the effects of the cool temperatures and frosts by the release of latent heat (Mavi, 1996).

### Water productivity

In the favourable growing season of 2008–09, grain and biomass water productivity (WP<sub>I</sub> as well as WP<sub>I+R</sub>) was higher in all treatments than in 2007–08, indicating that the cool temperatures in the vegetative phase in 2007–08 had a much greater effect on yields and that irrigation could not completely alleviate the poor growing conditions. Chickpea genotypes may vary in water use (Zaman-Allah *et al.*, 2011a, 2011b) and, therefore, screening the genotypes for potential utilization under limited moisture conditions may help in improving chickpea yields (Yadav *et al.*, 2006). However, this study has highlighted that other factors, such as cool temperatures, can markedly affect the water productivity and that these and other factors (Gan *et al.*, 2010; Pramanik *et al.*, 2009) may override any cultivar differences.

There are challenges of considering water productivity as a sole indicator, as no-irrigation treatments (with low yield) exhibited higher WP while high yielding treatments showed lower WP. Thus WP should be interpreted carefully, considering other yield parameters. Further, linear yield increase does not necessarily mean higher WP.

# Crop diversification with chickpea and optimum irrigation scheduling -a necessity for sustainable agriculture

In northern Indian states such as Punjab, Haryana and Uttar Pradesh, and in parts of northern China, the ground water level is decreasing at an alarming rate (Deng *et al.*, 2006; Hira, 2009). To sustain agriculture in these regions, irrigation water needs to be used judiciously. Chickpea requires little irrigation compared to other crops grown during the same season such as wheat and winter maize (Zea mays). For example, chickpea requires only one irrigation, whereas wheat and winter maize require four and six irrigations, respectively (PAU, 2011), though the number of irrigations may vary with rainfall. In the present study, one irrigation applied at podding increased grain yield by 27% in 2008–09 and the additional irrigation at podding increased grain yield by 9% in 2007-08. Thus, one irrigation during podding can increase chickpea grain yields substantially, with consequently higher net returns. Surprisingly in 2007–08, a single irrigation in the late vegetative phase increased yields by 59%, but this appears to be a result of the cool temperatures during early flowering increasing flower abortion and irrigation helping to counteract this increase in abortion. Thus the timing of the single irrigation may depend on the weather conditions at the site and in the particular season. Diversifying the cropping system with chickpea -a lesser water requiring crop - and timely irrigation during podding (or the early flowering if temperatures are low and frosts frequent) can help save underground water for the long-term sustainability of agriculture.

#### REFERENCES

- Abraham, T., Sharma, U. C., Thenua, O. V. S. and Shivakumar, B. G. (2010). Effect of levels of irrigation and fertility on yield and economics of chickpea (*Cicer arietinum*) and Indian mustard (*Brassica juncea*) under sole and intercropping systems. *Indian Journal of Agricultural Sciences* 80:372–376.
- Ahlawat, I. P. S., Gangaiah, B. and Singh, O. (2005). Irrigation requirement in gram (*Cicer arietinum*) + Indian mustard (*Brassica juncea*) intercropping system. *Indian Journal of Agricultural Research* 75:23–26.
- Anonymous (2003). Agricultural Statistics at a Glance 2003. New Delhi, India: Department of Agriculture and Cooperation, Ministry of Agriculture, Government of India. pp. 62.
- Behboudian, M. H., Ma, Q., Turner, N. C. and Palta, J. A. (2001). Reactions of chickpea to water stress: Yield and seed composition. *Journal of the Science of Food and Agriculture* 81:1288–1291.
- Brisson, N., Gate, P., Gouache, D., Charmet, G., Oury, F. X. and Huard, F. (2010). Why are wheat yields stagnating in Europe? A comprehensive data analysis for France. *Field Crops Research* 119:201–212.
- Cheema, H. S. and Singh, B. (1991). Software Statistical Package CPCS-1. Ludhiana, India: Department of Statistics, Punjab Agricultural University.
- Cochran, G. M. and Cox, W. G. (1959). Experimental Designs, New Delhi, India: Asia Publication House.
- Crosier, J. S., Clarke, H. J., Siddique, K. H. M. and Khan, T. N. (2003). Low-temperature stress: Implications for chickpea. *Critical Reviews in Plant Sciences* 22:185–219.
- Deng, X. P., Shan, L., Zhang, H. and Turner, N. C. (2006). Improving agricultural water use efficiency in arid and semiarid areas of China. Agricultural Water Management 80:23–40.
- Erman, M., Demir, S., Ocak, E., Tüfenkci, S., Oğuz, F. and Akkőpru, A. (2011). Effects of Rhizobium, arbuscular mycorrhiza and whey applications on some properties in chickpea (*Cicer arietinum* L.) under irrigated and rainfed conditions 1. Yield, yield components, nodulation and AMF colonization. *Field Crops Research* 122:14–24.
- Fang, X., Turner, N. C., Yan, G., Li, F. and Siddique, K. H. M. (2010). Flower and pod production, pollen viability, and pistil function are reduced and flower and pod abortion increased in chickpea (*Cicer arietinum* L.) under terminal drought. *Journal of Experimental Botany* 61:335–345.
- FAOSTAT (2012). Available at: http://faostat.fao.org. (verified on 29 July 2012).
- Gan, Y. T., Warkentin, T. D., Bing, D. J., Stevenson, F. C. and McDonald, C. L. (2010). Chickpea water use efficiency in relation to cropping system, cultivar, soil nitrogen and rhizobial inoculation in semiarid environments. *Agricultural Water Management* 97:1375–1381.
- Hira, G. S. (2009). Water management in northern states and the food security of India. *Journal of Crop Improvement* 23:136–157.
- Jackson, M. L. (1967). Soil Chemical Analysis, New Delhi, India: Prentice Hall of India, Private Limited.
- Jägerskog, A. and Jønch Clausen, T. (Eds) (2012). Feeding a Thirsty World Challenges and Opportunities for a Water and Food Secure Future. Report Nr. 31. Stockholm: SIWI.
- Khamssi, N. N., Golezani, K. G., Salmasi, S. Z. and Najaphy, A. (2010). Effects of water deficit stress on field performance of chickpea cultivars. *African Journal of Agricultural Research* 5:1973–1977.
- Leport, L., Turner, N. C., French, R. J., Barr, M. D., Duda, R., Davies, S. L., Tennant, D. and Siddique, K. H. M. (1999). Physiological responses of chickpea genotypes to terminal drought in a Mediterranean-type environment. *European Journal of Agronomy* 11:279–291.
- Leport, L., Turner, N. C., Davies, S. L. and Siddique, K. H. M. (2006). Variation in pod production and abortion among chickpea cultivars under terminal drought. *European Journal of Agronomy* 24:236–246.
- Leport, L., Turner, N. C., French, R. J., Tennant, D., Thomson, B. D. and Siddique, K. H. M. (1998). Water relations, gas exchange and growth of cool-season grain legumes in a Mediterranean-type environment. *European Journal of* Agronomy 9:295–303.
- Mansur, C. P., Palled, Y. B., Halikatti, S. I., Chetti, M. B. and Salimath, P. M. (2010). Effect of dates of sowing and irrigation levels on biometric growth parameters of kabuli chickpea. *Karnataka Journal of Agricultural Sciences* 23:566–569.
- Mavi, H. S. (1996). Introduction to Agrometeorology, New Delhi, India: Oxford & IBH Publishing Co. Pvt. Ltd.
- Munirathnam, P. and Sangita, M. S. (2009). Influence of sowing dates and irrigations on growth and yield of chickpea. Legune Research 32:209–211.

- Olsen, S. R., Cole, C. V., Waternabe, F. S. and Dean, L. A. (1954). Estimation of available phosphorous in soils by extraction with sodium bicarbonate. USDA Circular 939, 19.
- Oweis, T., Hachum, A. and Pala, M. (2004). Water use efficiency of wintersown chickpea under supplemental irrigation in a Mediterranean environment. *Agricultural Water Management* 66:163–179.
- PAU (2011). Package of Practices for Crops of Punjab, Rabi 2011-12. Ludhiana, India: Punjab Agricultural University.

Piper, C. S. (1966). Soil and Plant Analysis. Bombay, India: Hans Publisher.

- Pramanik, S. C., Singh, N. B. and Singh, K. K. (2009). Yield, economics and water use efficiency of chickpea (*Cicer arietinum*) under various irrigation regimes on raised bed planting system. *Indian Journal of Agronomy* 54:315–318.
- Shamsi, K., Kobraee, S. and Haghparast, R. (2010). Drought stress mitigation using supplemental irrigation in rainfed chickpea (*Cicer arietinum L.*) varieties in Kermanshah, Iran. *African Journal of Biotechnology* 27:4197–4203.
- Singh, G., Sekhon, H. S. and Sharma, P. (2011). Effect of irrigation and biofertilizer on water use, nodulation, growth and yield of chickpea (*Cicer arietinum L.*). Archives of Agronomy and Soil Science 57:715–726.
- Tilman, D., Balzer, C., Hill, J. and Befort, B. L. (2011). Global food demand and the sustainable intensification of agriculture. PNAS 108: 20260–20264.
- Turner, N. C. (2003). Adaptation to drought: Lessons from studies with chickpea. Indian Journal of Plant Physiology, Special Issue, 11–17.
- Turner, N. C., Abbo,, S., Berger, J. D., Chaturvedi, S. K., French, R. J., Ludwig, C., Mannur, D. M., Singh, S. J. and Yadava, H. S. (2006). Osmotic adjustment in chickpea (*Cicer arietinum* L.) results in no yield benefit under terminal drought. *Journal of Experimental Botany* 58:187–194.
- Yadav, S. S., Kumar, J., Yadav, S. K., Singh, S., Yadav, V. S., Turner, N. C. and Redden, R. (2006). Evaluation of Helicoverpa and drought resistance in desi and kabuli chickpea. *Plant Genetic Resources* 4:198–203.
- Zaman-Allah, M., Jenkinson, D. M. and Vadez, V. (2011a). Chickpea genotypes contrasting for seed yield under terminal drought stress in the field differ for traits related to the control of water use. *Functional Plant Biology* 38:270–281.
- Zaman-Allah, M., Jenkinson, D. M. and Vadez, V. (2011b). A conservative pattern of water use, rather than deep or profuse rooting, is critical for the terminal drought tolerance of chickpea. *Journal of Experimental Botany* 62:4239–4252.
- Zhang, H., Pala, M., Oweis, T. and Harris, H. (2000). Water use and water-use efficiency of chickpea and lentil in a Mediterranean environment. Australian Journal of Agricultural Research 51:295–304.

13